

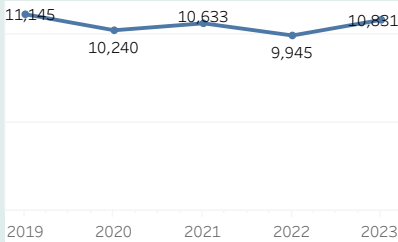
YEAR
2023

Federally Qualified Health Centers Performance, Minnesota (2019-2023)

Health Care Center
UNIVERSITY OF MINNESO..

10,831

Total Patients - 2023



\$2,100.97

Avg. Cost per Patient - 2023



\$22,755,558

Total Cost - 2023

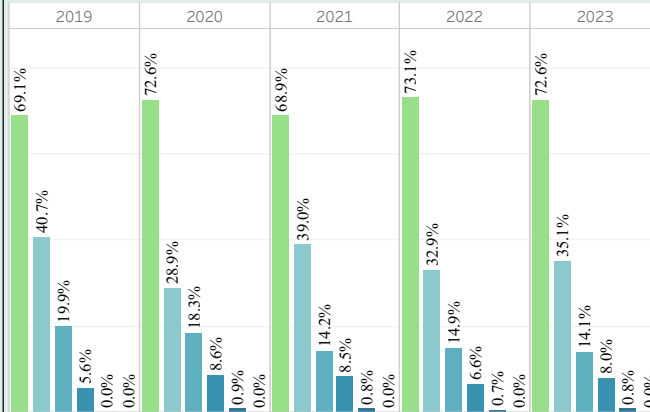


\$ 2,525,576

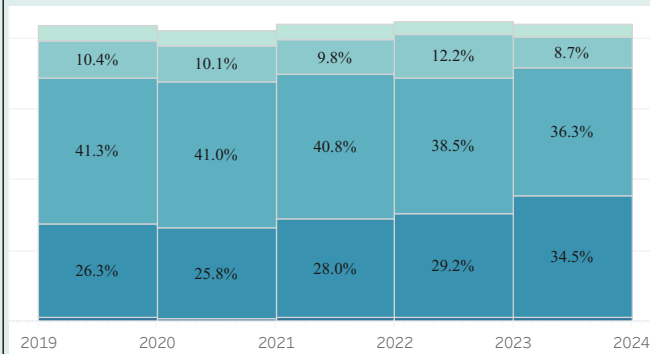
Grant Spent by clinic - 2023




Services (% of patients)



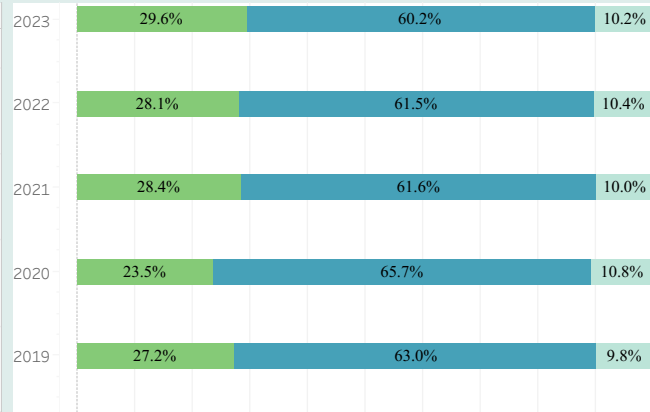
Race & Ethnicity (% of known patients)



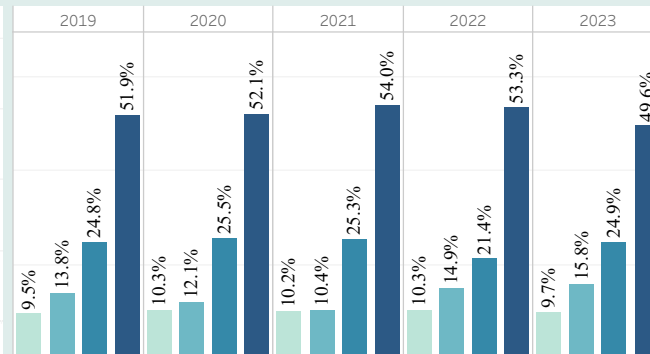
Income Status (% of patients with known income)



Age (% of total patients)



Insurance Status (% of total patients)



Age category

- Children < 18
- Adults (18 - 64)
- Older 65 above

Services

- % Medical
- % Dental
- % Mental health
- % Enabling
- % Substance abuse
- % Vision service

Insurance

- % Medicare
- % Other party
- % Uninsured
- % Medicaid

Race/Ethnicity

- % American Indian/Alaska Native
- % Asian
- % Black/African American
- % Hispanic/Latino
- % More than one race
- % Native Hawaiian/Other Pacific Islander