



blinkit

blinkit

SALES  
1.20M

SELECT YEAR

All

SELECT ITEM

All

OUTLET SIZE

All

3.92

1.20M

TOTAL SALES

1.20M

TOTAL ITEMS

8523

AVG RATINGS

3.92

SALES BY STORE SIZE

Medium

507.90K

Small

444.79K

High

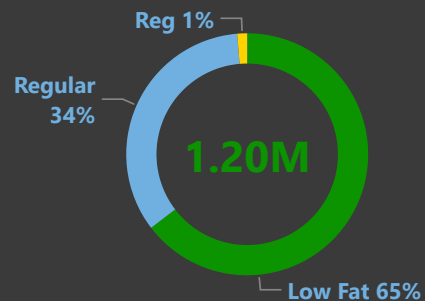
248.99K

TotalSales

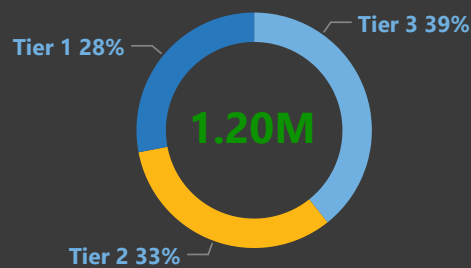
TotalItems

AvgRatings

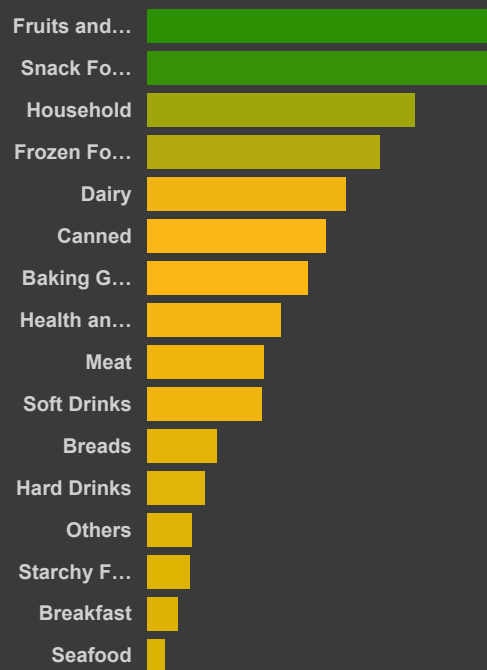
FATS METRCIS



LOCATION METRCIS

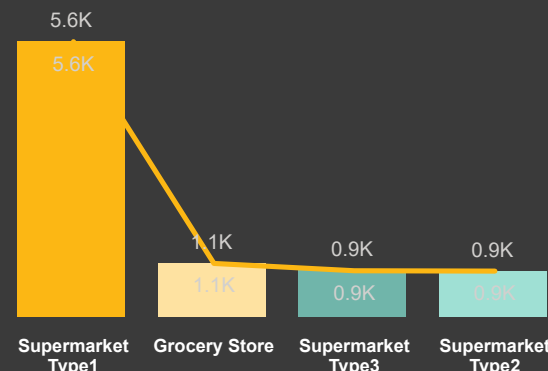


ITEM TYPES METRICS



Outlet Type	TotalSales	TotalItems	AvgRatings
Grocery Store	1,51,939.15	1083	3.93
Supermarket Type1	7,87,549.89	5577	3.92
Supermarket Type2	1,31,477.78	928	3.93
Supermarket Type3	1,30,714.67	935	3.91

COUNT OF OUTLET TYPES



WEIGHT BY ITEM

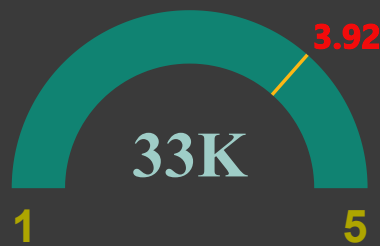


Item Type

Sales\_All-Except

Baking Goods	81,894.74
Breads	35,379.12
Breakfast	15,596.70
Canned	90,706.73
Dairy	1,01,276.46
Frozen Foods	1,18,558.88
Fruits and Vegetables	1,78,124.08
Hard Drinks	29,334.68
Health and Hygiene	68,025.84
Household	1,35,976.53
Meat	59,449.86
Others	22,451.89
Seafood	9,077.87
Snack Foods	1,75,433.92
Soft Drinks	58,514.17
Starchy Foods	21,880.03

RATING METER



RATINGS BY ITEM

