

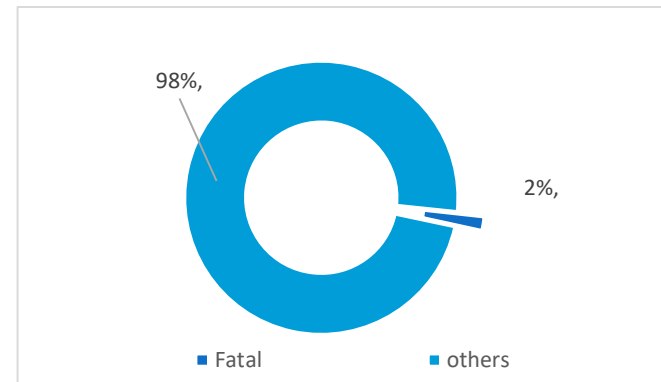
Sum of Number_of_Casualties

417883

Row Labels	Sum of Number_of_Casualties
Fatal	7135
Serious	59312
Slight	351436
Grand Total	417883

7135
59312
351436


Fatal	7135	1.7%
others	410748	98.3%



Row Labels	Sum of Number_of_Casualties
Agricultural vel	1032
Cars	333485
Bus	12798
Van	33472
Bikes	33672
Others	3424
Grand Total	417883

1032
333485
12798
33472
33672
3424
417883

Row Labels	Sum of Number_of_Casualties
Agricultural vehicle	1032
Cars	333485
Bus	12798
Van	33472
Bikes	33672
Others	3424
	417883



Year	2022
------	------

Row Labels	Sum of Number_of_Casualties
------------	-----------------------------

Month	2021	2022
-------	------	------

Jan	13163
Feb	14804
Mar	16575
Apr	15767
May	16775
Jun	17230
Jul	17201
Aug	16796
Sep	17500
Oct	18287
Nov	18439
Dec	13200
Grand Total	195737

Jan	18173	13163
Feb	14648	14804
Mar	17815	16575
Apr	17335	15767
May	18852	16775
Jun	18728	17230
Jul	19682	17201
Aug	18797	16796
Sep	18456	17500
Oct	20109	18287
Nov	20975	18439
Dec	18576	13200

2

2

1

1

Sum of Numbe Column Labels							Row Labels
Row Labels	Dual carriageway	One way street	Roundabout	Single carriageway	Slip road	Grand Total	
Dry	44470	5369	18770	206315	3127	278051	Dry
(blank)	24	16	45	304	3	392	Others
ICE	3400	234	860	17980	227	22701	ICE
WET	19474	1770	7153	85099	1322	114818	WET
Grand Total	67368	7389	26828	309698	4679	415962	

Row Labels	Sum of Number_of_Casualties
Rural	162019

Rural / Urban - Casualties


300000

250000



Urban	255864
Grand Total	417883

Row Labels	Sum of Number_of_Casualties
Single carriage\	309698
Dual carriagew	67368
Roundabout	26828
One way street	7389
Slip road	4679
(blank)	1921
Grand Total	417883



Urban_or_Rur...

Rural

Urban

Accident Date

All Periods
YEARS

2021

2022

2023

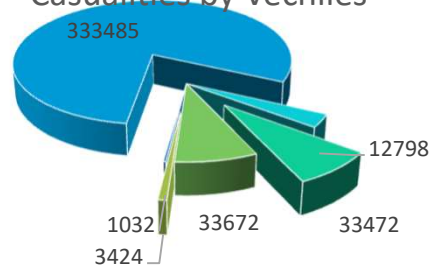
Serious	59312	14.2%
others	358571	85.8%



Slight	351436	84.1%
others	66447	15.9%

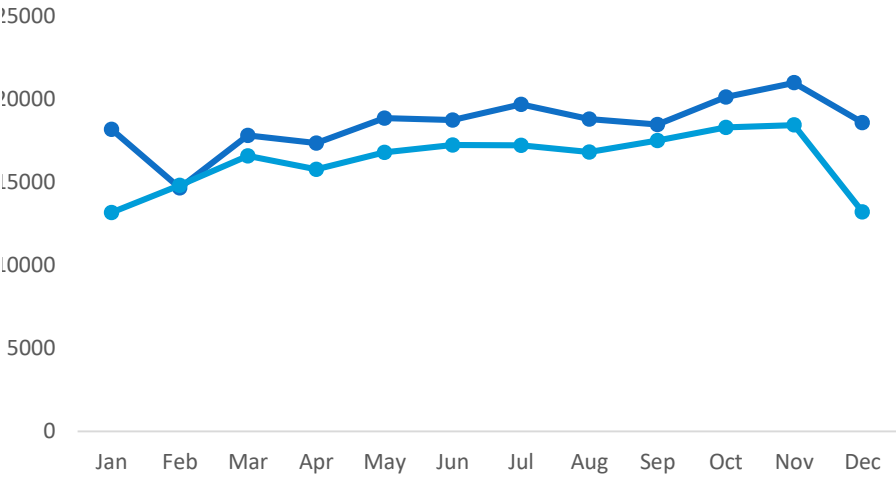


Casualties by Vechiles



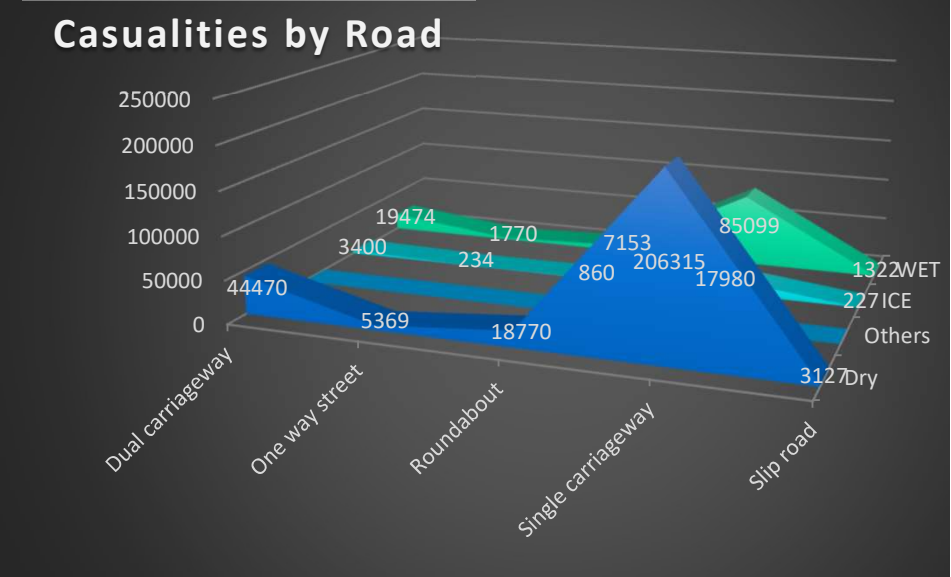
al vehicle ■ Cars ■ Bus ■ Van ■ Bikes ■ Others

Monthly Casualties



Dual carriageway	One way street	Roundabout	Single carriageway	Slip road
44470	5369	18770	206315	3127
24	16	45	304	3
3400	234	860	17980	227
19474	1770	7153	85099	1322

Casualties by Road



1

