

Sales analysis

Profit
5M

Pop
181bn

country

Canada

France

Germany

India

Kenya

Mexico

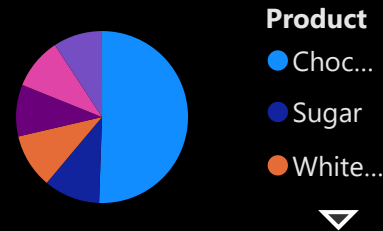
United
States

Revenue
9M

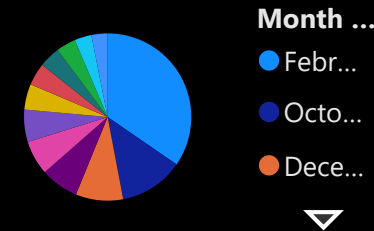
Units
3.19M

Cost
4M

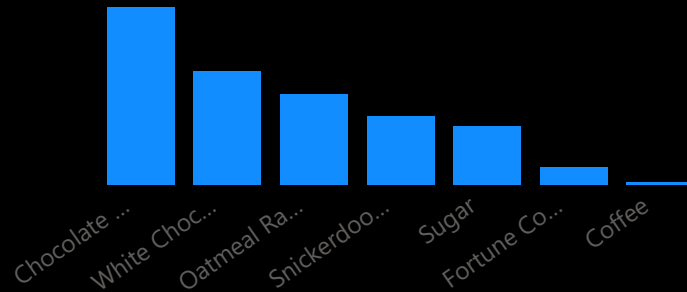
Units Sold Per Product



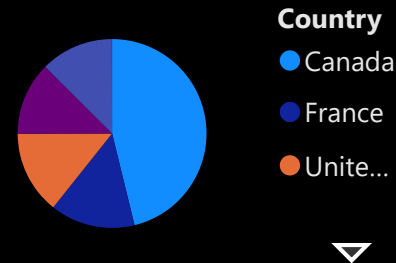
Units Sold Per Month



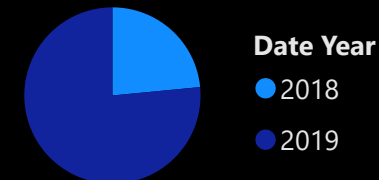
Revenue by Product



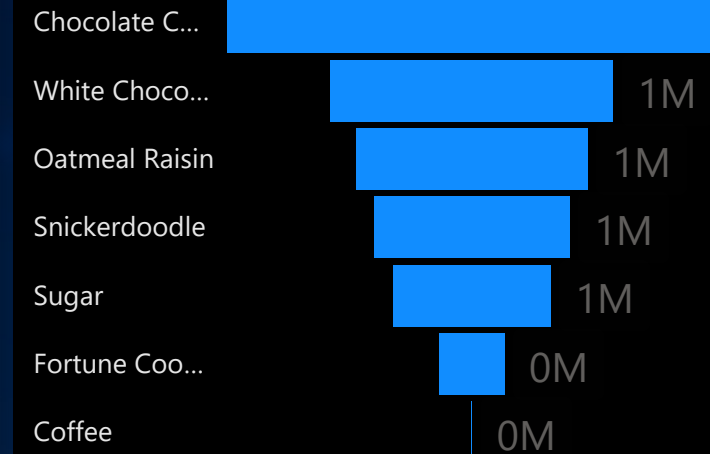
Units Sold by Country



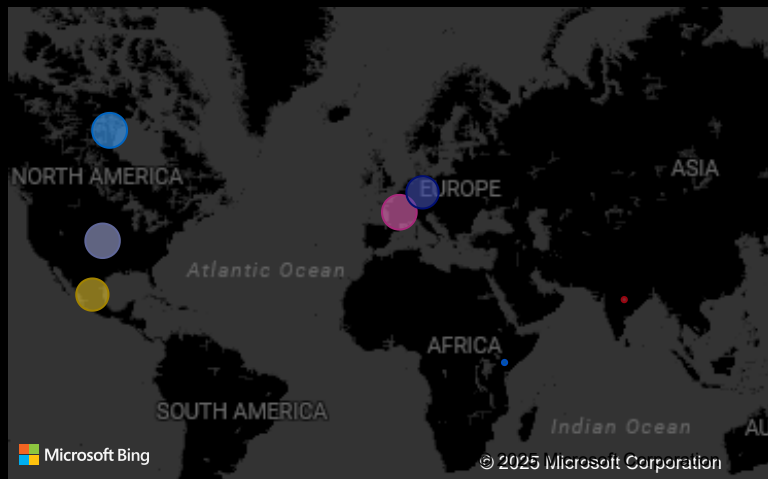
Units Sold Per Year



Profit by Product



Revenue by Country



Product	Country	Sum of Revenue	Sum of Cost	Sum of Profit
Chocolate Chip	Canada	674749	269900	404849
Chocolate Chip	United States	636894	254758	382136
Chocolate Chip	France	625718	250287	375431
Chocolate Chip	Mexico	597065	238826	358239
Chocolate Chip	Germany	529819	211928	317891
White Chocolate	France	439314	201352	237962
White Chocolate	United States	434616	199196	235420
White Chocolate	Canada	389568	178548	211020
White Chocolate	Germany	372600	170778	201822
Total		9078807	3734121	5344686

Sum of Revenue by Month Name

