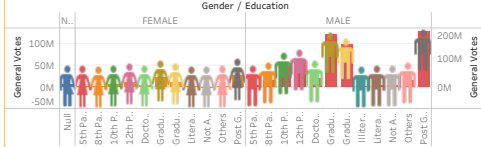


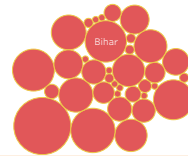
LOK SABHA ANALYSIS 2019

KPI's	KPI's	KPI's
TOTAL WINNERS	TOTAL CRIMINAL CASES	TOTAL VOTES
539	2,018	59,42,40,703

GENDER & EDUCATIONAL WISE GENERAL VOTES



STATE WISE WINNERS

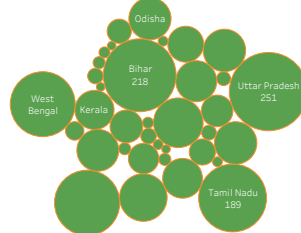


Gender Null FEMALE MALE	Gender Null FEMALE MALE	Education Null 5th Pass 8th Pass 10th Pass 12th Pass Doctorate Graduate Graduate Profe.. Illiterate Literate Not Available Others	Measure Names Total Electors Winner	Top n 10	Category Null GENERAL SC	Party AAM AAP ABGP ABSKP ADAL AGP AHFBK AHNPK AIADMK
---	---	--	--	--------------------	--	--

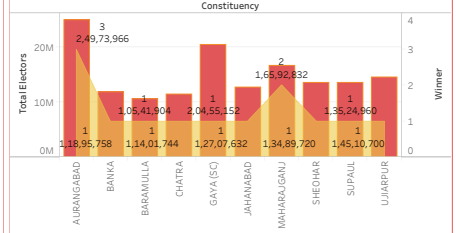
STATE WISE GENERAL VOTES & POSTAL VOTES

State	General Votes	Postal Votes
Uttar Pradesh	8,37,90,632	2,56,334
West Bengal	5,56,30,877	1,07,940
Maharashtra	5,20,76,238	2,10,996
Tamil Nadu	4,08,78,508	2,01,962
Bihar	3,86,21,504	1,34,091
Madhya Pradesh	3,55,08,149	72,446
Karnataka	3,37,75,857	83,369
Rajasthan	3,15,15,149	1,82,982
Andhra Pradesh	3,07,48,327	2,20,376
Gujarat	2,80,11,484	1,47,200
Odisha	2,31,76,848	73,400
Kerala	1,99,99,400	33,344
General Votes	150M 100M 50M 0M	0 200K 400K

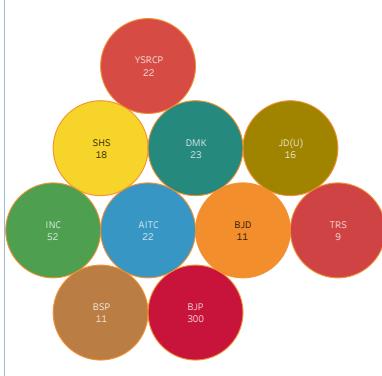
STATE WISE CRIMINAL CASES



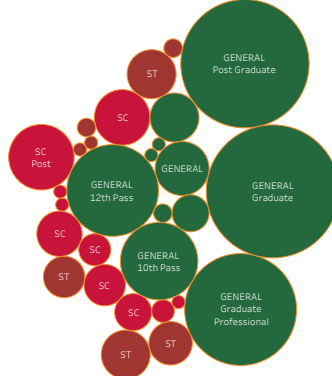
CONSTITUENCY WISE WINNERS AND ELECTORS



PARTY WISE WINNER



WINNERS BY EDUCATION AND CATEGORY



PARTY WISE POSTAL VOTES

