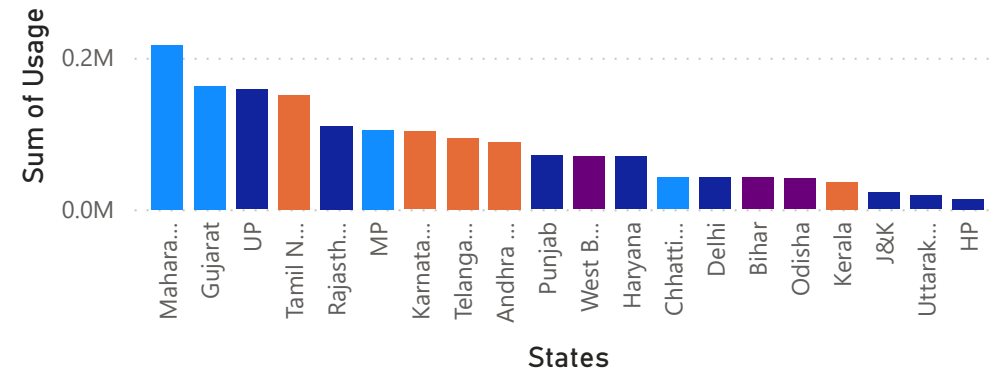


## Average of latitude, Average of longitude and Sum of Usage by States and Regions

## Sum of Usage by States and Regions

Regions ER NER NR SR WR



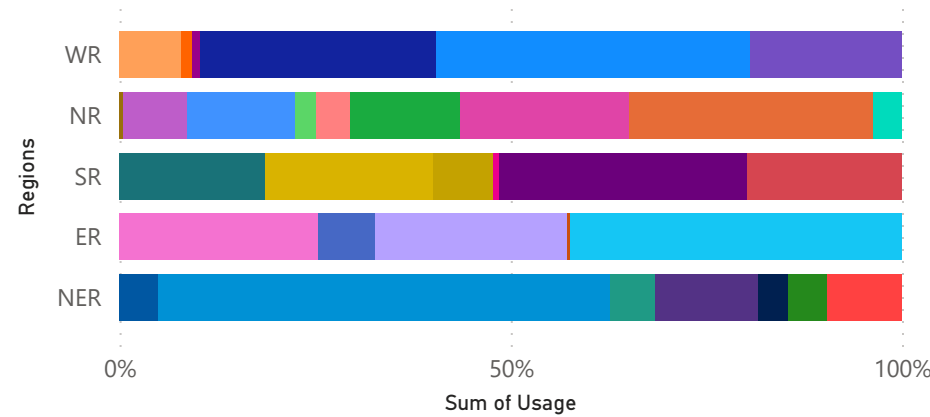
Dates

02-01-2019

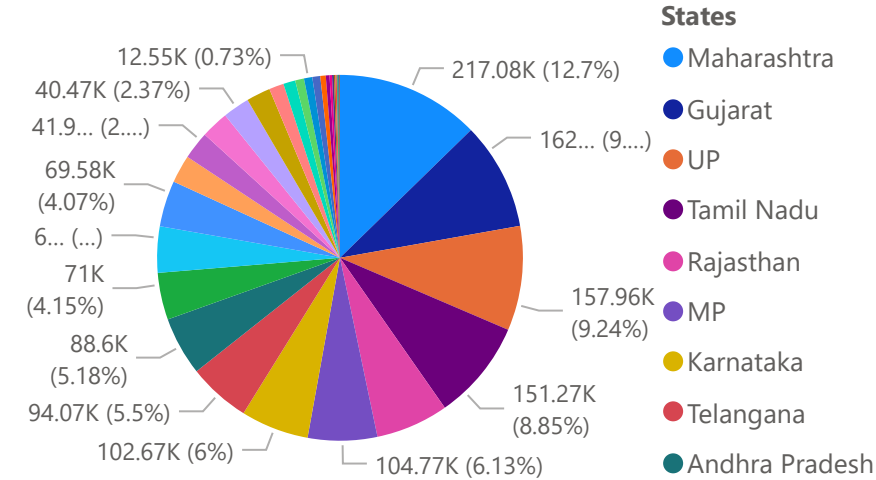
05-12-2020

## Sum of Usage by Regions and States

States Andhra Pradesh Arunachal Prade... Assam Bihar Chandigarh

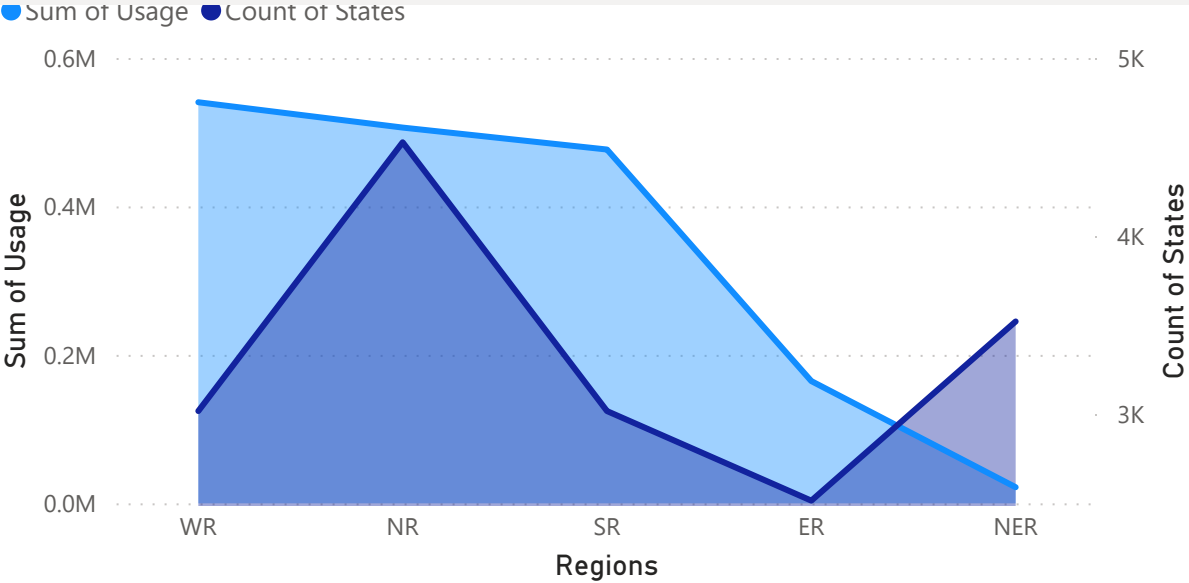
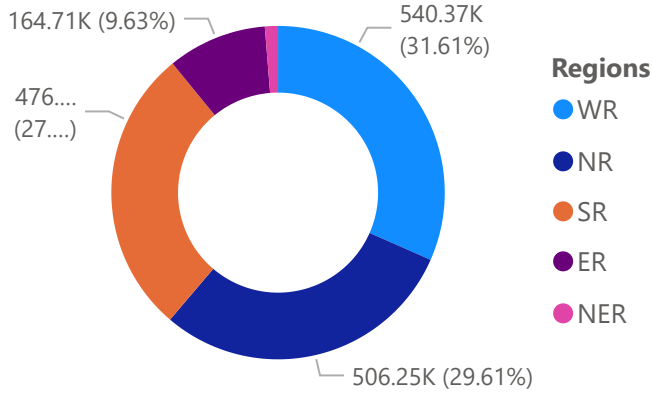


## Sum of Usage by States



States

- ☐ Andhra Pradesh
- ☐ Arunachal Pradesh
- ☐ Assam
- ☐ Bihar
- ☐ Chandigarh
- ☐ Chhattisgarh
- ☐ Delhi
- ☐ DNH
- ☐ Goa
- ☐ Gujarat
- ☐ Haryana
- ☐ HP
- ☐ J&K
- ☐ Jharkhand
- ☐ Karnataka
- ☐ Kerala
- ☐ Maharashtra
- ☐ Manipur
- ☐ Meghalaya
- ☐ Mizoram
- ☐ MP
- ☐ Nagaland



0.02M

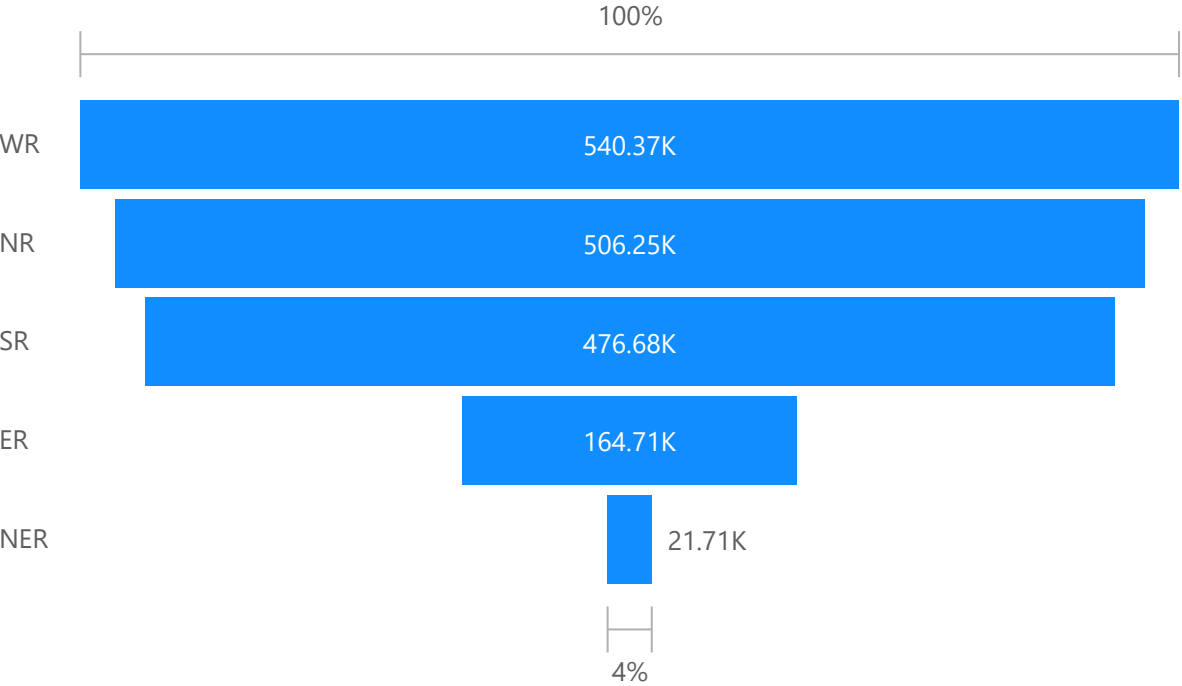
Count of States

1.71M

Sum of Usage

States	ER	NER	NR
Andhra Pradesh			
Arunachal Pradesh		1,060.90	
Assam		12,554.90	
Bihar	41,829.20		
Chandigarh			2,083.00
Chhattisgarh			
Delhi			41,940.00
DNH			
Goa			
Gujarat			
Haryana			69,581.00
HP			13,363.00
J&K			22,264.00
Jharkhand	11,992.80		
Karnataka			
Kerala			
Total	1,64,714.50	21,710.40	5,06,254.00

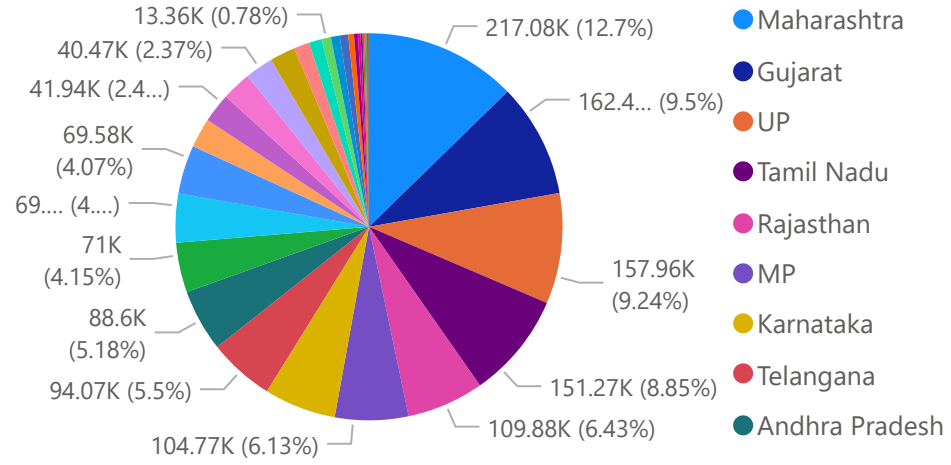
Sum of Usage by Regions



States

- ☐ Andhra Pradesh
- ☐ Arunachal Pradesh
- ☐ Assam
- ☐ Bihar
- ☐ Chandigarh
- ☐ Chhattisgarh
- ☐ Delhi
- ☐ DNH
- ☐ Goa
- ☐ Gujarat
- ☐ Haryana
- ☐ HP

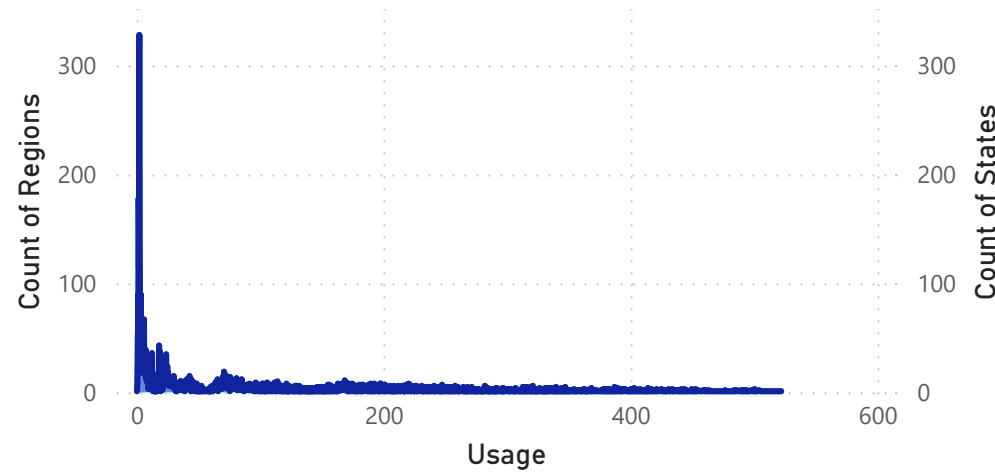
540.37K



- ☐ Andhra Pradesh
- ☐ Arunachal Pradesh
- ☐ Assam
- ☐ Bihar
- ☐ Chandigarh
- ☐ Chhattisgarh
- ☐ Delhi
- ☐ DNH
- ☐ Goa
- ☐ Gujarat
- ☐ Haryana
- ☐ HP
- ☐ J&K
- ☐ Jharkhand
- ☐ Karnataka
- ☐ Kerala
- ☐ Maharashtra
- ☐ Manipur
- ☐ Meghalaya
- ☐ Mizoram
- ☐ MP
- ☐ Nagaland
- ☐ Odisha
- ☐ Pondy

Count of Regions and Count of States by Usage

Count of Regions Count of States



Sum of Usage by States

