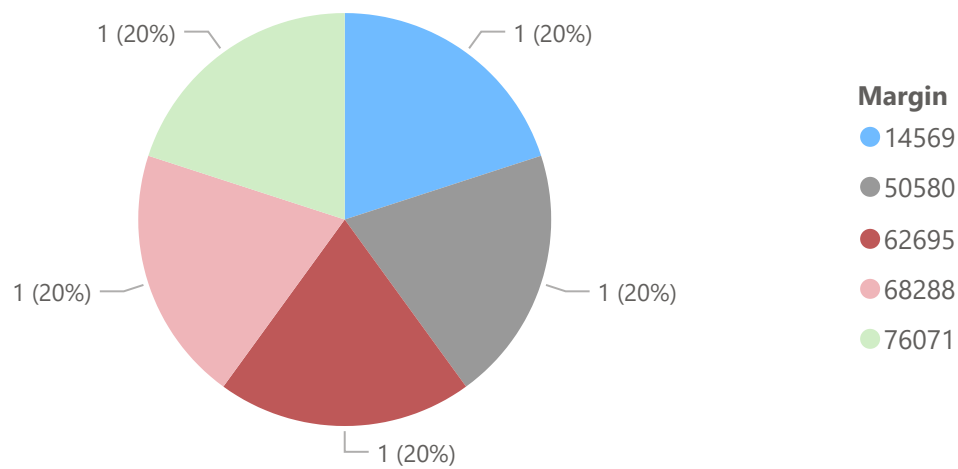
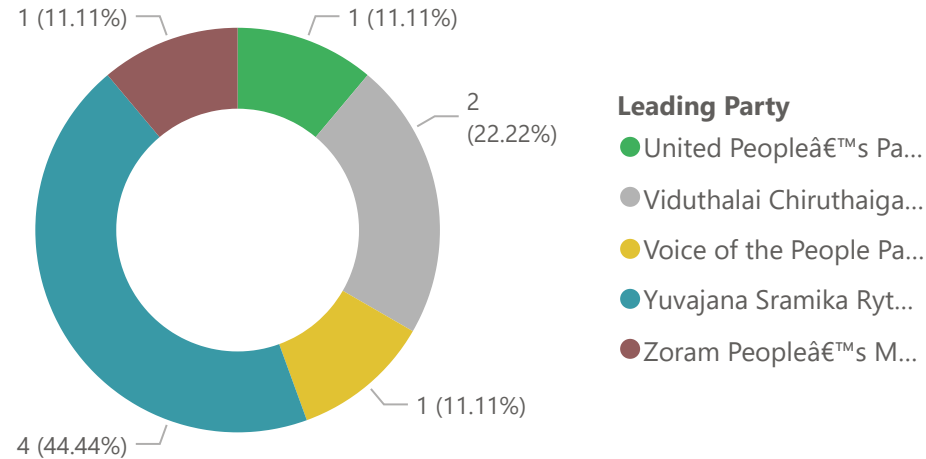


Count of Leading Party by Margin



Count of Leading Candidate by Leading Party

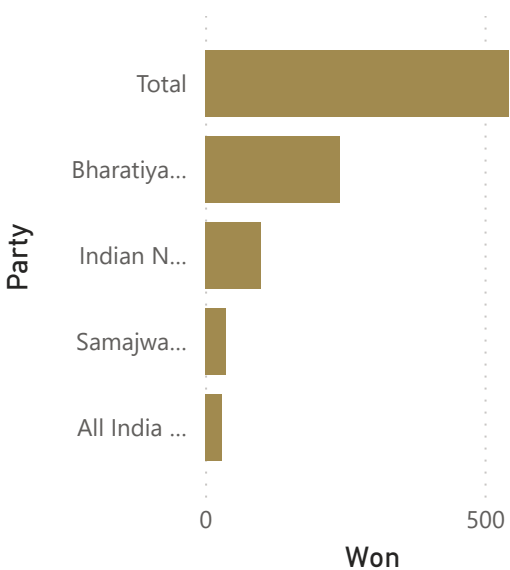


Margin by Constituency

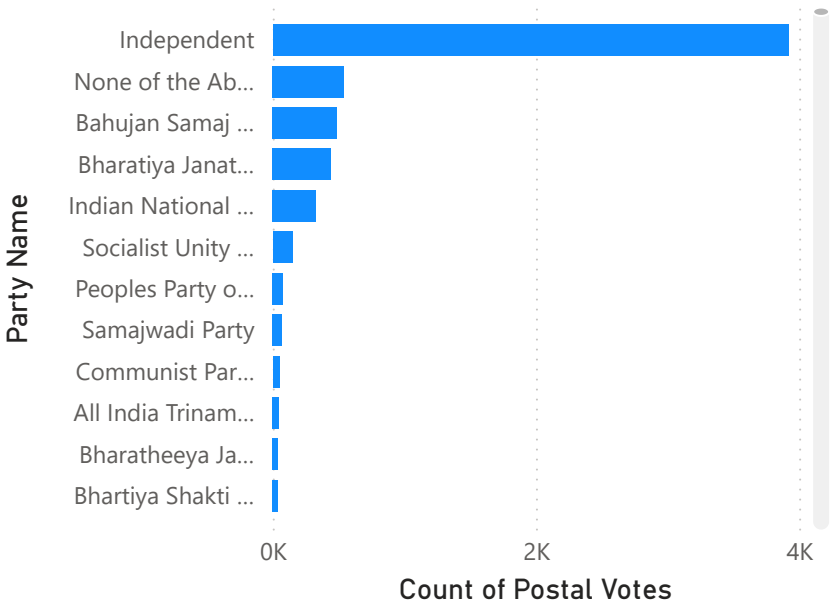


Party	Liabilities	Total Assets
AIADMK	1217997802	12820733394
BJP	5428189582	34261820852
BSP	398604302	4528987661
DMK	8135336921	6868691374
INC	5962932209	42560469873
IND	1532768003	13524285500
Janata Dal (Secular)	931577960	2819421366
Pattali Makkal Katchi	184913402	1146154218
SP	18991277	1160900758
Tamil Maanila Congress (Moopanar)	154026691	1271759383
Total	23965338149	120963224379

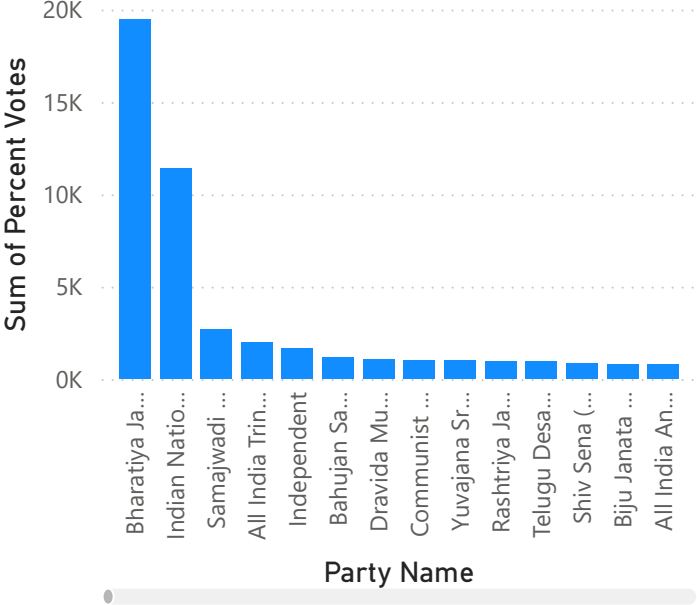
Won by Party



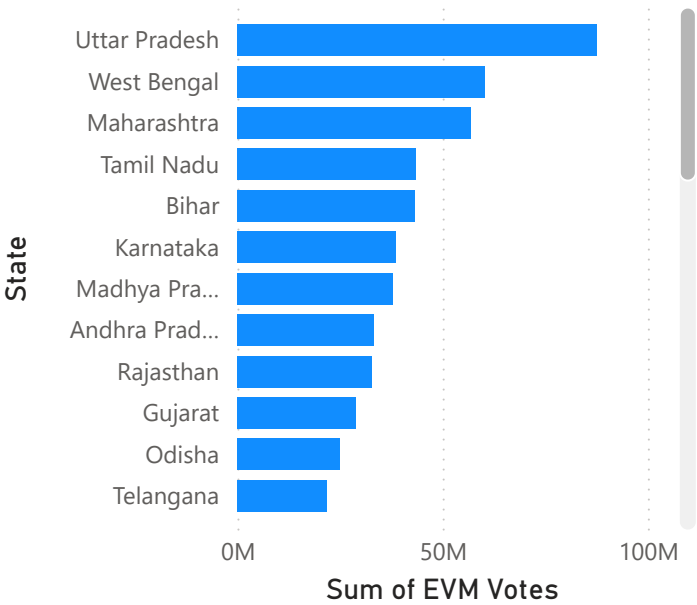
Count of Postal Votes by Party Name



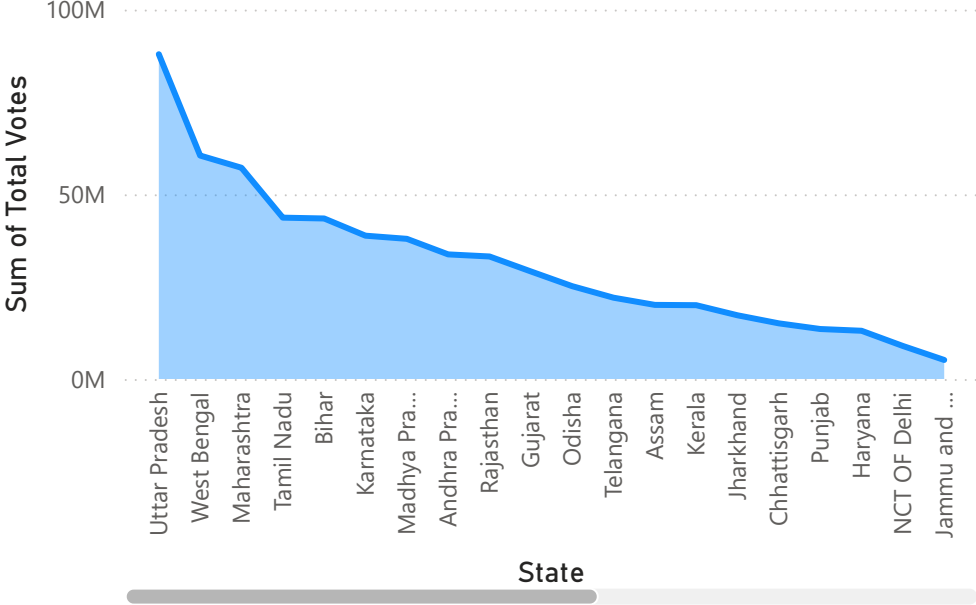
Sum of Percent Votes by Party Name



Sum of EVM Votes by State



Sum of Total Votes by State



Party Name	Sum of Total Votes
Aadarsh Mithila Party	29550
Aadarsh Sangram Party	865
Aadi Bharat Party	742
Aadim Samaj Party	1100
Aam Aadmi Parivartan Party	2128
Aam Aadmi Party	7147800
Aam Janmat Party,	3205
Aam Janshakti Party	1478
Aam Janta Party (India)	14729
Aam Janta Party Rashtriya	9760
Aam Lok Party United	695
Aanaithinthiya Jananayaka Pathukappu Kazhagam	2244
Aap Sabki Apni Party	528
Total	645363445