

SALES STORY

Global Super Store

SALES SUMMARY

- This is the summary visualization.
- The overall number of results for Sales is over 51 thousand.

Sales

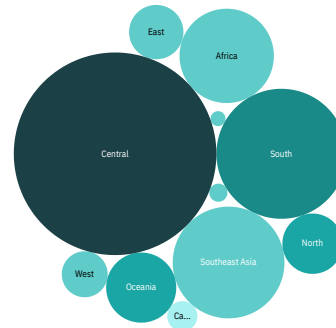
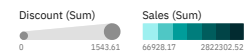
12642501.91

Sales

PACKED BUBBLE

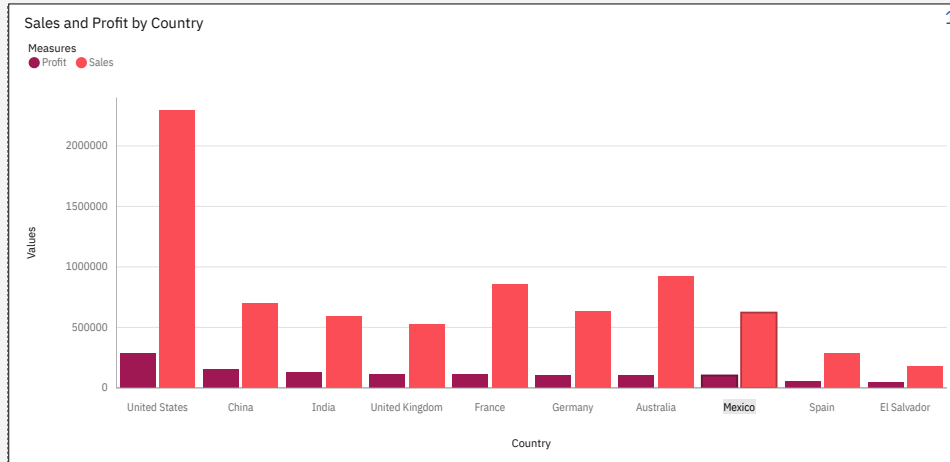
- Over all regions, the sum of Discount is nearly 6500.
- Discount ranges from 0, in Canada, to over 1500, in Central.

Region colored by Sales sized by Discount



BAR GRAPH

- Over all countries, the average of Sales is 281.8.
- The total number of results for Sales, across all countries, is over 27 thousand.



Filter(s) applied to the visualization(s) on the previous page:

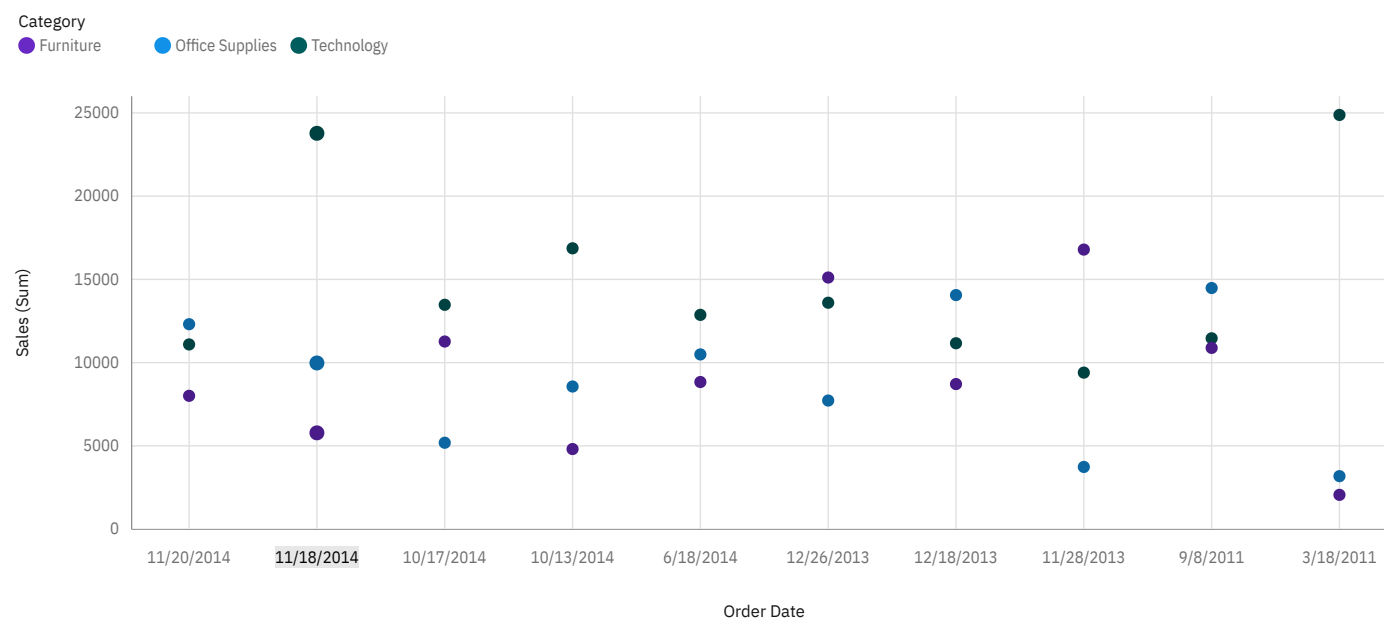
Widget 1

Country Top 10 by Profit

SCATTER POINTS

- Over all order dates and categories, the sum of Sales is nearly 331 thousand.
- The summed values of Sales range from over two thousand to almost 25 thousand.

Sales by Order Date colored by Category



Filter(s) applied to the visualization(s) on the previous page:

Widget 1
Order Date Top 10 by Sales