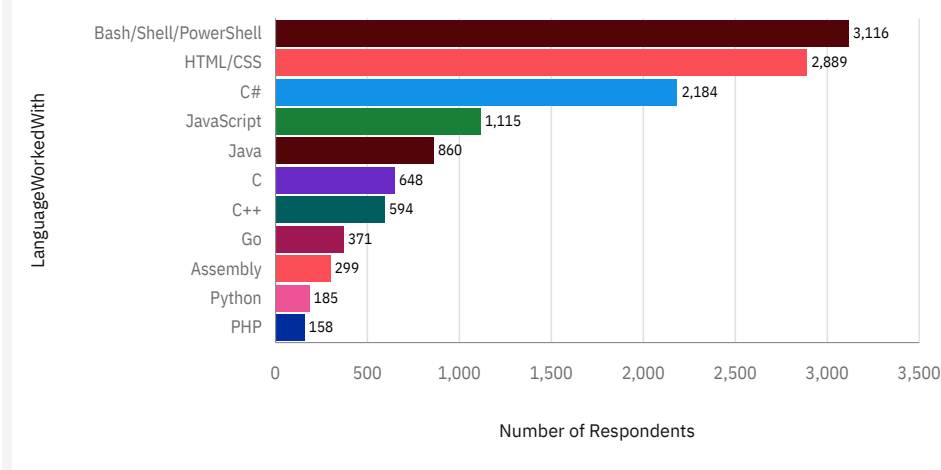
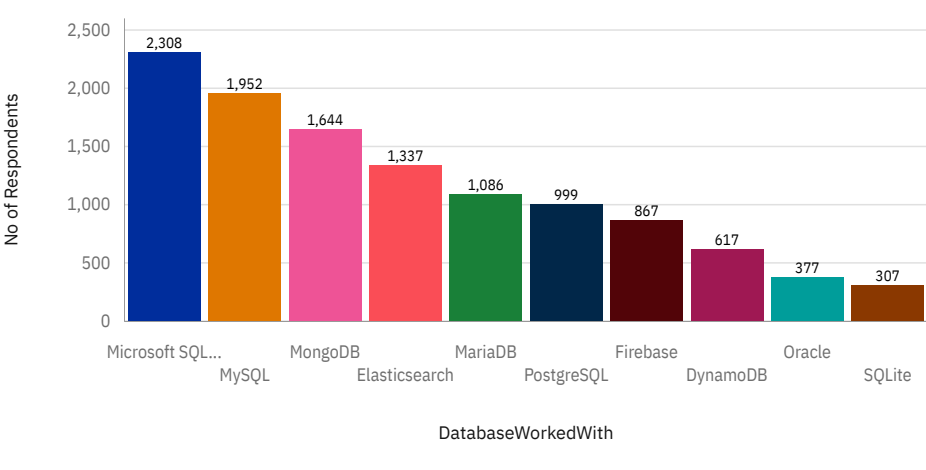


Current Technology Usage


Top 10 Languages Worked with



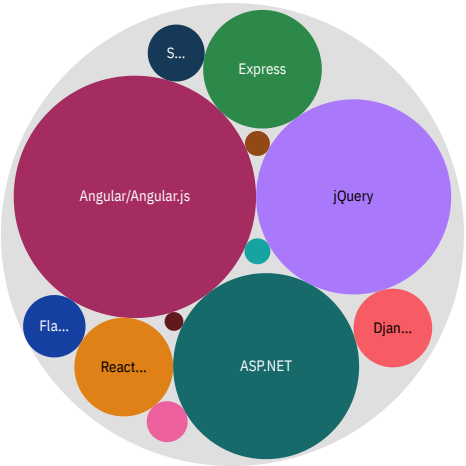
Top 10 Databases Worked With



Platform Worked With

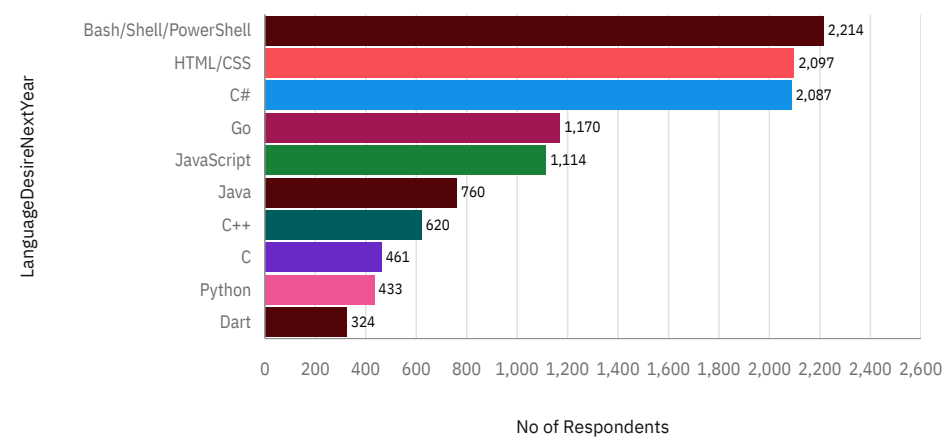


Top 10 WebFrame Worked With

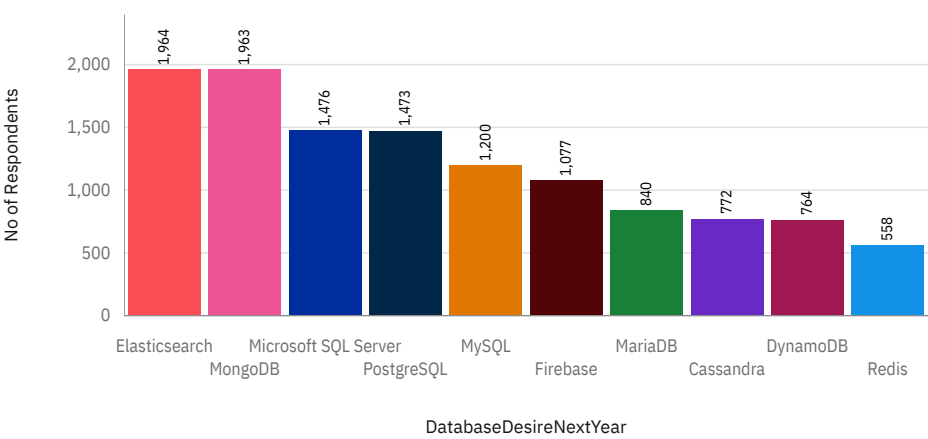


Future Technology Trend

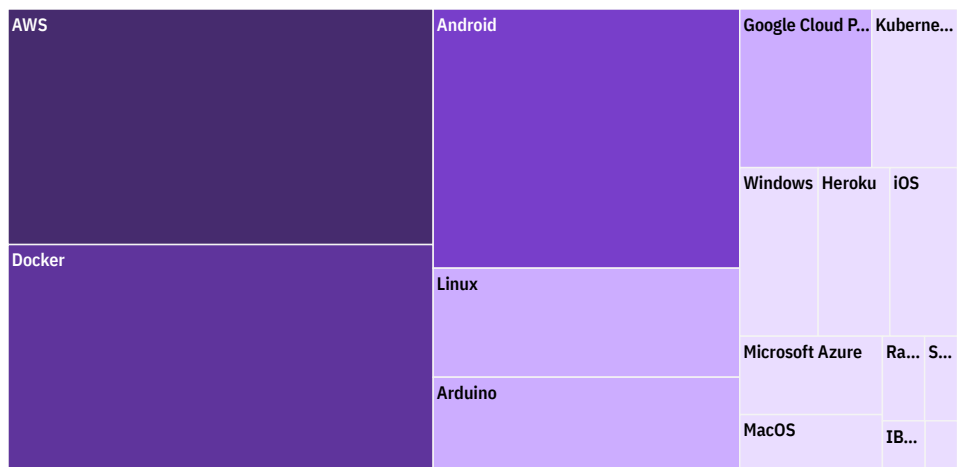
Top 10 Language Desired Next Year



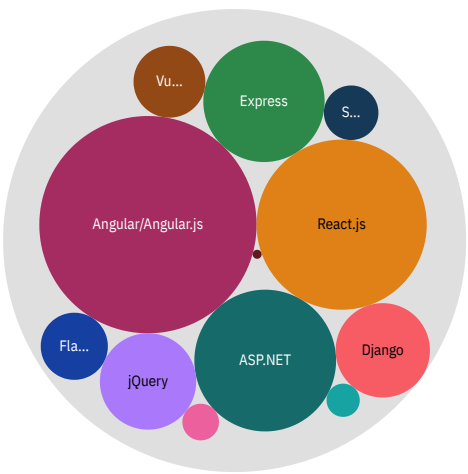
Top 10 DatabaseDesireNextYear



Platform Desired Next Year



Top 10 Web Frame Desire Next Year



Respondent Classified by Gender

Gender

- Woman
- Man

Gender	Percentage
Man	93.5%
Woman	6.5%

Respondent Count by Age

Age	Count
16	1
17	5
18	106
19	26
20	191
21	394
22	557
23	656
24	715
25	698
26	715
27	765
28	765
29	698
30	516
31	516
32	477
33	477
34	386
35	305
36	384
37	227
38	274
39	136
40	160
41	92
42	63
43	64
44	64
45	56
46	32
47	13
48	10
49	11
50	10
51	10
52	5
53	5
54	5
55	5
56	5
57	5
58	5
59	5
60	5
61	5
62	5
63	5
64	5
65	5
66	5
67	5
68	5
69	5
70	5
71	5
72	5
73	276

© Mapbox © OpenStreetMap

Gender	Associate degree	Bachelor's degree (BA, BS, B.Eng., etc.)	Master's degree (MA, MS, M.Eng., etc.)	Other doctoral degree (Ph.D, Ed.D., etc.)	Primary/elementary school	Secondary school (e.g. American high school)	Some college/university study without degree
Man	~400	5341	2484	~100	482	1280	
Woman	~100	~100	~100	~100	~100	~100	