



# Coffee Shop Sales Report



Orders & Reve...

Total Orders

Product Name

All

Month

Jun

29

Product Types

35352

Total Sales

50942

Total Orders

1.44

Avg Orders

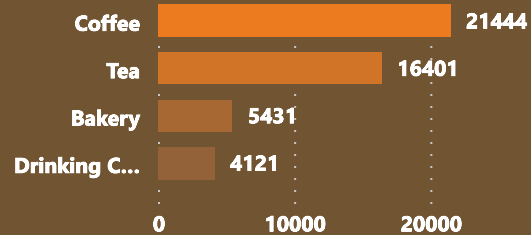
\$3.38

Avg Price

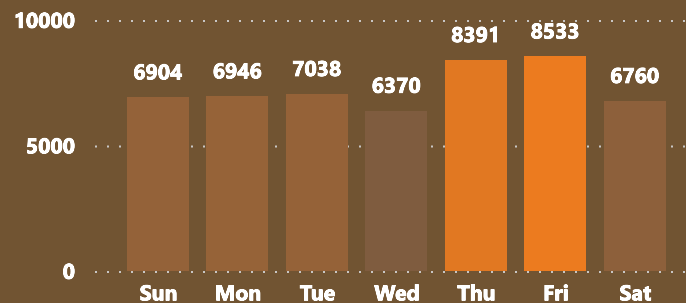
\$1,19,5...

Total Revenue

### Orders And Revenue by Product Category



### Day Wise Orders And Revenue



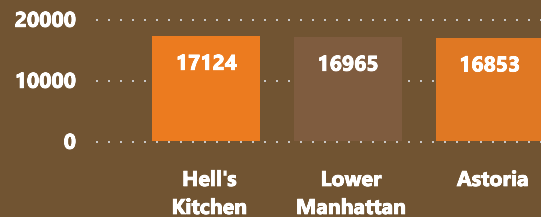
### Top 5 Products By Orders



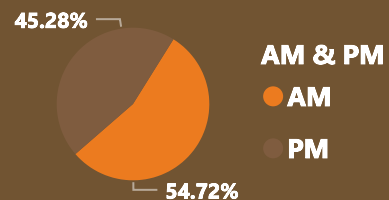
### Top 5 Products By Revenue



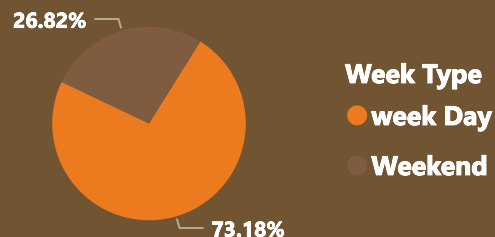
### Store Location Wise Orders And Revenue



### AM & PM Orders And Revenue %



### Orders And Revenue % By Week Type



Store Id	Store location	Product Type	Total Orders
3	Astoria	Barista Espresso	1722
3	Astoria	Biscotti	455
3	Astoria	Black tea	22
3	Astoria	Brewed Black tea	1409
3	Astoria	Brewed Chai tea	2199
Total			50942

### Hourly Orders And Revenue Distribution

