

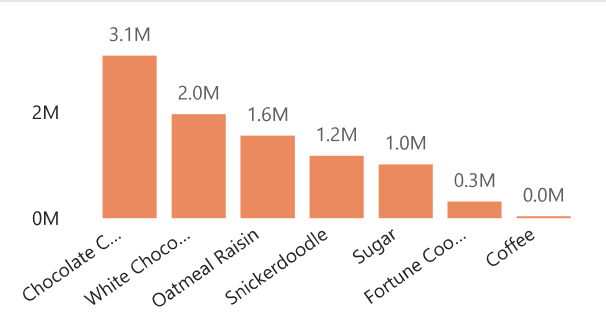
# Retail Sales Analysis Dashboard

Canada	France	Germany	India	Kenya	Mexico	United States
--------	--------	---------	-------	-------	--------	---------------

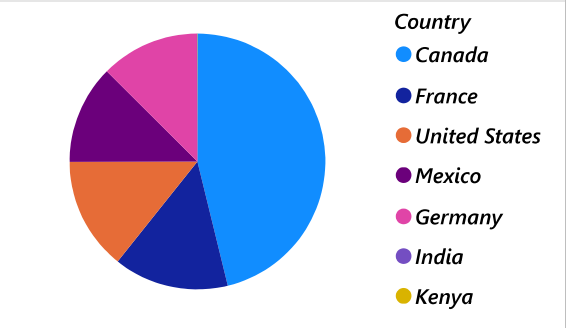
2018	2019	2020	2021	2022	2023
------	------	------	------	------	------

Revenue	Units	Cost	Profit	Margin
9M	3.19M	4M	5M	836.81

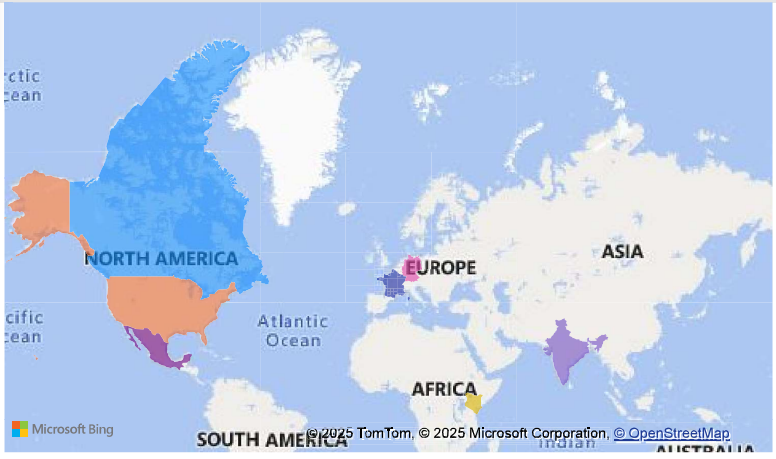
Revenue by Product



Units Sold by Country

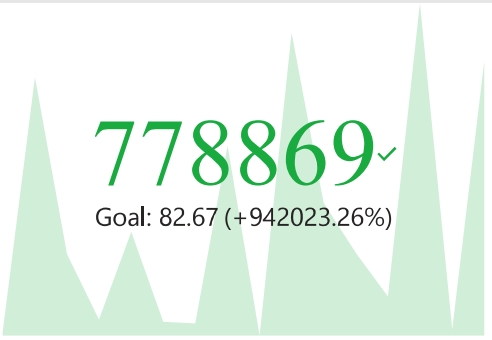


Revenue by Country



Product	Country	Sum of Units Sold	Sum of Revenue	Sum of Cost	Sum of Profit
Coffee	Kenya	914.00	5484	2514	2970
White Chocolate	India	914.00	5484	2514	2970
Snickerdoodle	Germany	49,888.00	199552	74834	124718
Snickerdoodle	United States	51,636.00	206544	77450	129094
Sugar	Mexico	52,258.00	156774	65318	91456
White Chocolate	Mexico	53,080.00	318480	145974	172506
Snickerdoodle	Mexico	54,448.00	217792	81672	136120
Fortune Cookie	Germany	56,122.00	56122	11222	44900
Total		31,90,432.50	9078807	3734121	5344681

GP Margin



Revenue by Month Name

