

Credit Card Transaction Report

Revenue
222M

Total Interest
179...

Amount
32M

Count
3M

card_category	Sum of Revenue	Sum of total_trans_amt	Sum of interest_ear
Blue	185606805	148714374	2,61,01,83
Silver	22418106	18407834	32,58,16
Gold	9895899	8163596	15,06,10
Platinum	4542432	3813256	6,46,51
Total	222463242	179099060	3,15,12,62

Q4

Q3

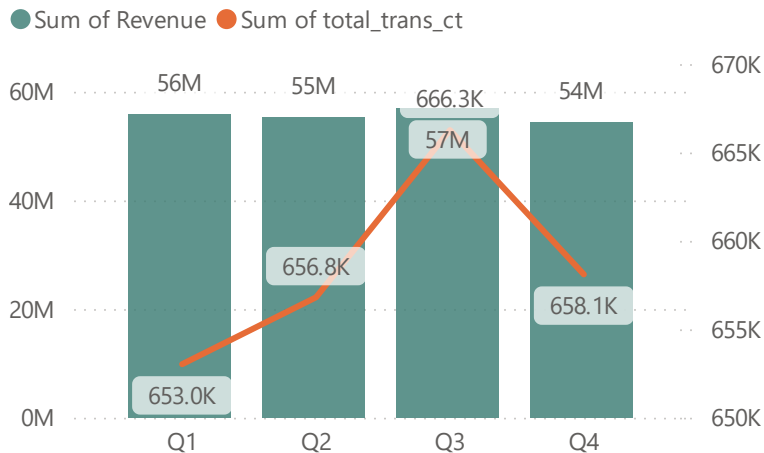
Q2

Q1

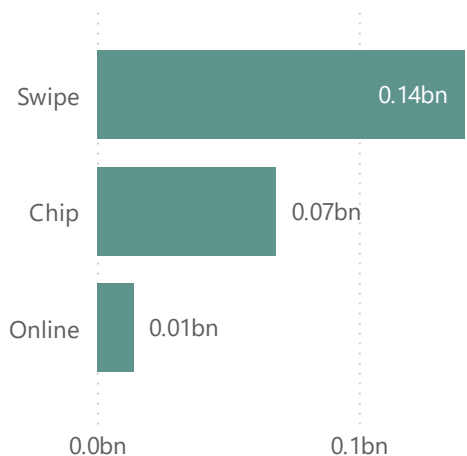
week_start_date

All

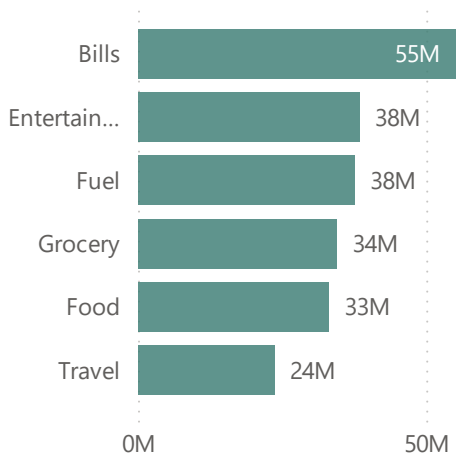
QTR Revenue and total trans count



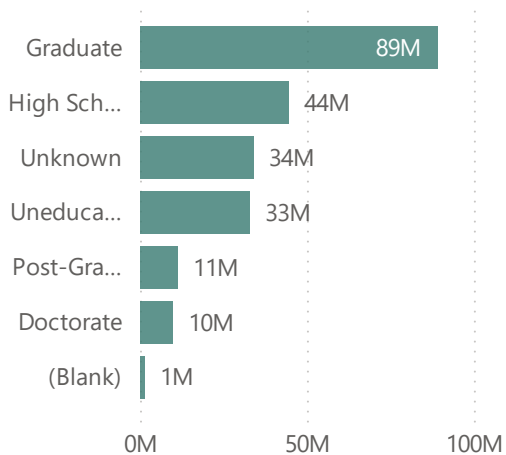
Revenue By Chip Type



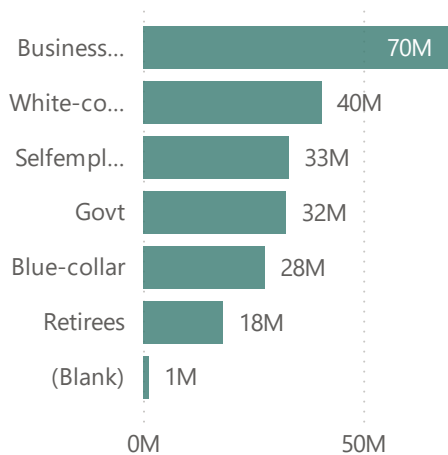
Revenue By Expenditure Type



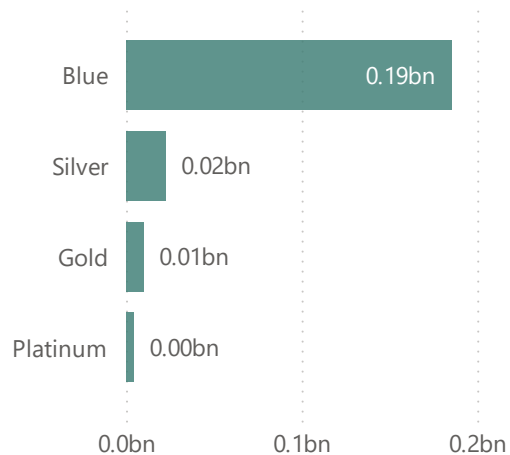
Revenue By Education Type



Revenue By Customer Type



Revenue By CardType



Credit Card Customer Report

Revenue
222M

Total Interest
179M

Income
10K

CSS
10K

Q4

Q3

Q2

Q1

week_start_date

All

Silver

Blue

Gold

Platinum

M

121M

F

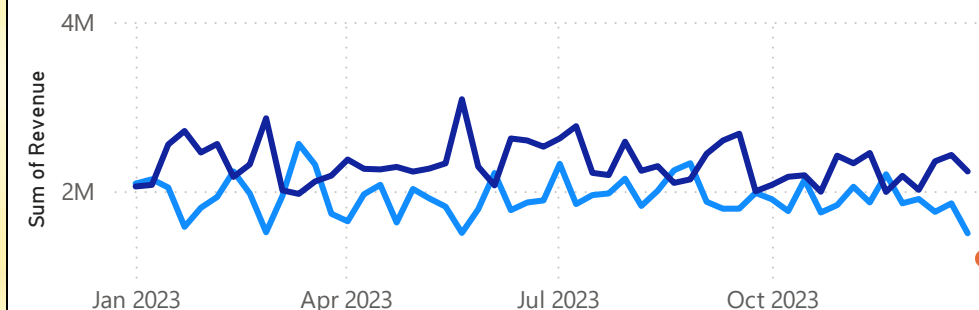
100M

card_category	Sum of Revenue	Sum of total_trans_amt	Sum of interest_ear
Blue	185606805	148714374	2,61,01,83
Silver	22418106	18407834	32,58,16
Gold	9895899	8163596	15,06,10
Platinum	4542432	3813256	6,46,51
Total	222463242	179099060	3,15,12,62

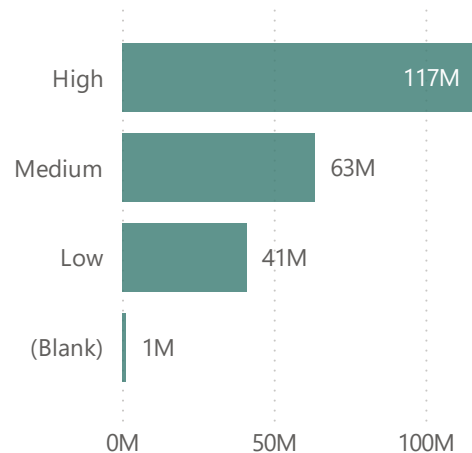
State Code

- ☐ (Blank)
- ☐ AK
- ☐ AR
- ☐ AZ
- ☐ CA
- ☐ CO

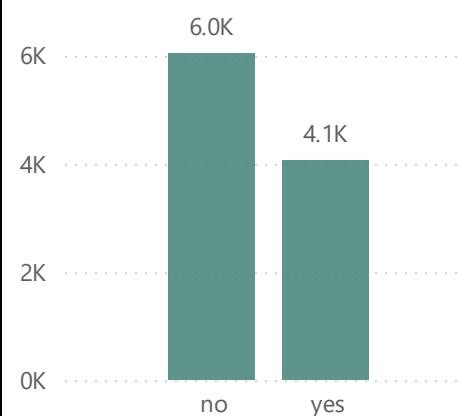
Sum of Revenue by Year, Month, Day and Gender



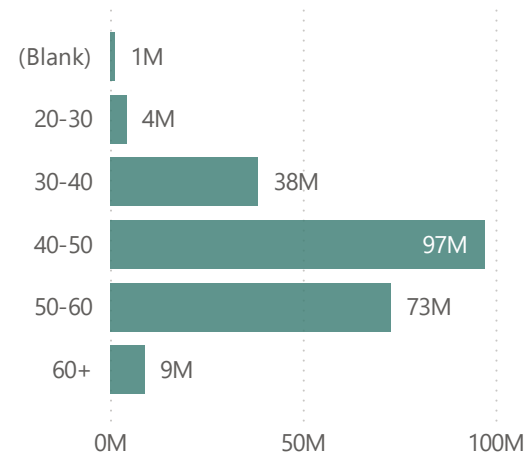
Revenue By Income Group



Count of Client_Num by Car_Owner



Revenue By Age Group



Revenue By Customer Job

