



BANK LOAN REPORT | SUMMARY

Total Loan Applications

38.6K

MTD

4.31K

MoM

6.9%

Total Funded Amount

\$435.8M

MTD

\$54.0M

MoM

13.0%

Total Amount Received

\$473.1M

MTD

\$58.1M

MoM

15.8%

Avg Interest Rate

12.0%

MTD

12.4%

MoM

3.5%

Avg DTI

13%

MTD

13.7%

MoM

2.7%

Summary

Overview

Details

State

All

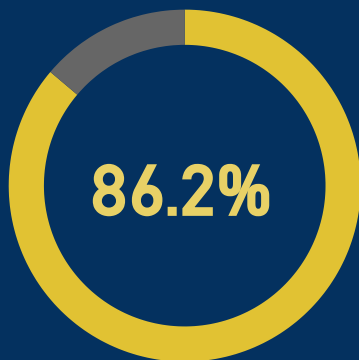
Grade

All

Purpose

All

GOOD LOAN
ISSUED



Good Loan Applications

\$33.2K

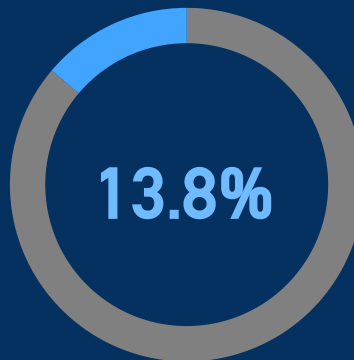
Good Loan Funded Amount

\$370.2M

Good Loan Received Amount

\$435.8M

BAD LOAN ISSUED



Bad Loan Applications

\$5.3K

Bad Loan Funded Amount

\$65.5M

Bad Loan Received Amount

\$37.3M

LOAN STATUS

Loan Status	Total Loan Applications	Total Funded Amount	Total Amount Received	MTD Funded Amount	MTD Loan Applications	MTD Total Amount Received	Avg Interest Rate	Avg DTI
Current	1098	\$1,88,66,500	\$2,41,99,914	\$39,46,625	213	\$49,34,318	15.10%	15%
Charged Off	5333	\$6,55,32,225	\$3,72,84,763	\$87,32,775	649	\$53,24,211	13.88%	14%
Fully Paid	32145	\$35,13,58,350	\$41,15,86,256	\$4,13,02,025	3452	\$4,78,15,851	11.64%	13%
Grand Total	38576	\$43,57,57,075	\$47,30,70,933	\$5,39,81,425	4314	\$5,80,74,380	12.05%	13%

BANK LOAN REPORT | OVERVIEW

Summary

Overview

Details

Select Measure

Total Funded Amount

State

All

Grade

All

Good Vs Bad

All

Total Loan Applications

38.6K

MTD

4.31K

MoM

6.9%

Total Funded Amount

\$435.8M

MTD

\$54.0M

MoM

13.0%

Total Amount Received

\$473.1M

MTD

\$58.1M

MoM

15.8%

Avg Interest Rate

12.0%

MTD

12.4%

MoM

3.5%

Avg DTI

13%

MTD

13.7%

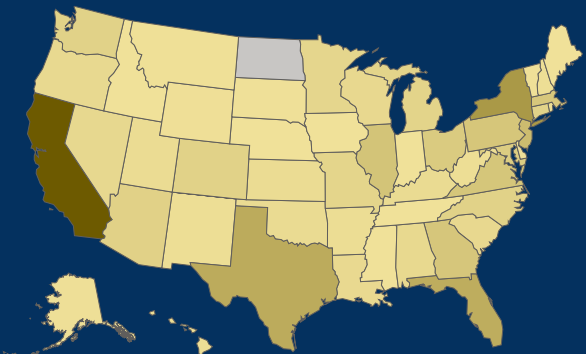
MoM

2.7%

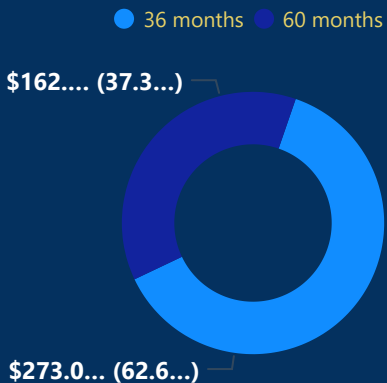
Total Funded Amount by Month



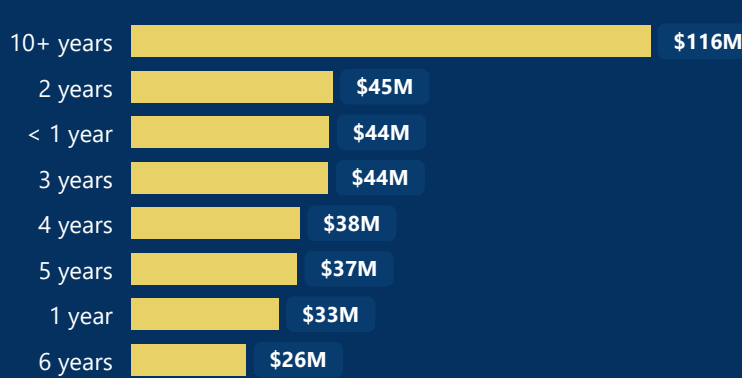
Total Funded Amount by State



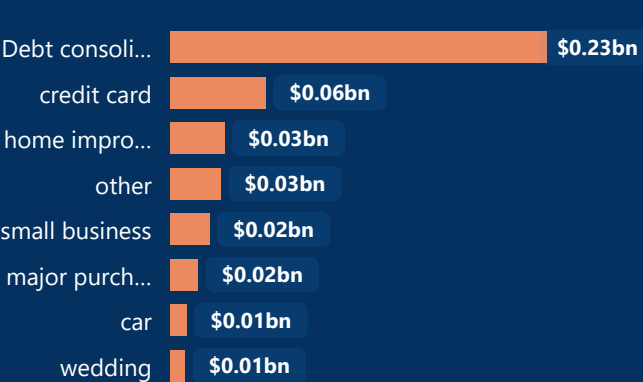
Total Funded Amount by Term




Total Funded Amount by Employee Length



Total Funded Amount by purpose



Total Funded Amount by Home Ownership



BANK LOAN REPORT | DETAILS

Total Loan Applications

38.6K

MTD

4.31K

MoM

6.9%

Total Funded Amount

\$435.8M

MTD

\$54.0M

MoM

13.0%

Total Amount Received

\$473.1M

MTD

\$58.1M

MoM

15.8%

Avg Interest Rate

12.0%

MTD

12.4%

MoM

3.5%

Avg DTI

13%

MTD

13.7%

MoM

2.7%

Summary

Overview

Details

State

All

Grade

All

Good Vs Bad

All

Id	Purpose	Home Ownership	Grade	Sub Grade	Total Funded Amount	Sum of int_rate	Sum of installment	Total Amount Received
61390	credit card	MORTGAGE	A	A5	\$4,000	0.08	125.13	\$4,452
67503	Debt consolidation	MORTGAGE	A	A4	\$10,000	0.09	316.11	\$11,280
68163	small business	MORTGAGE	A	A3	\$3,000	0.07	92.82	\$3,342
68381	Debt consolidation	RENT	A	A5	\$6,625	0.09	209.54	\$7,542
69001	credit card	MORTGAGE	A	A5	\$15,000	0.09	476.58	\$17,136
69251	other	MORTGAGE	A	A3	\$6,000	0.08	188.02	\$6,784
69828	other	OWN	A	A5	\$15,000	0.09	474.42	\$17,208
69990	credit card	RENT	A	A5	\$15,500	0.08	484.85	\$17,438
84918	other	MORTGAGE	A	A2	\$5,000	0.07	155.38	\$5,200
88854	house	RENT	A	A2	\$5,000	0.07	155.38	\$5,174
90376	other	MORTGAGE	A	A2	\$5,000	0.07	155.38	\$5,174
90395	Debt consolidation	MORTGAGE	A	A4	\$5,000	0.08	156.84	\$5,272
90966	home improvement	MORTGAGE	A	A2	\$5,000	0.07	155.38	\$5,174
92187	home improvement	MORTGAGE	A	A4	\$2,500	0.08	78.42	\$2,823
92440	vacation	MORTGAGE	A	A2	\$5,000	0.07	155.38	\$5,594
92507	credit card	OWN	A	A2	\$5,000	0.07	155.38	\$5,594
92676	home improvement	MORTGAGE	A	A4	\$5,000	0.08	156.84	\$5,646