

Web Portal of The Municipality of Santol La Union

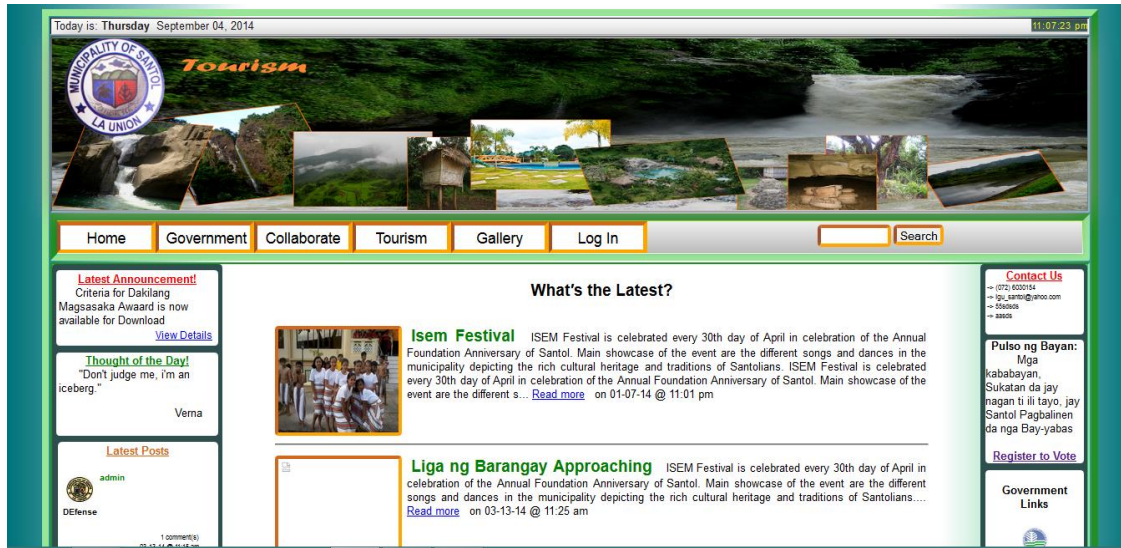


Figure 8. WPSLU Homepage

Figure 8 presents the homepage of the developed Web Portal of the Municipality of Santol, La Union. This is the first page that would be loaded every time the users-administrator, registered user and visitors - access the website. The menu displays – Home, Government, Collaborate, Tourism, Gallery, Login and Search. The Home Menu directs the user to the main page of the website. It displays the Latest Announcements. The Government tab hold the links of the Municipal Profile, Ordinance Library, Municipal Officials, Departments, Citizen’s Charter, Job Openings, Financial Reports and Barangays. Under the Collaborate menu are the links for the Community Forum, Announcements, Activities, and Messages which can only be used by the Administrator and Registered Users. Tourism tab offers the entry point to the Tourist Attractions and Products. While Gallery redirects the users to the list of galleries they can browse. Lastly, the Log In tab allows registered users to open their accounts.



Figure 9. WPSLU Municipal Profile Page

Figure 9 shows the Municipal Profile Page of the developed system. It is accessible by the administrator, registered users, and visitors. It displays the Quick Facts about the Municipality of Santol, La Union. The page also displays the basic information about the town including the current municipal officials, history, population and land area.



Figure 10. WPSLU Municipal Officials

Figure 10 shows the present Municipal Officials of Santol, La Union. This displays the photo and names of the current municipal officials. This also provides a link of the previous terms of officials. A hyperlink on the official's name is provided which directs the users to the official's profile. It is accessible by the administrator, registered users, and visitors.



Figure 11. WPSLU Interactive Map

Figure 11 presents the interactive map of the Municipality of Santol, La Union. It is accessible by the administrator, registered users and visitors. When users hover over the map, relevant information appears and if clicked, it would redirect the users to the profile of the barangay.



Figure 12. WPMSLU Profile of each Barangay

Figure 12 shows the profile of each barangay of the Municipality of Santol, La Union. It displays the barangay officials and the significant information about the barangay, like its population land area and sitios. A hyperlink to the name of the official provides a link to their profile. It is accessible by the administrator, registered users, and visitors.

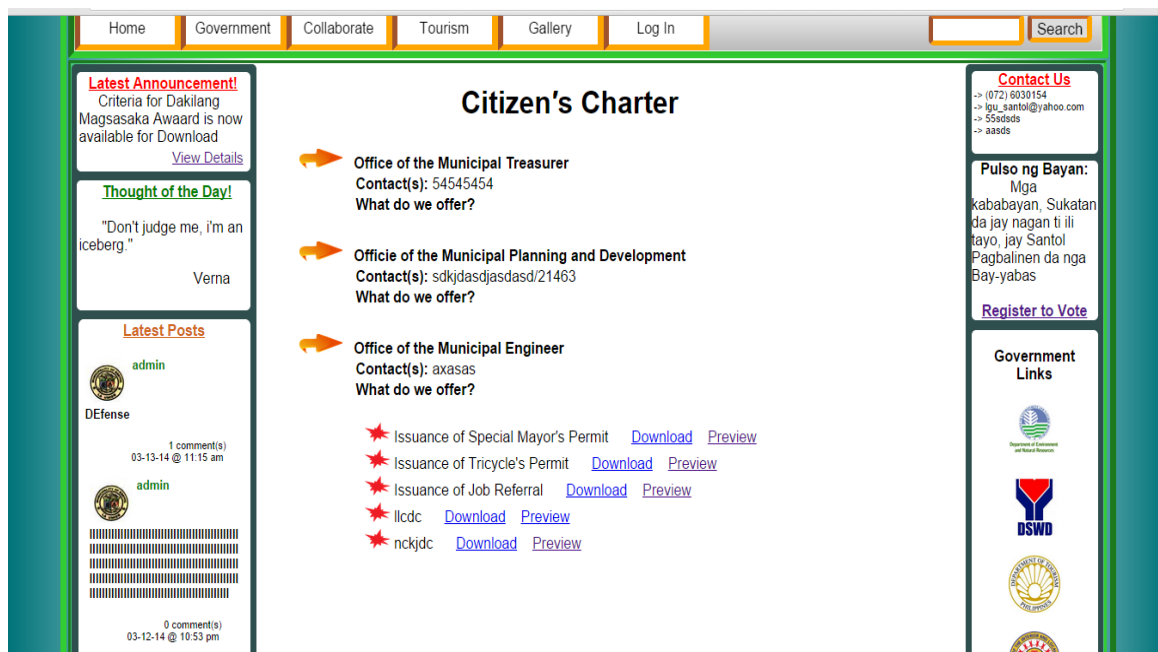


Figure 13. WPMSLU Citizen's Charter

As presented in Figure 13, the developed WPMSLU Citizen's Charter displays the different departments of the municipality and the services being offered. These also includes a list of downloadable forms such as special mayor's permit, tricycle's permit,

job referral and others which can also be previewed. It can be accessed by the administrator, registered users, and visitors.

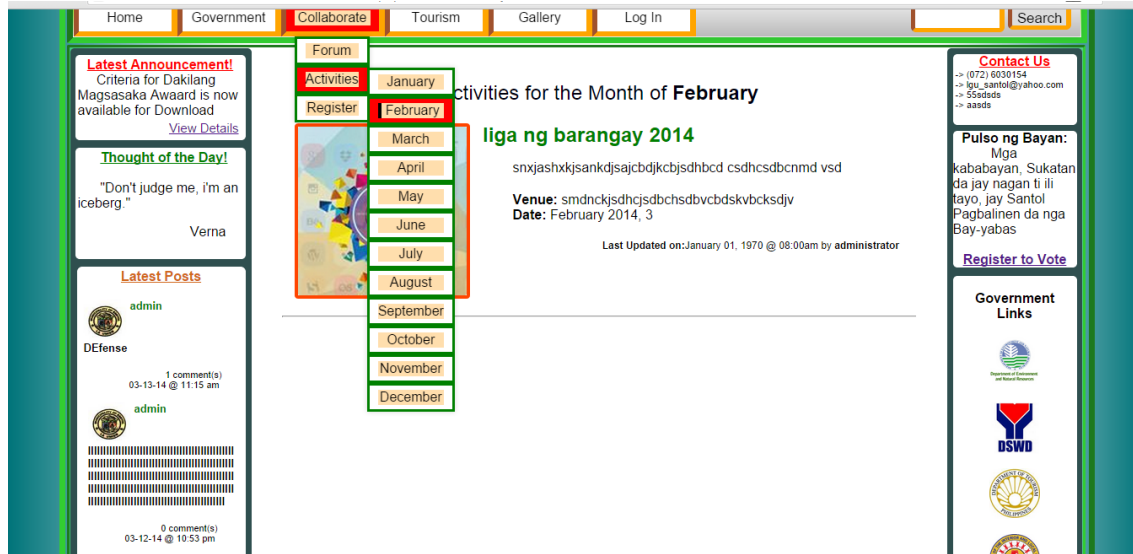


Figure 14. WPSLU Activities

Figure 14 shows the activities of the Municipality of Santol, La Union. The activities are categorized per month. When a month is selected, all activities in that particular month would be displayed. It is accessible by the administrator, registered users, and visitors.

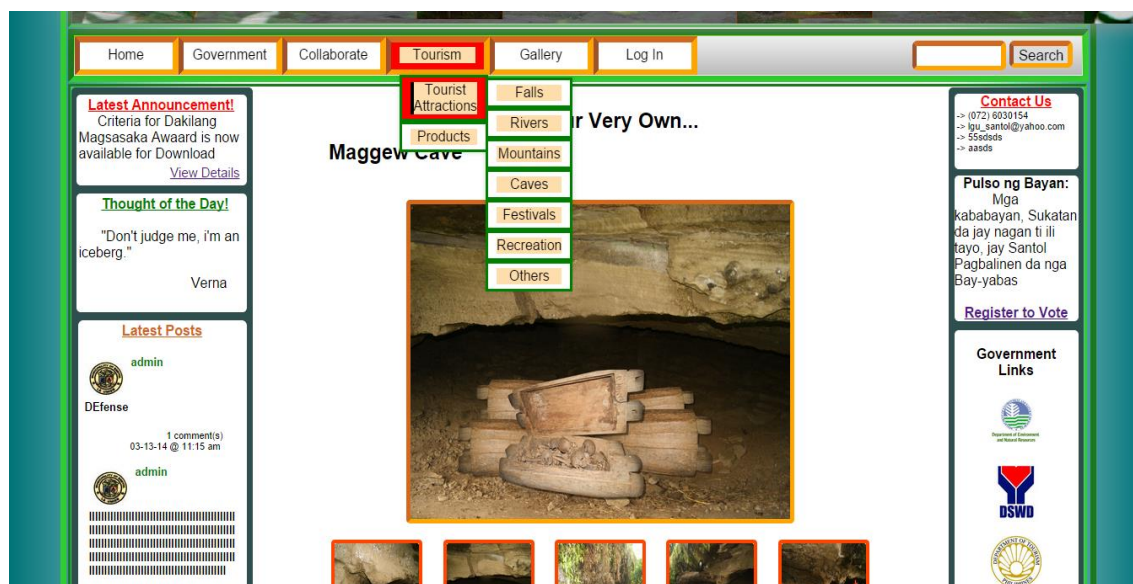


Figure 15. WPMSLU Tourist Spot

Figure 15 displays the tourist spots of the developed web portal. Under the tourism tab, the tourist spots are categorized into falls, rivers, mountains, caves, festivals, recreation, and others. When a link is selected or clicked, a gallery of the attraction and other important details would be displayed. It can accessible by the administrator, registered users, and visitors.

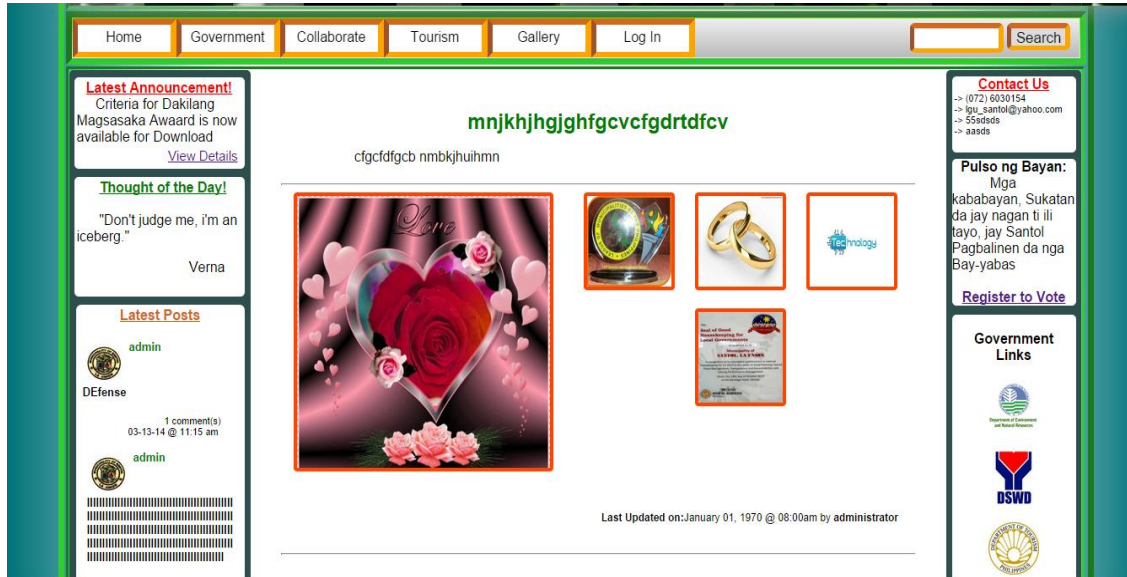


Figure 16. WPMSLU Gallery

Figure 16 presents the gallery of the developed WPMSLU. This section displays the cover photo, images and details of a certain event of the town. It is accessible by the administrator, registered users, and visitors.

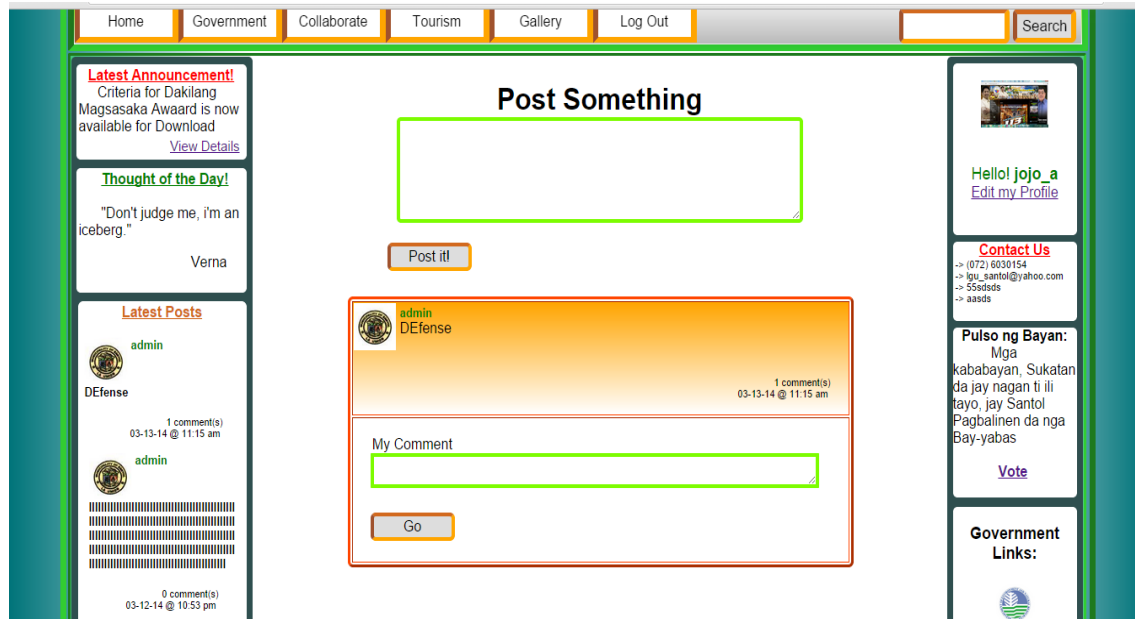


Figure 17. WPMSLU Community Forum

The forum of the developed WPMSLU is presented in figure 17. This is the section where the people can hold conversations in the form of posted messages. The registered users and the administrator can post, edit and delete comments, whereas visitors can only view the thread of the posts and comments.

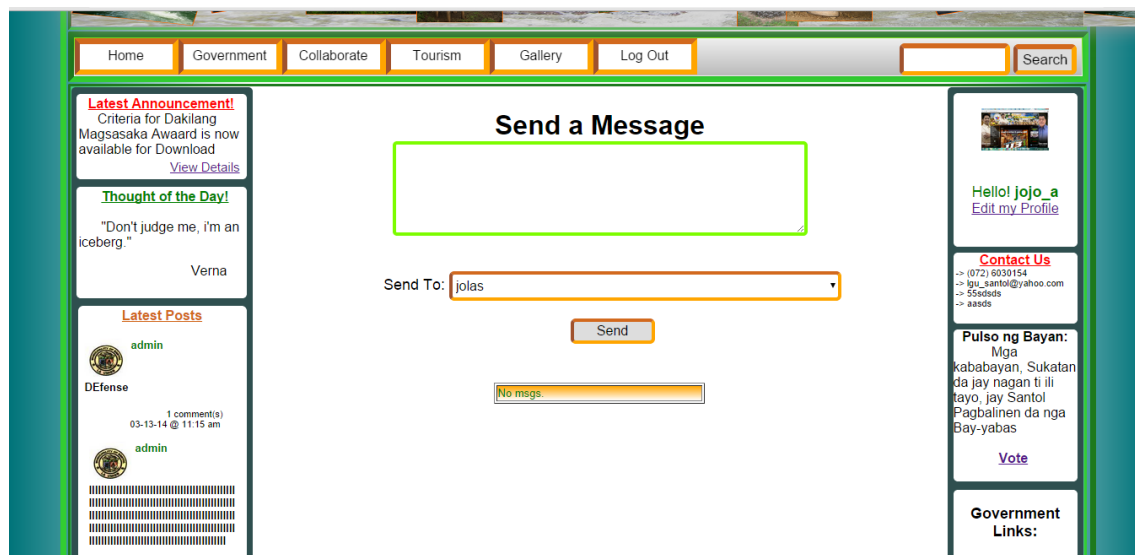


Figure 18. WPMSLU Messaging

Figure 18 presents the messaging of the developed system. Registered users can send message to municipal and barangay officials as well as to the administrator for their queries and suggestions, these messages would first be sent to the administrator for approval. Once approved, the message would then be visible to the recipients.



Figure 19. WPMSLU Products

Figure 19 shows the products page of the developed system. This page displays the different products made and produced by the people of Santol, La Union. It can be accessed by clicking the Products link under the Tourism tab. All the users can access this page.

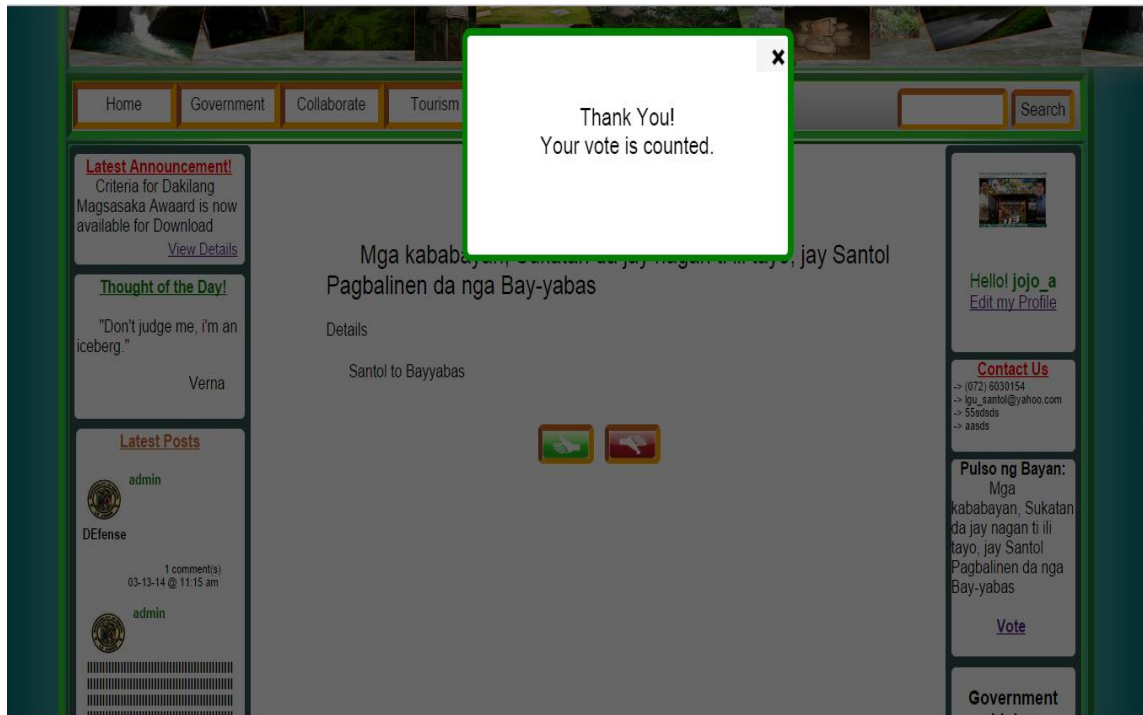


Figure 20. WPMASLU Poll

Figure 20 shows the Poll page of the developed system. This module lets the registered users vote and view the results for the poll opened by the administrator. The module is named as Pulso ng Bayan for it is way to gather the opinion of the public. Visitors can view the results and can create an account to vote.



Figure 21. WPMSLU Awards and Achievements

Awards and Achievements page of the developed system is displayed in Figure 21. The awards are categorized into international awards, regional awards, national awards and local awards. Once a category is clicked, a list of the awards received by the town would be listed. The administrator, registered users, and visitors can access this page.

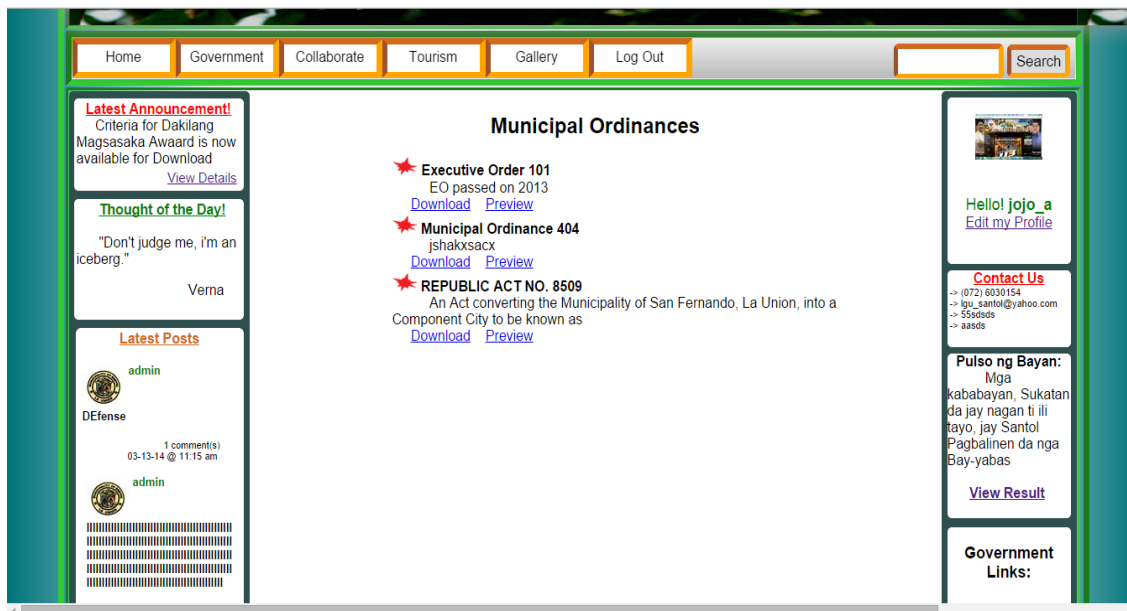


Figure 22. WPMSLU Ordinances

Figure 22 shows the Ordinances of the Municipality of Santol, La Union. This is under the government tab. The full details of the ordinances can be downloaded and previewed. It can be accessed by the administrator, registered users, and visitors.

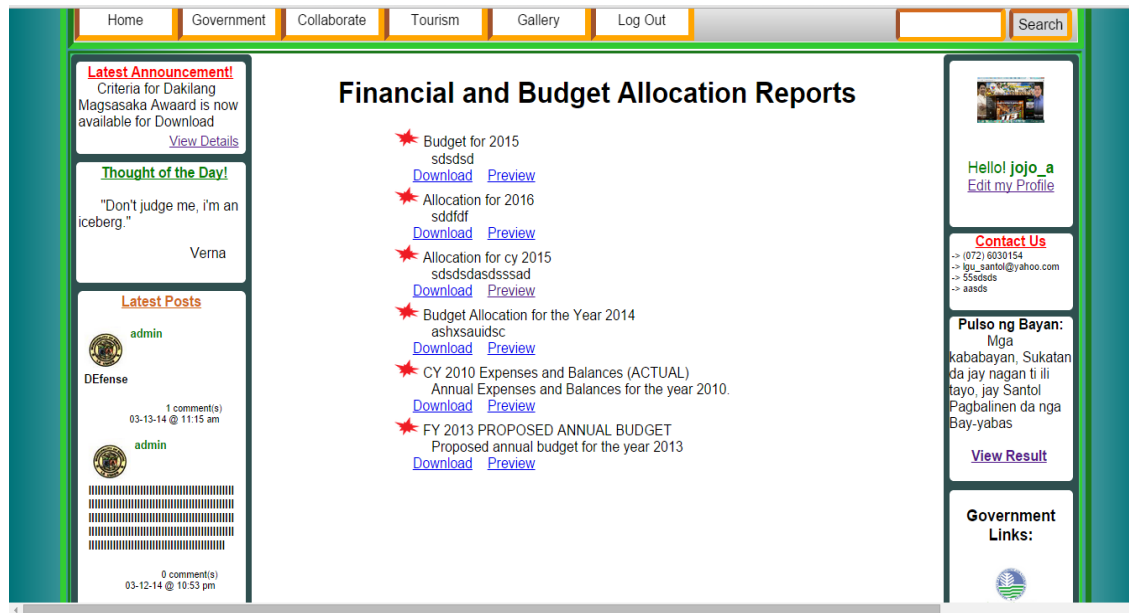


Figure 23. WPSLU Financial Reports

Figure 23 displays Financial and Budget Allocation reports of the developed system. This section can be accessed upon clicking the Financial Reports link under the Government tab. For accuracy, the system administrator can upload the actual copy of the files. The files can be downloaded and previewed.

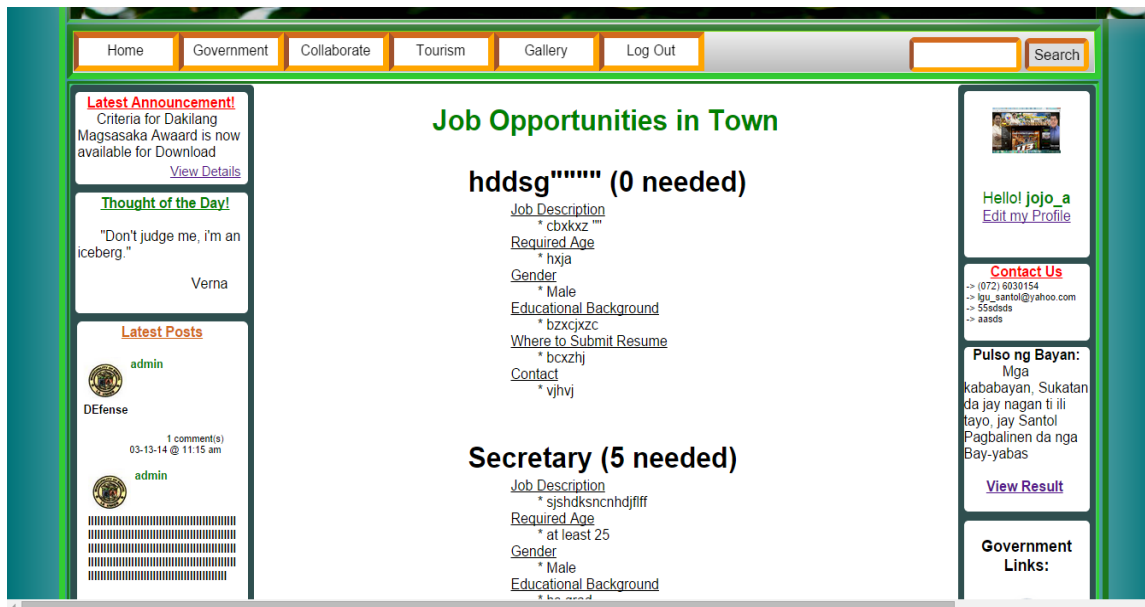


Figure 24. WPMSLU Job Opening

Figure 24 presents the developed WPMSLU Job Opening. This page displays a list of job opportunities as well as requirements for interested applicants such as educational background, contact and other details are provided. Users can view this page by clicking the Job Openings link under the Government tab. Registered users and visitors can access this page and the system administrator can modify the entries in the database.

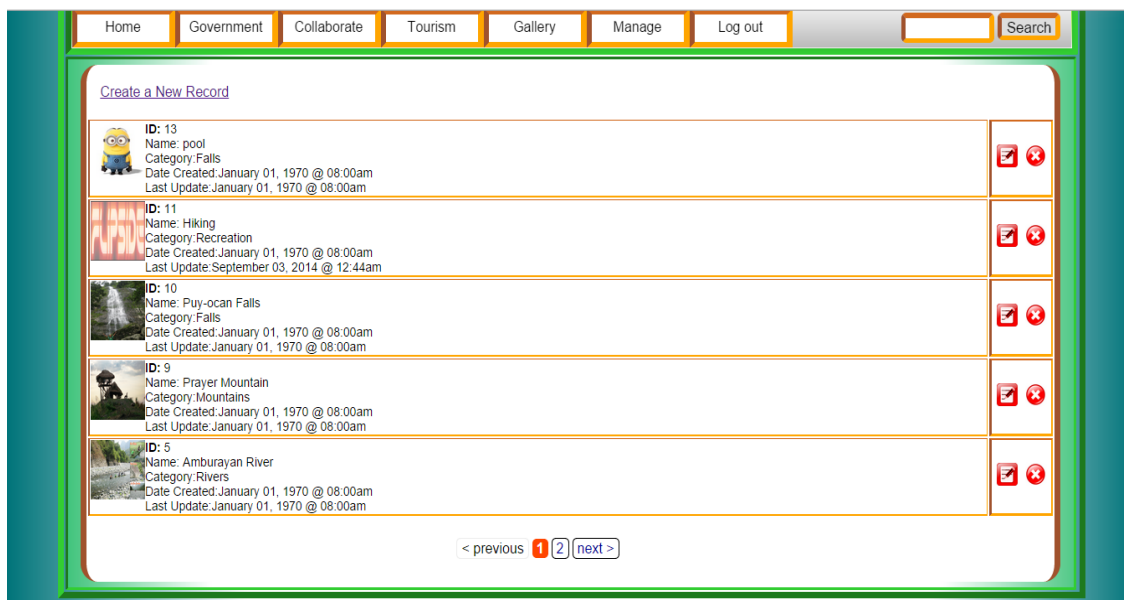


Figure 25. WPMSLU Record Management

Figure 25. shows the record management page of the developed system. It displays the list of entries with their corresponding details. The Administrator can select or search a number of items to appear in the list. Most of the records are displayed this way and only the system administrator can access these pages.

Criteria for Dakilang Magsasaka Award is now available for Download
[View Details](#)

Thought of the Day!
"Don't judge me, i'm an iceberg."
Verna

Latest Posts

admin
DEfense
1 comment(s)
03-13-14 @ 11:15 am

admin
0 comment(s)
03-12-14 @ 10:53 pm
csascscass

Edit pool

Name:
pool

Description:
swing swimming

How to Get There:
asasas

Hello! administrator
[Edit my Profile](#)

Contact Us
-> (072) 6030154
-> lgu_santol@yahoo.com
-> 55sdsds
-> aasds

Pulso ng Bayan:
Mga kababayan, Sukatan da jay nagan ti ili tayo, jay Santol Pagbalinen da nga Bay-yabas

[Vote](#)

Government Links:

Figure 26. WPMSLU Edit a record

The edit page of the developed system is presented in Figure 26. This allows the administrator to update or alter a certain record in the database. The edit page of a record can be accessed by clicking the edit icon in the manage page where the item belongs.

available for Download


[View Details](#)

Thought of the Day!

"Don't judge me, i'm an iceberg."

Verna

Latest Posts




admin

DEfense

1 comment(s)


03-13-14 @ 11:15 am



admin

0 comment(s)

03-12-14 @ 10:53 pm



admin

csascscass

2 comment(s)

03-12-14 @ 05:01 am

Gallery Name:

Description:

Upload a cover photo here:

No file chosen

Hello!

administrator

[Edit my Profile](#)

Contact Us

-> (072) 8030154
-> lgu_santol@yahoo.com
-> 559dsds
-> 3a8ds

Pulso ng Bayan:

Mga
kababayan, Sukatan
da jay nagan ti ili
tayo, jay Santol
Pagbalinen da nga
Bay-yabas

[Vote](#)

Government Links:






Figure 27. WPMSLU Add record

Figure 27 shows the Add Record feature of the developed Web Portal which permits the Administrator to create a new entry for a particular table in the database. Only the Administrator can use this page.