

Dynamic Malware Analysis with Feature Engineering and Feature Learning

Zhaoqi Zhang¹, Panpan Qi¹, Wei Wang¹

¹National University of Singapore

zhaoqi.zhang@u.nus.edu, qipanpan@u.nus.edu, wangwei@comp.nus.edu.sg

Abstract

Dynamic malware analysis executes the program in an isolated environment and monitors its run-time behaviour (e.g. system API calls) for malware detection. This technique has been proven to be effective against various code obfuscation techniques and newly released (“zero-day”) malware. However, existing works typically only consider the API name while ignoring the arguments, or require complex feature engineering operations and expert knowledge to process the arguments. In this paper, we propose a novel and low-cost feature extraction approach, and an effective deep neural network architecture for accurate and fast malware detection. Specifically, the feature representation approach utilizes a feature hashing trick to encode the API call arguments associated with the API name. The deep neural network architecture applies multiple Gated-CNNs (convolutional neural networks) to transform the extracted features of each API call. The outputs are further processed through bidirectional LSTM (long-short term memory networks) to learn the sequential correlation among API calls. Experiments show that our solution outperforms baselines significantly on a large real dataset. Valuable insights about feature engineering and architecture design are derived from the ablation study.

1 Introduction

Cybersecurity imposes substantial economic cost all over the world. A report (CEA 2018) from the United States government estimates that costs by malicious cyber activities in the U.S. economy lay between \$57 billion and \$109 billion in 2016. Malicious software (or malware) is one of the major cybersecurity threats that evolves rapidly. It is reported that more than 120 million new malware samples are being discovered every year (AV-TEST 2017). Therefore, the development of malware detection techniques is urgent and necessary.

Researchers have been working on malware detection for decades. The mainstream solutions include static analysis and dynamic analysis. Static analysis methods scan the binary byte-streams of the software to create signatures, such as printable strings, n-gram, instructions, etc (Kruegel et al. 2005). However, the signature-based static analysis might

be vulnerable to code obfuscation (Rhode, Burnap, and Jones 2018) or inadequate to detect new (“zero-day”) malware (Vinod et al. 2009). In contrast, dynamic analysis algorithms execute each software in an isolated environment (e.g., a sandbox) to collect its run-time behaviour information. By using behaviour information, dynamic analysis exerts a higher detection rate and is more robust than static analysis (Damodaran et al. 2017). In this paper, we focus on dynamic analysis.

Among behaviour information, the system API call sequence is the most popular data source as it captures all the operations (including network access, file manipulation operations, etc.) executed by the software. Each API call in the sequence contains two important parts, the API name and the arguments. Each API may have zero or multiple arguments, each of which is represented as a name-value pair. To process behaviour information, a lot of feature engineering methods are proposed. For example, if we consider the API name as a string, then the most N (e.g., 1000) frequent n -gram features can be extracted ($n = 1, 2, \dots$) from the sequence. However, it is non-trivial to extract the features from the arguments of heterogeneous types, including strings, integers, addresses, etc.

Recently, researchers have applied deep learning models to dynamic analysis. Deep learning models like convolutional neural network (CNN) and recurrent neural network (RNN) can learn features from the sequential data directly without feature engineering. Nonetheless, the data of traditional deep learning applications like computer vision and natural language processing is homogeneous, e.g., images (or text). It is still challenging to process the heterogeneous API arguments using deep learning models. Therefore, most existing approaches ignore the arguments. There are a few approaches (Tian et al. 2010; Fang et al. 2017; Agrawal et al. 2018) leveraging API arguments. However, these approaches either treat all arguments as strings (Tian et al. 2010; Agrawal et al. 2018) or only consider the statistical information of arguments (Ahmed et al. 2009; Tian et al. 2010; Islam et al. 2013). They consequently cannot fully exploit the heterogeneous information from different types of arguments.

In this paper, we propose a novel feature engineering

method and a new deep learning architecture for malware detection. In particular, for different types of arguments, our feature engineering method leverages hashing approaches to extract the heterogeneous features separately. The features extracted from the API name, category, and the arguments, are further concatenated and fed into the deep learning model. We use multiple gated CNN models (Dauphin et al. 2017) to learn abstract lower dimensional features from the high dimensional hash features for each API call. The output from the gated CNN models is processed by a bidirectional LSTM to extract the sequential correlation of all API calls.

Our solution outperforms all baselines with a large margin. Through extensive ablation study, we find that both feature engineering and model architecture design are crucial for achieving high generalization performance.

The main contributions of this paper include:

1. We propose a novel feature representation for system API arguments. The extracted features from our dataset will be released for public access.
2. We devise a deep neural network architecture to process the extracted features, which combines multiple gated CNNs and a bidirectional LSTM. It outperforms all existing solutions with a large margin.
3. We conduct extensive experiments over a large real dataset. Valuable insights about the feature and model architecture are found through ablation study.

The rest of this paper is organized as follows. Section 2 introduces related work on malware detection. Section 3 shows the system of data collection. The methodologies including feature representation and model architecture are covered in Section 4. The experiments are demonstrated in Section 5 and the conclusions follow in Section 6.

2 Related Work

In this section, we review the dynamic malware analysis from the feature engineering and the deep learning perspectives.

2.1 Feature Engineering for API Calls

(Trinius et al. 2009) introduce a feature representation called Malware Instruction Set (MIST). MIST uses several levels of features to represent a system call. The first level represents the category and name of the API call. The following levels are specified manually for each API call to represent their arguments. However, for different APIs, features at the same level may indicate different types of information. The inconsistency imposes challenges to learn patterns using machine learning models.

(Qiao et al. 2013) extend the MIST and propose a representation called Byte-based Behaviour Instruction Set (BBIS). They claim that only the first level (the category and name of an API call) of MIST is effective. Besides, they propose an algorithm CARL to process consecutively repeated API calls.

Statistical features are popular for training machine learning models. Strings from the API call’s name and its argu-

ments are extracted to calculate the frequency and distribution as the features in (Tian et al. 2010; Islam et al. 2010; Islam et al. 2013). (Ahmed et al. 2009) also use statistical features that capture both the spatial and temporal information. Spatial information is extracted from arguments, such as the mean, variance, and entropy. Temporal information is from the n-gram API calls, including the correlation and transformation possibility between two n-gram API calls.

(Salehi, Ghiasi, and Sami 2012) propose a feature representation associating the API calls with their arguments. It concatenates each argument with the name of its API call to form a new sequence. However, this approach leads to an extremely long feature vector and might lose the pattern of API call sequence. (Hansen et al. 2016) propose another two feature representations. These representations consist of first 200 API calls as well as its “argument”. However, this “argument” only indicates whether this API call is connected with the later one, while ignoring the original arguments.

2.2 Deep Learning based Approaches

(David and Netanyahu 2015) treat the sandbox report as an entire text string, and then split all strings by any special character. They count the frequency of each string and use a 20,000-bit vector to represent the top 20,000 frequent ones. Their model is a deep belief network (DBN) which consists of eight layers (from 20,000-sized vectors to 30-sized vectors). Cross-entropy loss is used to train the model. They attain 98.6% accuracy on a small dataset with 600 test samples.

(Pascanu et al. 2015) propose a two-stage approach, a feature learning stage and a classification stage. At the first stage, they use RNNs to predict the next possible API call based on the previous API call sequence. At the classification stage, they freeze the RNNs, and feed the outputs into a max-pooling layer to transform features for classification. They attain 71.71% recall rate at a false positive rate of 0.1% on a dataset with 75,000 samples.

(Kolosnjaji et al. 2016) propose an approach which combines CNN with LSTM. Their approach stacks two CNN layers, and each CNN layer uses a 3-sized kernel to simulate the 3-gram approach. After the CNN, an LSTM with a 100-sized hidden vector is appended to handle the time-series sequence.

The previous papers typically ignore arguments. (Huang and Stokes 2016) use a feature representation with three parts, the presence of runnable code in arguments, the combination of the API call name with one of its arguments (selected manually), and the 3-gram of API call sequence. This feature representation is reduced from 50,000 to 4,000 by a random projection. (Agrawal et al. 2018) propose a feature representation with a one-hot vector from API call name and top N frequent n-gram of the argument strings. The model uses several stacked LSTMs that shows a better performance than (Kolosnjaji et al. 2016). They also claim that multiple LSTMs cannot increase the performance.

3 System Framework

To collect the run-time API calls, we implement the system shown in Figure 1. The system has three parts, PE files

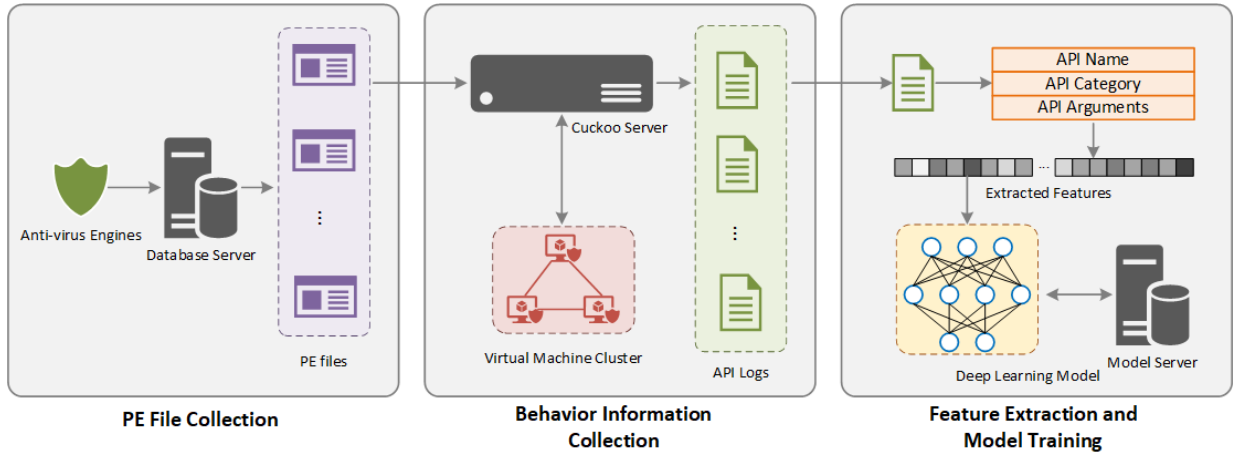


Figure 1: System Architecture

collection, behaviour information collection, and feature extraction and model training.

3.1 PE Files Collection

The workflow of our system starts from the portable executable (PE) files collection. In this paper, we focus on detecting malware in portable executable (PE) file format in Windows systems, which is the most popular malware file format (AV-TEST 2017). This collection part has been implemented by a local anti-virus company. In addition, the company maintains a platform with 12 anti-virus engines to classify the PE files. The classification results are aggregated to get the label of each PE file for model training. Once the model is trained, it will be added into the platform as the 13-th anti-virus engine. After the collection, an execution queue is maintained to submit the PE files for execution. It monitors the storage usage and decides whether to execute more PE files.

3.2 Behaviour Information Collection

Cuckoo¹, an open-source software, is used to run the PE files and gather execution logs. It executes PE files inside virtual machines and uses API hooks to monitor the API call trace (i.e., the behaviour information). Besides, Cuckoo simulates some user actions, such as clicking a button, typing some texts, etc. In our system, we maintain dozens of virtual machines on each server. All virtual machines are installed with a 64-bit Windows 7 system and several daily-use software. We leverage the snapshot feature of the virtual machine to roll it back after execution. After execution, all generated logs are stored locally on the Cuckoo server.

3.3 Feature Extraction and Model Training

The execution logs generated by the sandbox contain detailed runtime information of the PE files, whose size ranges from several KB to hundred GB. We design a feature engineering solution (Section 4.1) that can run in parallel to ex-

tract features from the raw execution logs efficiently. Once the features are extracted, we train our deep learning model (Section 4.2) on a model server with GPUs for malware classification.

4 Methodology

4.1 Feature Engineering

Most previous works (Qiao et al. 2013; Pascanu et al. 2015; Kolosnjaji et al. 2016) neglect the arguments of the API call, and only consider the API name and category. Consequently, some important (discriminative) information is lost (Agrawal et al. 2018). For example, the features of two write operations (API calls) would be exactly the same if the file path argument is ignored. However, the write operation might be benign when the target file is created by the program itself but be malicious if the target file is a system file. A few works (Trinius et al. 2009; Agrawal et al. 2018; Huang and Stokes 2016) that consider the arguments fail to exploit the heterogeneous information from different types of arguments.

We propose to adapt the hash method from (Weinberger et al. 2009) to encode the name, category and arguments of an API separately. As shown in Table 1, our feature representation consists of different types of information. The API name has 8 bins, and the API category has 4 bins. The API arguments part has 90 bins, 16 for the integer arguments and 74 for the string arguments. For the string arguments, several specific types of strings (file path, DLLs, etc.) are processed. Besides, 10 statistical features are extracted from all printable strings. All these features are concatenated to form a 102-dimension feature vector.

API Name and Category Cuckoo sandbox tracks 312 API calls in total which belong to 17 categories. Each API name consists of multiple words with the first letter of each word capitalized, such as “GetFileSize”. We split the API name into words and then process these words by applying the feature hashing trick below. For the API category, since the category typically is a single word, for example, “net-

¹<https://cuckoosandbox.org/>

Table 1: Feature representation overview

Feature Type		Details	Dim
API name	Strings	Internal words hashing trick	8
API category	Strings	Hashing trick	4
API Arguments	Integers	Hashing trick	16
	Strings	Paths	16
		DLLs	8
		Registry keys	12
		Urls	16
		IPs	12
	String statistics	numStrings, avLength, numChars, entropy, numPaths, numDlls, numUrls, numIPs, numRegistryKeys, numMZ	10

work”, we split the word into characters and apply the feature hashing trick. In addition, we compute the MD5 value of the API name, category and arguments to remove any consecutively repeated API calls.

We use feature hashing (Weinberger et al. 2009) in Equation 1 to encode a sequence of strings into a fixed-length vector. The random variable x denotes a sequence of elements, where each element is either a string or a character. M denotes the number of bins, i.e., 8 for API name, and 4 for API category. The value of the i -th bin is calculated by:

$$\phi_i(x) = \sum_{j:h(x_j)=i} \xi(x_j) \quad (1)$$

where h is a hash function that maps an element, e.g., x_j , to a natural number $m \in \{1, \dots, M\}$ as the bin index; ξ is another hash function that maps an element to $\{\pm 1\}$. That is, for each element x_j of x whose bin index $h(x_j)$ is i , we add $\xi(x_j)$ into the bin.

API Arguments As for API arguments, there are only two types of values, namely integers and strings. The individual value of an integer is meaningless. The argument name is required to get the meaning of the value. The same integer value might indicate totally different semantics with different argument names. For example, number 22 with the name “port” is different from the one with the name “size”.

We adapt the feature hashing method (Weinberger et al. 2009) to encode the integer’s argument name as well as its value, as shown in Equation 2. We use the argument name to locate the hash bin. In particular, we use all the arguments whose names’ hash value is i (i.e., $h(x_j^{name}) = i$) to update the i -th bin via summation. For each such argument, we compute the contribution to the bin as shown in Equation 2, where $\xi(x_j^{name})$ is a hash function over the argument name and x_j^{value} is the value of the integer argument. Because integers may distribute sparsely within a range, we normalize the value using the logarithm to squash the range.

$$\phi_i(x) = \sum_{j:h(x_j^{name})=i} \xi(x_j^{name}) \log(|x_j^{value}| + 1) \quad (2)$$

where h and ξ are the same hash functions as in Equation 1.

For strings of API arguments, their values are more complicated than integers. Some strings starting with ‘0x’ contain the address of some objects. And some other may contain the file path, IP address, URL, or plain text. Besides, some API arguments may even contain the content of an entire file. The variety of strings makes it challenging to process them. According to the previous work (Tian et al. 2010; Islam et al. 2010; Islam et al. 2013; Ahmed et al. 2009), the most important strings are the values about file paths, DLLs, registry keys, URLs, and IP addresses. Therefore, we use the feature hashing method in Equation 1 to extract features for these strings.

To capture the hierarchical information contained in the strings, we parse the whole string into several substrings and process them individually. For example, we use “C:\” to identify a file path. For a path like “C:\a\b\c”, four substrings are generated, namely “C:”, “C:\a”, “C:\a\b”, and “C:\a\b\c”. All these substrings are processing by Equation 1. The same processing method is applied for DLLs, registry keys and IPs. The DLLs are strings ending with “.dll”. The registry keys often start with “HKEY_”. IPs are those strings with four numbers (range from 0 to 255) separated by dots. The parsing method is slightly different for URLs. We only generate substrings from the hostname of the URL. For example, for “https://security.ai.cs.org/”, the following substrings will be generated “org”, “cs.org”, “ai.cs.org” and “security.ai.cs.org”. In this way, the domain and organization information will contribute more to the feature representation.

Apart from the above specifics strings, there are lots of other types of strings. Based on the previous work (Ahmed et al. 2009; Tian et al. 2010; Islam et al. 2010), we extract statistical information from all the printable strings. The printable strings consist of characters ranging from 0x20 to 0x7f. Therefore, all the paths, registry keys, URLs, IPs and some other printable strings are included. One of the other types of strings starts with “MZ”, which is often a buffer that contains an entire PE file. Such strings usually occur in malicious PE files such as thread injection (Liu et al. 2011). Therefore, we additionally count the occurrences of “MZ” strings. A 10-dimension vector is used to record the number of strings, their average length, the number of characters, the entropy of characters across all printable strings, and the number of paths, DLLs, URLs, registry keys, IPs and “MZ” strings.

4.2 Model Architecture

We present a deep neural network architecture that leverages the features from the proposed feature engineering step. Figure 2 is an overview of our proposed deep learning model.

Input module After feature engineering, we get the input vector whose size is (N, d) , where N is the length of the API call sequence, and d (102 bits) is the dimension of each extracted API feature. We first normalize the input by a batch normalization layer (Ioffe and Szegedy 2015). This batch normalization layer normalizes the input values by subtracting the batch mean and dividing by the batch standard deviation. It makes sure some dimensions of the feature vector are

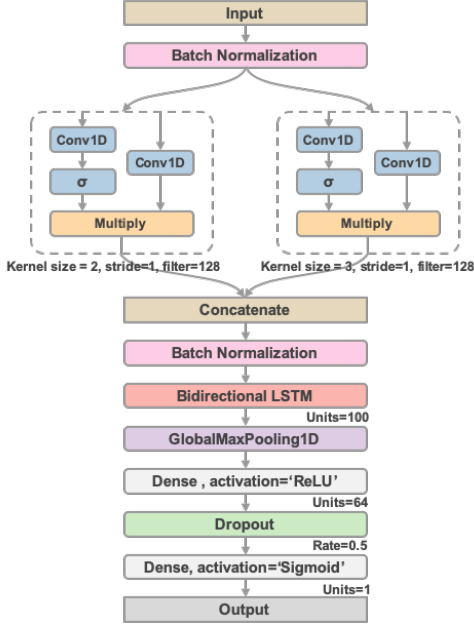


Figure 2: An illustration of the proposed model

not so large to affect the training; it also has a regularization effect, which is validated in the experiments.

Gated-CNNs module Several gated-CNNs (Dauphin et al. 2017) are applied after the input module. Gated-CNNs allows the selection of important and relevant information (Yang et al. 2016) making it competitive with recurrent models on language tasks but consuming less resource and less time.

For each gated CNN, the input is fed into two convolution layers respectively. Let X_A denotes the output of the first convolution layer, and X_B denotes the output of the second one; they are combined by $X_A \otimes \sigma(X_B)$, which involves an element-wise multiplication operation. Here, σ is the sigmoid function $\sigma(x) = \frac{1}{1+e^{-x}}$. $\sigma(X_B)$ is regarded as the gate that controls the information from X_A passed to the next layer in the model.

Following the idea in (Shen et al. 2014), 1-D convolutional filters are used as n-gram detectors. As Figure 2, we use two gated CNNs whose filter size is 2 and 3 respectively. All convolution layers’ filter size is 128, and stride is 1.

Bi-LSTM module All outputs from Gate CNNs are concatenated together. A batch normalization layer is applied to these outputs to reduce overfitting.

We use bidirectional LSTM to learning sequential patterns. The number of units of each LSTM is 100.

LSTM is a recurrent neural network architecture, in which several gates are designed to control the information transmission status so that it is able to capture the long-term context information (Wu and Yan 2017). Bidirectional LSTM is two LSTMs stacking together but with different directional input. Compared to unidirectional LSTM, bidirectional LSTM is able to integrate the information from past

and future states simultaneously. Bidirectional LSTM has been proved effective at malware detection by (Agrawal et al. 2018).

Classification module After learning sequential patterns from Bi-LSTM module, a global max-pooling layer is applied to extract abstract features from the hidden vectors. Instead of using the final activation of the Bi-LSTM, a global max-pooling layer relies on each signal observed throughout the sequence, which helps retain the relevant information learned throughout the sequence.

After the global max-pooling layer, we use a dense layer with units number 64 to reduce the dimension of the intermediate vector to 64. A ReLU activation is applied to this dense layer. Then we use a dropout layer with a rate of 0.5 to reduce overfitting. Finally, a dense layer with units number 1 reduces the dimension to 1. A Sigmoid activation is appended after the dense layer to output the probability.

Our model is supervised with the label associated with each input vector. To measure the loss for training the model, binary cross-entropy function is used as Equation 3.

$$\ell(X, y) = -(y \log(P[Y = 1|X]) + (1-y) \log(P[Y = 0|X])) \quad (3)$$

In addition, the optimization method we take is Adam, and the learning rate is 0.001.

5 Experiments

5.1 Dataset

As described in Section 3.1, 12 commercial anti-virus engines are set up to classify the PE file. We set a PE file as positive if 4 or more engines agree that it is malicious. And if none of the engines classifies it as malware, we set it as negative. For other cases, we think the results are inconclusive and therefore exclude them from our dataset.

Table 2: Summary of the data

Dataset	Positive files	Negative files
April	15931	11417
May	11856	21983

The collected data are archived by the date and we pick two months (April and May) data to conduct our experiments. All these PE files are processed by our system (as shown in Figure 1) to collect the API call sequences. Table 2 is a summary of the data, where the row represents the statistics of the data in a month.

5.2 Model evaluation

In order to investigate the performance improvement, we compare the proposed model with three machine learning-based models and three deep learning-based models.

- (Uppal et al. 2014) extract 3-gram vectors from API call names. Then they use the odds ration to select the most important vectors. SVM is applied as the model.

Table 3: The experimental results

Type	Approach	Arguments	4-fold CV Performance			Test Performance			Inference Time (ms/sample)
			AUC	ACC	Recall	AUC	ACC	Recall	
Machine Learning	Uppal et al. (Uppal et al. 2014)	No	96.1808%	90.8922%	1.3745%	94.0211%	86.0071%	1.6092%	98.5575
	Tian et al. (Tian et al. 2010)	Yes	99.0966%	95.8322%	82.4162%	97.7732%	93.1798%	67.4472%	123.0334
	Fang et al. (Fang et al. 2017)		98.6166%	94.5826%	53.5148%	97.0195%	90.8757%	41.7190%	116.0063
Deep Learning	Pascanu et al. (Pascanu et al. 2015)	No	95.3459%	89.0551%	9.1624%	50.6858%	32.2058%	0.6737%	94.2259
	Kolosnjaji et al. (Kolosnjaji et al. 2016)	Yes	98.8247%	95.3359%	59.4759%	97.5785%	93.3156%	42.4899%	92.1873
	Agrawal et al. (Agrawal et al. 2018)		99.0688%	95.8684%	77.7816%	98.1853%	94.8553%	60.1126%	257.5729
	Proposed Model		99.4640%	96.7637%	88.7535%	98.7123%	95.3328%	71.4831%	129.2115

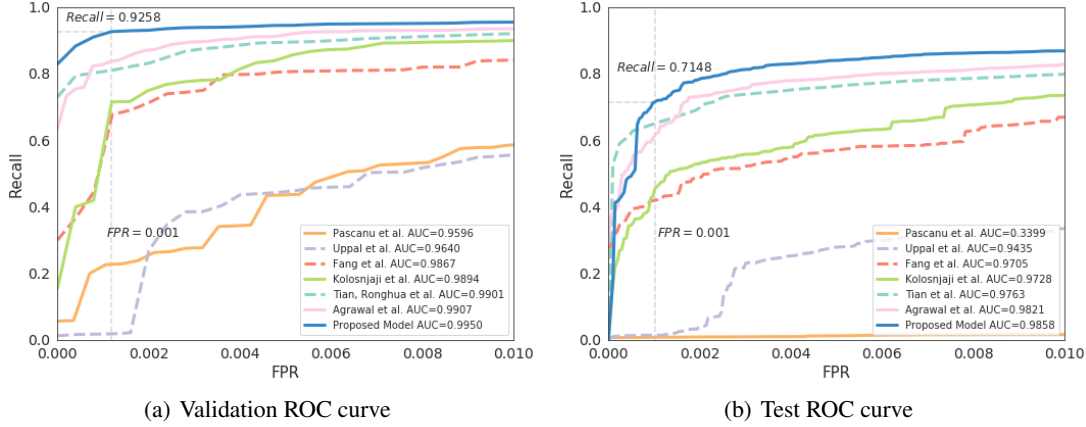


Figure 3: Comparisons of ROC curve of different models

- **(Tian et al. 2010)** use a hash table to indicate the presence of strings. The strings come from both API names and arguments. The generated hash table is then used as features and the classifier is Random Forest.
- **(Fang et al. 2017)** use hashing trick to map the API call names, return value and module name (a part of the arguments) into some fixed-size bins. Then top important features are selected and fed into XGBoost.
- **(Pascanu et al. 2015)** train a language model using RNN which can predict the next API call given the previous API calls. Then the RNN model is freezed and the hidden features are extracted for malware detection. The input of the model is a sequence of d -dimensional one-hot vectors whose elements are all zeros except the position (the element value is 1) for the corresponding API call.
- **(Kolosnjaji et al. 2016)** propose a model which combines stacked CNNs and RNNs. The input is also one-hot vectors for the API call sequence.
- **(Agrawal et al. 2018)** extract one-hot vectors from the API call sequence and frequent n -grams from the API arguments. The model uses several stacked LSTMs.

All the experiments are conducted against our dataset. We use 4-fold cross-validation (or CV) over the April dataset to train the models and do the testing over the May dataset. Considering that new malware is being generated over time, there could be many PE files for new malware in the May dataset. Therefore, the performance indicates the model's capability for detecting unknown malware in a certain degree.

Three metrics are considered: ROC (receiver operating characteristic curve) AUC (Area Under the Curve) score, ACC (accuracy) and Recall when FP (false positive) rate is 0.1%. The recall is defined as the ratio of the correctly detected malware PE files over all malware PE files. The FP rate is the ratio of benign PE files incorrectly identified as malware. Anti-virus products are required to keep a low false alarm rate to avoid disturbing users frequently (Nicholas 2017). A good model should achieve a high recall rate for a fixed low false positive rate. In addition, the inference time per sample, which includes the time for feature processing and model prediction, is also taken into account.

From the experimental results in Table 3, our proposed model achieves the best AUC score, accuracy and recall among all the baseline models at both CV and test dataset.

Figure 3 displays the ROC curve of all models. The dashed curves are the ROCs of those traditional machine learning models, while the solid lines are the ROCs of those deep learning models. The experimental results illustrate that the traditional machine learning approaches and deep learning approaches are comparable. It should be noted that the model (Tian et al. 2010) achieves quite good results by using a basic method to extract the string information. This indicates the importance of strings in feature processing. Therefore, we spend a lot of effort on the feature engineering of string data.

The results also show that models with argument features generally outperform the ones neglecting arguments. The argument features increase the test AUC score of the tradi-

tional machine learning method by 3% and also increased the test AUC score of deep learning by about 1%. Therefore, including API arguments is necessary.

Figure 3 shows a margin between the results on validation and test dataset. Since the training dataset is collected before the testing dataset and new malware PE files are generated over time, the test data is likely to include new malware PE files that some models cannot handle correctly. However, our proposed solution achieves the best performance on the test dataset, which confirms the ability of our model in detecting new and constantly evolving malware.

As for the inference time, models with the argument features take a slightly longer time. However, since the inference time is far less than the time of feature processing, the slightly longer inference time is still acceptable.

5.3 Ablation Study

The proposed model consists of several components that can be flexibly adjusted, e.g., the Gated CNNs, Bi-LSTM and Batch Normalization layers. In order to explore the effects of different configurations, we employ several sets of comparison experiments by fixing other structures and only changing the testing component. These result of these experiments serve as the basis for the decision of our final model structure.

- **Gated CNNs** with three sets experiments, the Gated CNNs only with kernel size 2 (2-GatedCNN), two Gated CNNs with kernel size 2 and 3 (2,3-GatedCNN), three Gated CNNs with kernel size 2, 3 and 4 (2,3,4-GatedCNN).
- **Bi-LSTM** with three sets experiments, the model with none Bi-LSTM, with one Bi-LSTM, and with two Bi-LSTM stacked.
- **Batch normalization layers** with four sets experiments, the model without any batch normalization (BN) layer, with only the first BN layer (after the input), with only the second BN layer (after the Gated CNNs), and with both BN layers.

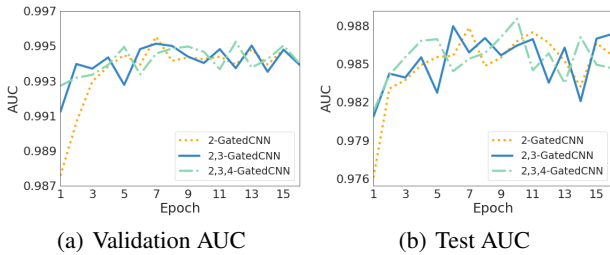


Figure 4: Comparison of AUC with different number of Gated CNNs

Figure 4 depicts the comparisons for different numbers of Gated CNNs. 2-GatedCNN converges slower although the final performance is very close to the other two models. In addition, increasing the number of gated CNN from 2 to 3 does not bring any performance improvement. The

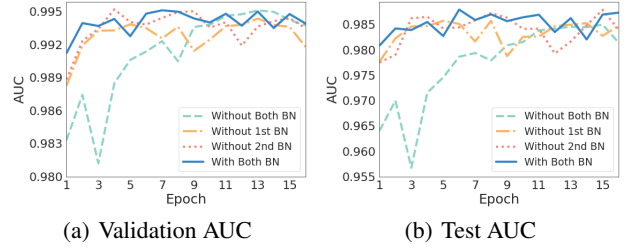


Figure 5: Comparison of AUC with different number of Batch Normalization layers

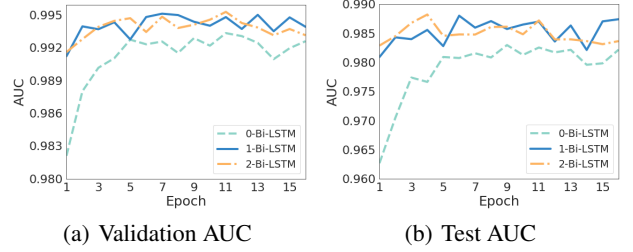


Figure 6: Comparison of AUC with different number of Bi-LSTM

best AUC score of 2-GatedCNN and 2,3-GatedCNN is 98.7964% and 98.8559% respectively. Therefore, we choose 2,3-GatedCNN in our model.

Figure 5 displays the performance with different numbers of batch normalization layers. Although these four curves tend to be closer at later epochs, the curve with both BN layers shows slightly superior performance with the highest AUC score at 98.7964%.

As for various numbers of Bi-LSTM, Figure 6 shows the performance for each configuration. Obviously, in both figures, the curve of 0-Bi-LSTM is below the other two curves by a large margin, which indicates the Bi-LSTM is vital. The other two curves in both figures are continuously staggered, however, 1-Bi-LSTM is slightly better with the highest point reaching 98.7964%. In addition, the computation time of 1-Bi-LSTM is 2 times faster than 2-Bi-LSTM. Thus, we choose 1-Bi-LSTM as the final configuration of the proposed model.

6 Conclusion

In this work, we propose a novel feature engineering method and a new deep learning architecture for malware detection over the API call sequence. Hashing tricks are applied to process the heterogeneous information from API calls, including the name, category and arguments. A homogeneous and low-cost feature representation is extracted. Then, we use multiple gated-CNNs to transform the high dimensional hash features from each API call, and feed the results into a Bi-LSTM to capture the sequential correlations of API calls within the sequence. The experiments show that our approach outperforms all baselines. Ablation study over multi-

ple architecture variations verify our architecture design decisions.

References

- [Agrawal et al. 2018] Agrawal, R.; Stokes, J. W.; Marinescu, M.; and Selvaraj, K. 2018. Neural sequential malware detection with parameters. In *2018 IEEE ICASSP*, 2656–2660. IEEE.
- [Ahmed et al. 2009] Ahmed, F.; Hameed, H.; Shafiq, M. Z.; and Farooq, M. 2009. Using spatio-temporal information in api calls with machine learning algorithms for malware detection. In *Proceedings of the 2nd ACM workshop on Security and artificial intelligence*, 55–62. ACM.
- [AV-TEST 2017] AV-TEST. 2017. Security Report 2017/18. https://www.av-test.org/fileadmin/pdf/security_report/AV-TEST_Security_Report_2017-2018.pdf.
- [CEA 2018] CEA. 2018. The Cost of Malicious Cyber Activity to the U.S. Economy. <https://www.whitehouse.gov/wp-content/uploads/2018/03/The-Cost-of-Malicious-Cyber-Activity-to-the-U.S.-Economy.pdf>.
- [Damodaran et al. 2017] Damodaran, A.; Di Troia, F.; Visaggio, C. A.; Austin, T. H.; and Stamp, M. 2017. A comparison of static, dynamic, and hybrid analysis for malware detection. *Journal of Computer Virology and Hacking Techniques* 13(1):1–12.
- [Dauphin et al. 2017] Dauphin, Y. N.; Fan, A.; Auli, M.; and Grangier, D. 2017. Language modeling with gated convolutional networks. In *Proceedings of the 34th International Conference on Machine Learning-Volume 70*, 933–941. JMLR. org.
- [David and Netanyahu 2015] David, O. E., and Netanyahu, N. S. 2015. Deepsign: Deep learning for automatic malware signature generation and classification. In *2015 IJCNN*, 1–8. IEEE.
- [Fang et al. 2017] Fang, Y.; Yu, B.; Tang, Y.; Liu, L.; Lu, Z.; Wang, Y.; and Yang, Q. 2017. A new malware classification approach based on malware dynamic analysis. In *Australasian Conference on Information Security and Privacy*, 173–189. Springer.
- [Hansen et al. 2016] Hansen, S. S.; Larsen, T. M. T.; Stevanovic, M.; and Pedersen, J. M. 2016. An approach for detection and family classification of malware based on behavioral analysis. In *2016 ICNC*, 1–5. IEEE.
- [Huang and Stokes 2016] Huang, W., and Stokes, J. W. 2016. Mtnet: a multi-task neural network for dynamic malware classification. In *International Conference on Detection of Intrusions and Malware, and Vulnerability Assessment*, 399–418. Springer.
- [Ioffe and Szegedy 2015] Ioffe, S., and Szegedy, C. 2015. Batch normalization: Accelerating deep network training by reducing internal covariate shift. *arXiv preprint arXiv:1502.03167*.
- [Islam et al. 2010] Islam, R.; Tian, R.; Batten, L.; and Versteeg, S. 2010. Classification of malware based on string and function feature selection. In *2010 Second Cybercrime and Trustworthy Computing Workshop*, 9–17. IEEE.
- [Islam et al. 2013] Islam, R.; Tian, R.; Batten, L. M.; and Versteeg, S. 2013. Classification of malware based on integrated static and dynamic features. *Journal of Network and Computer Applications* 36(2):646–656.
- [Kolosnjaji et al. 2016] Kolosnjaji, B.; Zarras, A.; Webster, G.; and Eckert, C. 2016. Deep learning for classification of malware system call sequences. In *Australasian Joint Conference on Artificial Intelligence*, 137–149. Springer.
- [Kruegel et al. 2005] Kruegel, C.; Kirda, E.; Mutz, D.; Robertson, W.; and Vigna, G. 2005. Polymorphic worm detection using structural information of executables. In *International Workshop on Recent Advances in Intrusion Detection*, 207–226. Springer.
- [Liu et al. 2011] Liu, W.; Ren, P.; Liu, K.; and Duan, H.-x. 2011. Behavior-based malware analysis and detection. In *2011 First International Workshop on Complexity and Data Mining*, 39–42. IEEE.
- [Nicholas 2017] Nicholas, C. 2017. Malware Analysis in the Large vs. Malware Analysis in the Small.
- [Pascanu et al. 2015] Pascanu, R.; Stokes, J. W.; Sanossian, H.; Marinescu, M.; and Thomas, A. 2015. Malware classification with recurrent networks. In *2015 IEEE ICASSP*, 1916–1920. IEEE.
- [Qiao et al. 2013] Qiao, Y.; Yang, Y.; Ji, L.; and He, J. 2013. Analyzing malware by abstracting the frequent itemsets in api call sequences. In *2013 12th IEEE International Conference on Trust, Security and Privacy in Computing and Communications*, 265–270. IEEE.
- [Rhode, Burnap, and Jones 2018] Rhode, M.; Burnap, P.; and Jones, K. 2018. Early-stage malware prediction using recurrent neural networks. *computers & security* 77:578–594.
- [Salehi, Ghiasi, and Sami 2012] Salehi, Z.; Ghiasi, M.; and Sami, A. 2012. A miner for malware detection based on api function calls and their arguments. In *The 16th CSI International Symposium on Artificial Intelligence and Signal Processing (AISP 2012)*, 563–568. IEEE.
- [Shen et al. 2014] Shen, Y.; He, X.; Gao, J.; Deng, L.; and Mesnil, G. 2014. A latent semantic model with convolutional-pooling structure for information retrieval. In *Proceedings of the 23rd ACM CIKM*, 101–110. ACM.
- [Tian et al. 2010] Tian, R.; Islam, R.; Batten, L.; and Versteeg, S. 2010. Differentiating malware from cleanware using behavioural analysis. In *2010 5th international conference on malicious and unwanted software*, 23–30. IEEE.
- [Trinius et al. 2009] Trinius, P.; Willems, C.; Holz, T.; and Rieck, K. 2009. A malware instruction set for behavior-based analysis.
- [Uppal et al. 2014] Uppal, D.; Sinha, R.; Mehra, V.; and Jain, V. 2014. Malware detection and classification based on extraction of api sequences. In *2014 ICACCI*, 2337–2342. IEEE.
- [Vinod et al. 2009] Vinod, P.; Jaipur, R.; Laxmi, V.; and Gaur, M. 2009. Survey on malware detection methods. In *Proceedings of the 3rd Hackers Workshop on computer and internet security (IITKHACK09)*, 74–79.

- [Weinberger et al. 2009] Weinberger, K.; Dasgupta, A.; Attenberg, J.; Langford, J.; and Smola, A. 2009. Feature hashing for large scale multitask learning. *arXiv preprint arXiv:0902.2206*.
- [Wu and Yan 2017] Wu, C., and Yan, M. 2017. Session-aware information embedding for e-commerce product recommendation. In *Proceedings of the 2017 ACM CIKM*, 2379–2382. ACM.
- [Yang et al. 2016] Yang, L.; Ai, Q.; Guo, J.; and Croft, W. B. 2016. anmm: Ranking short answer texts with attention-based neural matching model. In *Proceedings of the 25th ACM CIKM*, 287–296. ACM.