

F

E

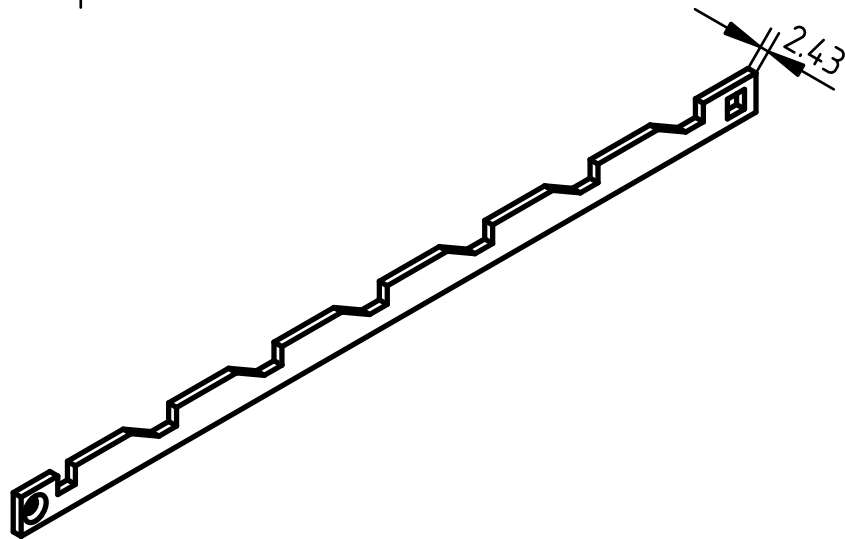
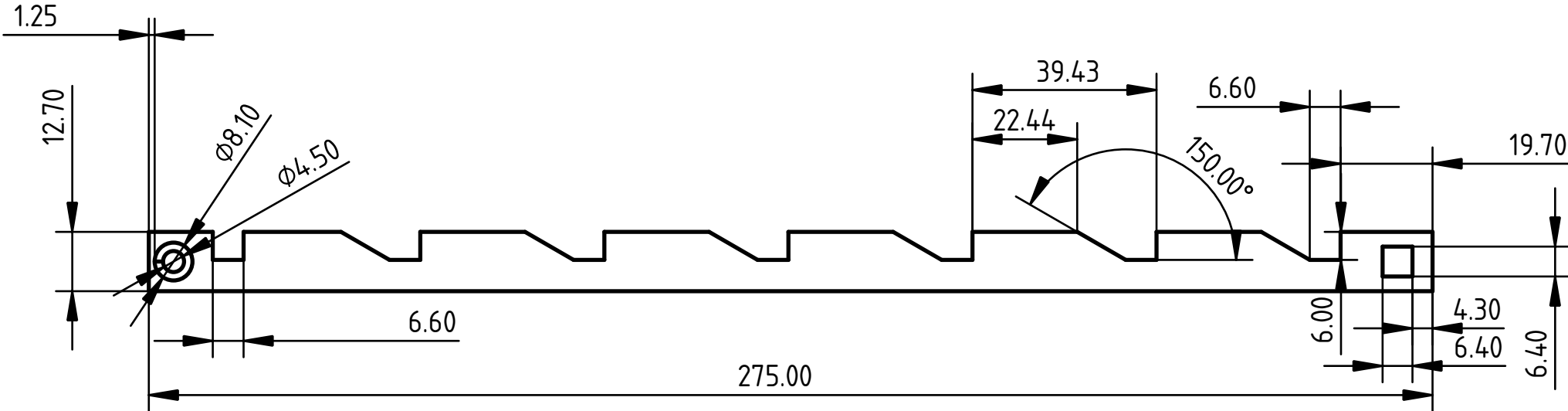
D

C

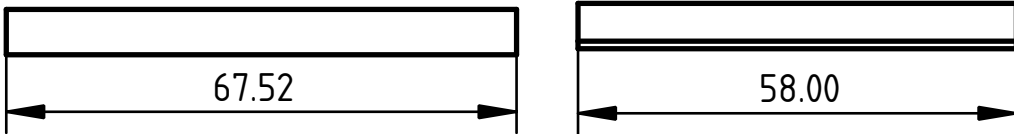
B


A

Diameters described are for a countersunk hole for an M4 screw.  
Left Telescoping bar is identical, except for the screw hole, which is mirrored.



Contained here are the lengths to cut a piece of 6mm bar stock to form the locking pin and pad crosspin



DESIGNED BY: Daniel Menendez		Machining Guide Right arm, locking pin, crosspin		G	—
DATE: 02/26/2024				F	—
SIZE A4				E	—
				D	—
SCALE 4:5	WEIGHT (kg) --	DRAWING NUMBER 0001		C	—
		SHEET 1 of 1		B	—
This drawing is our property; it can't be reproduced or communicated without our written consent.				A	—