

EMPLOYEE ATTRITON DASHBOARD

Total Employee Attrition Rate

11.9%

Maternity Dept. Attrition Rate

49.2%

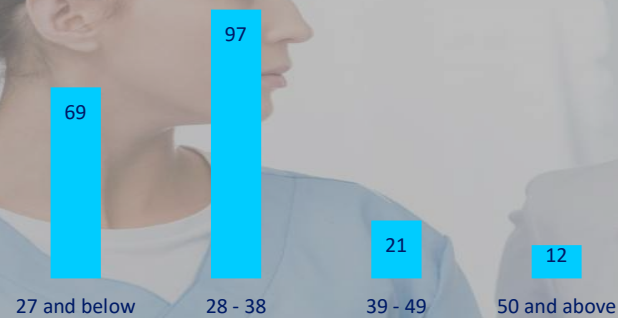
Cardiology Dept. Attrition Rate

37.2%

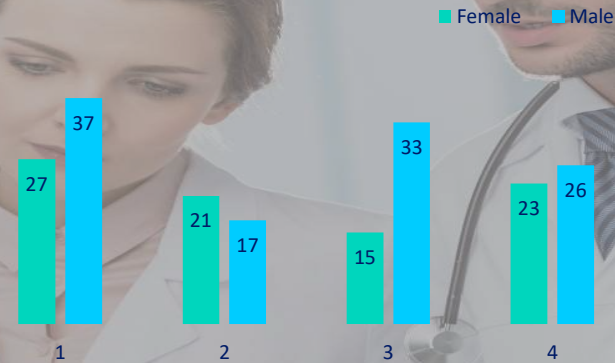
Neurology Dept. Attrition Rate

13.6%

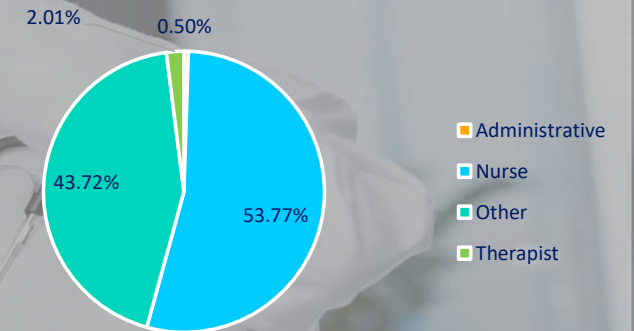
Attrition By Age Groups



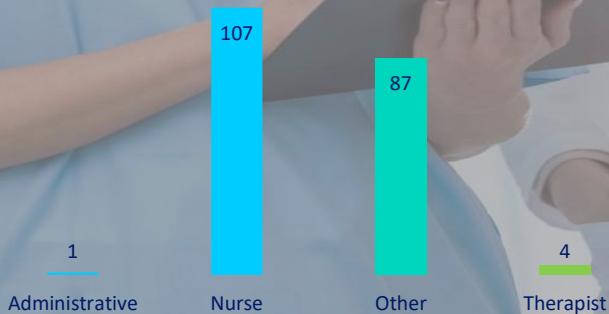
Environment Satisfaction Level



Attrition By Job Roles



Which Job Role did the Most Overtime?



Attrition By Education Field



Employees per Department that Studied Life Sciences

