



GAMEDNA

INSTALLER

Contents

1. License.....	3
2. Introduction	4
3. Getting started.....	5
4. Third Party Licenses	7

1. License

Copyright © 2017 gameDNA Ltd. All rights reserved.

gameDNA grants you a non-exclusive, non-transferable, non-sublicensable license for a single User to use, display, and perform the gameDNA installer plugin for Unreal® Engine 4. You are not allowed to modify and redistribute this software.

2. Introduction

gameDNA installer is an automatic SDK downloader and installer for gameDNA's plugins. No more downloading SDKs and creating packages on your own! Just one click and it will do everything for you!

FEATURES:

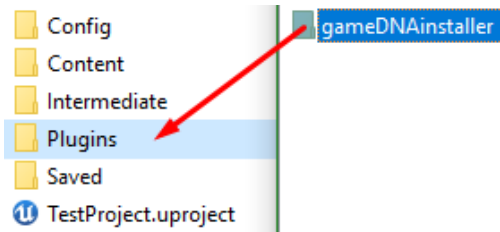
- Automatic SDK downloader and installer
- Updating SDK from the cloud
- No more downloading and creating packages on your own
- Just one click and it will do everything for you
- Out-of-the-box for Windows, macOS, and Linux

Current plugin version: 1.1.0

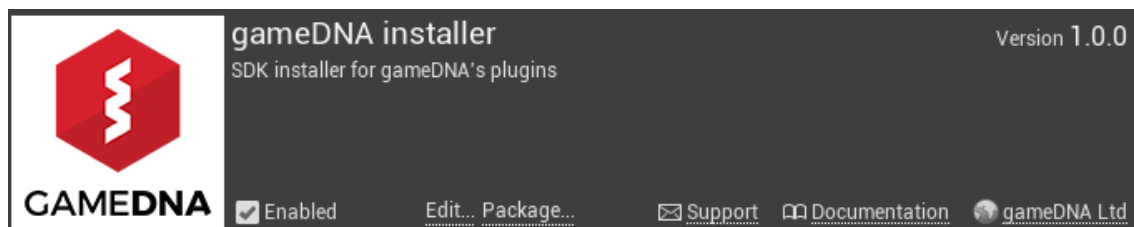
Support: support@gamednastudio.com

3. Getting started

1. Unpack the plugin archive to the *Plugins* folder in your UE4 project folder or *Engine/Plugins/Marketplace* and start the editor.



2. Enable *gameDNA installer* in *Edit -> Plugins -> Misc -> gameDNA installer*.



3. Go to *Edit -> gameDNA* or click on the *gameDNA* icon on the toolbar in the *Level Editor*.



4. Android configuration:
 - a) Go to *Project Settings -> Platforms -> Android* and change *Minimum SDK Version* to 16 and *Target SDK Version* to 25.
 - b) Go to *Project Settings -> Platforms -> Android SDK* and change *SDK API Level* to *latest* and *NDK API Level* to *android-19*.
 - c) Go to the *NVIDIA CodeWorks* installation path and run *Android SDK Manager*.


You can find it typically in:

- Windows: C:/NVPACK/android-sdk-windows/tools/android.bat
- macOS: /Users/[username]/NVPACK/android-sdk-macosx/tools/android

Install or update the following libraries:

- Android 7.1.1 (API 25) SDK Platform
- Android Support Repository
- Android Support Library
- Google Play Services
- Google Repository

5. Now, the *gameDNA installer* main window is visible and you can install or update SDKs for installed plugins in the engine and/or a project. Relax and enjoy. That's all!



6. If you experience the infamous "64k methods" error, you should download and install the free **MultiDex** plugin:
- GitHub: <https://github.com/gameDNAstudio/MultiDex>
 - Marketplace: <https://www.unrealengine.com/marketplace/multidex>
7. If you have any antivirus software installed on your computer, please add the following file to the whitelist:
[PLUGIN_FOLDER]/Extras/Core/gameDNAinstaller.exe. The file is 100% safe but is not present in antivirus databases so it can be reported as a Trojan by some programs.

4. Third Party Licenses

SharpCompress License

The MIT License (MIT)

Copyright (c) 2014 Adam Hathcock

Permission is hereby granted, free of charge, to any person obtaining a copy of this software and associated documentation files (the "Software"), to deal in the Software without restriction, including without limitation the rights to use, copy, modify, merge, publish, distribute, sublicense, and/or sell copies of the Software, and to permit persons to whom the Software is furnished to do so, subject to the following conditions:

The above copyright notice and this permission notice shall be included in all copies or substantial portions of the Software.

THE SOFTWARE IS PROVIDED "AS IS", WITHOUT WARRANTY OF ANY KIND, EXPRESS OR IMPLIED, INCLUDING BUT NOT LIMITED TO THE WARRANTIES OF MERCHANTABILITY, FITNESS FOR A PARTICULAR PURPOSE AND NONINFRINGEMENT. IN NO EVENT SHALL THE AUTHORS OR COPYRIGHT HOLDERS BE LIABLE FOR ANY CLAIM, DAMAGES OR OTHER LIABILITY, WHETHER IN AN ACTION OF CONTRACT, TORT OR OTHERWISE, ARISING FROM, OUT OF OR IN CONNECTION WITH THE SOFTWARE OR THE USE OR OTHER DEALINGS IN THE SOFTWARE.