




































































# Atliq Hardware - Sales View

region	All
market	All
division	All

Note: All Values are in USD

Customer	NS2019	NS2020	NS2021	21 vs 20
Acclaimed Stores	1.42M	2.89M	10.92M	 378.1%
All-Out		0.16M	0.81M	 495.7%
Amazon	12.17M	37.51M	82.09M	 218.9%
Argos (Sainsbury's)	0.35M	0.74M	2.27M	 306.0%
Atlas Stores	0.18M	0.67M	3.17M	 470.3%
Atliq e Store	7.18M	23.67M	52.98M	 223.8%
AtliQ Exclusive	9.58M	17.68M	61.12M	 345.8%
BestBuy	0.85M	1.77M	6.31M	 356.1%
Boulangier	0.24M	0.83M	4.07M	 492.9%
Chip 7	0.60M	1.32M	5.51M	 416.1%
Chiptec		0.42M	3.02M	 722.0%
Control	0.91M	2.20M	7.67M	 349.2%
Coolblue	0.46M	1.18M	4.25M	 360.0%
Costco	1.14M	2.75M	9.29M	 337.4%
Croma	1.67M	2.47M	7.55M	 305.1%
Currys (Dixons Carphone)	0.29M	0.76M	1.87M	 246.9%
Digimarket	0.80M	1.72M	4.14M	 241.1%
Ebay	2.61M	6.27M	15.17M	 242.2%
Electricalsara Stores	0.12M	0.65M	1.85M	 286.0%
Electricalsbea Stores		0.14M	0.72M	 504.6%
Electricalslance Stores	0.10M	0.75M	2.35M	 313.3%
Electricalslytical	1.80M	2.61M	11.94M	 457.5%
Electricalsocity	2.34M	3.46M	12.42M	 358.8%
Electricalsquipo Stores	0.18M	0.68M	3.64M	 535.3%
Elite	0.42M	0.83M	4.13M	 495.5%
Elkj�p	0.46M	1.32M	5.16M	 391.9%
Epic Stores	0.41M	0.94M	4.19M	 446.1%
Euronics	0.36M	0.88M	3.90M	 444.7%
Expert	0.79M	1.77M	6.43M	 364.0%
Expression	1.65M	2.99M	9.82M	 328.2%
Ezone	1.53M	2.02M	7.92M	 391.6%
Flawless Stores	0.07M	0.46M	1.81M	 396.3%
Flipkart	2.94M	8.35M	19.29M	 231.0%
Fnac-Darty	0.54M	0.82M	2.87M	 349.8%
Forward Stores	0.56M	1.50M	4.07M	 272.0%
Girias	1.55M	2.07M	8.67M	 419.3%
Info Stores	0.07M	0.48M	1.84M	 384.1%
Insight	0.42M	1.01M	2.76M	 271.8%
Integration Stores		0.16M	1.44M	 887.2%
Leader	4.68M	5.97M	18.80M	 314.8%
Logic Stores	0.17M	0.93M	4.81M	 515.2%
Lotus	1.48M	2.11M	8.09M	 382.6%
Neptune	0.99M	3.42M	16.11M	 471.5%

## Atliq Hardware - Sales View

Nomad Stores	0.53M	1.63M	4.02M		246.9%
Notebillig	0.25M	0.39M	1.12M		287.4%
Nova		0.01M	0.35M		2664.9%
Novus	1.87M	3.73M	9.85M		264.2%
Otto	0.26M	0.40M	1.20M		298.6%
Premium Stores	0.46M	1.10M	3.88M		353.1%
Propel	1.59M	2.46M	10.83M		440.6%
Radio Popular	0.51M	1.45M	5.27M		362.6%
Radio Shack	0.81M	1.75M	5.44M		311.5%
Reliance Digital	1.62M	2.57M	9.73M		377.9%
Relief	0.39M	1.01M	4.06M		403.6%
Sage	4.83M	6.44M	20.70M		321.5%
Saturn	0.23M	0.38M	1.19M		310.5%
Sorefoz	0.55M	1.07M	4.66M		433.6%
Sound	0.56M	1.67M	4.36M		260.3%
Staples	1.24M	2.85M	8.75M		307.0%
Surface Stores	0.09M	0.53M	2.12M		398.8%
Synthetic	1.89M	4.42M	12.19M		276.0%
Taobao	0.22M	1.33M	3.30M		248.7%
UniEuro	0.60M	1.61M	7.35M		457.0%
Vijay Sales	1.73M	2.15M	8.53M		397.8%
Viveks	1.55M	2.24M	7.78M		348.1%
walmart	1.26M	2.63M	9.73M		370.4%
Zone	0.34M	1.56M	5.26M		336.2%
<b>Grand Total</b>	<b>87.48M</b>	<b>196.69M</b>	<b>598.88M</b>		<b>304.5%</b>