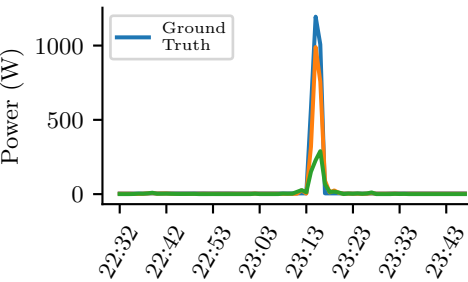
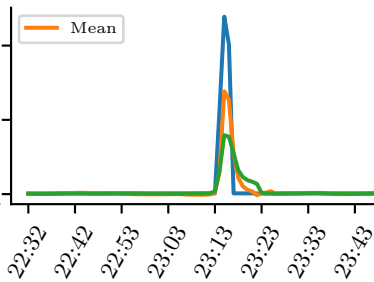


Homo S2P DE  
MAE = 11.17, ECE = 0.44



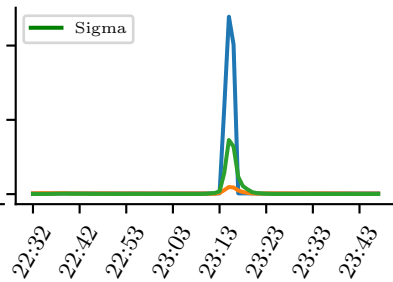
(a)

Homo LSTM BS  
MAE = 14.80, ECE = 0.12



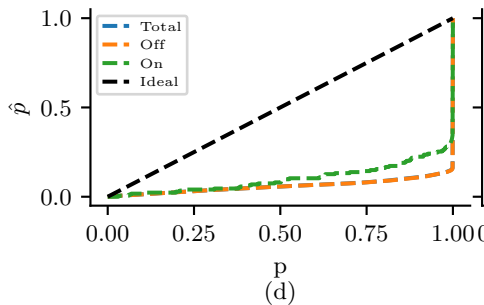
(b)

Hetero S2P NN  
MAE = 12.46, ECE = 0.03



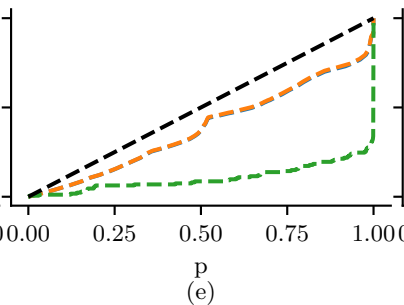
(c)

On ECE = 0.3990  
Off ECE = 0.4403



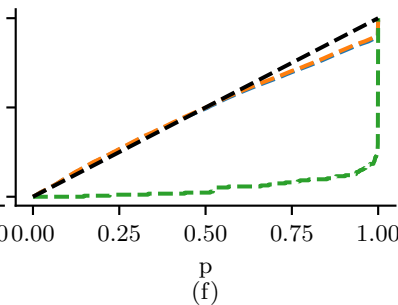
(d)

On ECE = 0.3957  
Off ECE = 0.1147



(e)

On ECE = 0.4492  
Off ECE = 0.0286



(f)