

PREDICTING HOUSE PRICES USING MACHINE LEARNING

SUBMITTED BY,
C.VIGNESH
III RD YR, CSE
R.V.S COLLEGE OF ENGINEERING





CONTENT



01

OBJECTIVE

02

INTRODUCTION

03

DATA COLLECTION

04

DATA PREPROCESSING

05

FEATURE ENGINEERING

06

MODEL SELECTION AND DEVELOPMENT

07

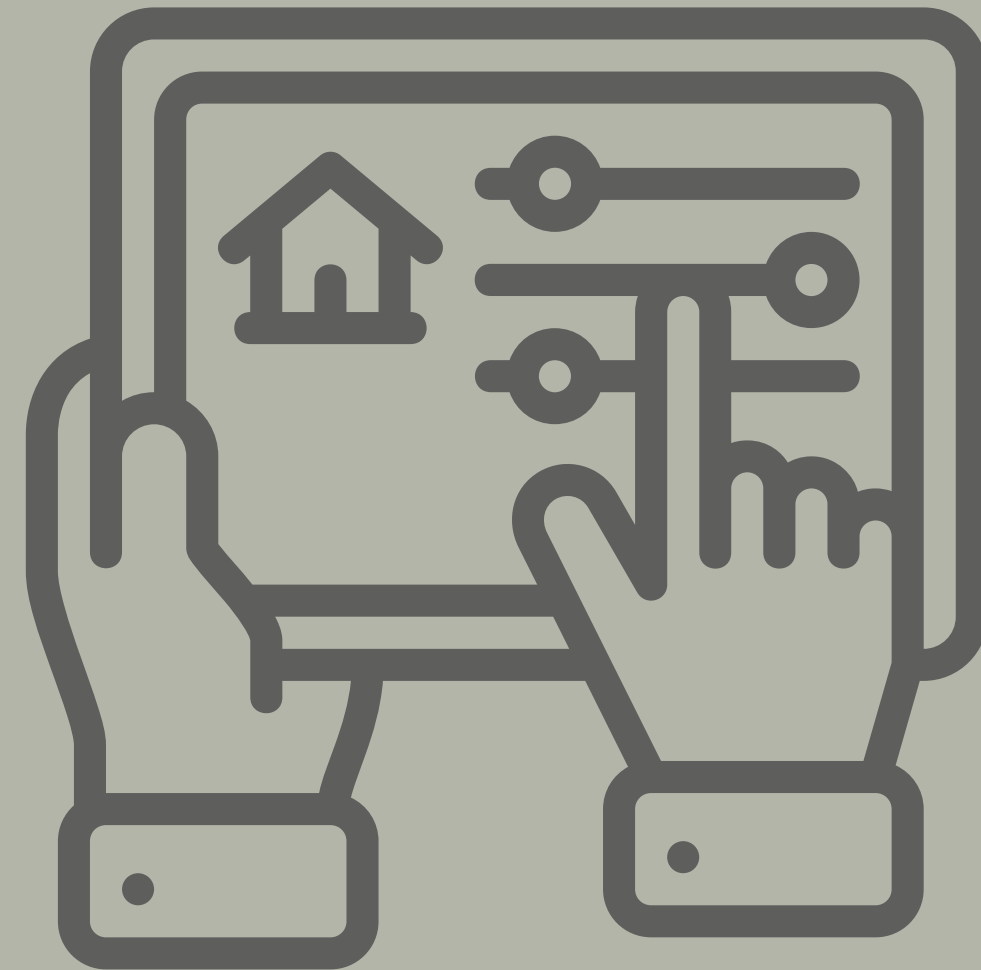
FUTURE ENHANCEMENTS

08

CONCLUSION

OBJECTIVE

This project aims to develop and deploy machine learning models that can accurately estimate the prices of residential properties based on a set of relevant input.

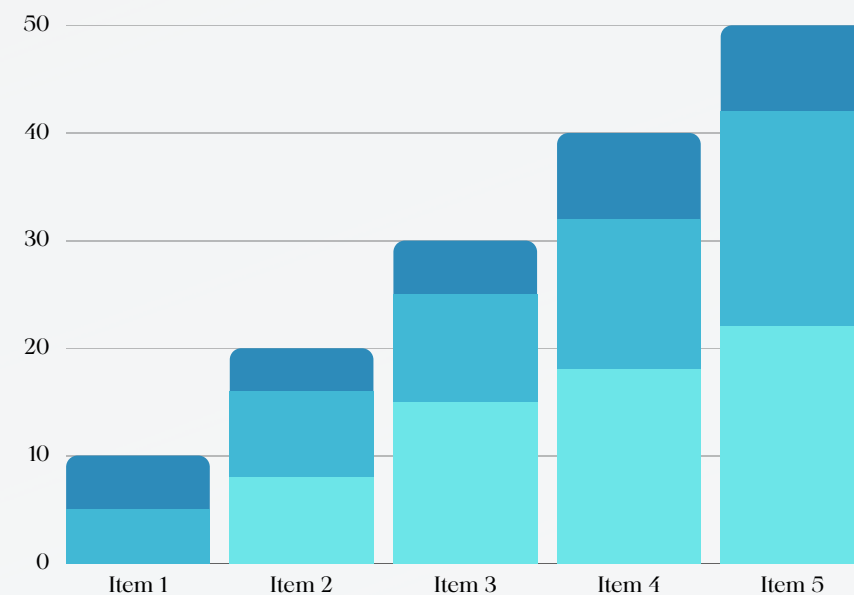




INTRODUCTION

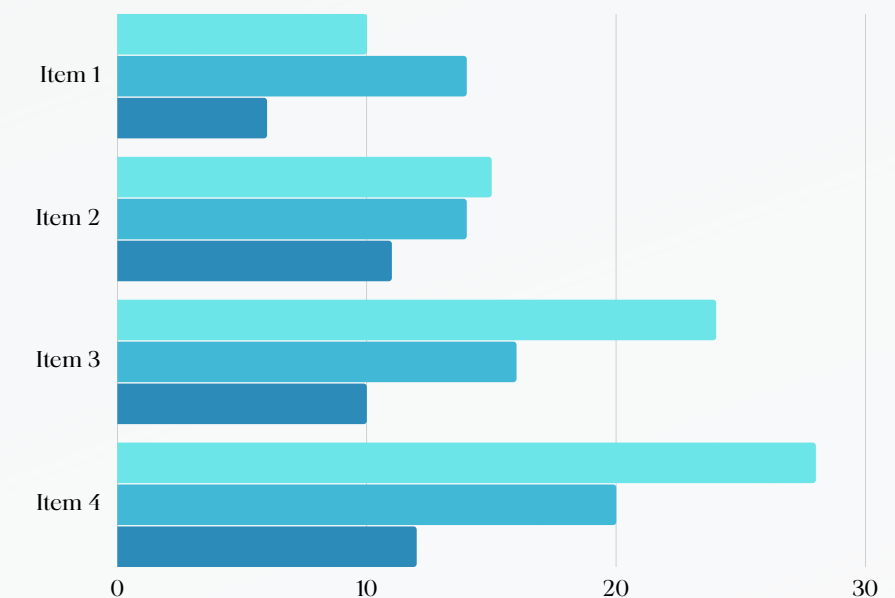
The real estate industry has always been highly dynamic and influenced by various factors. Predicting house prices accurately is essential for homeowners, buyers, and real estate professionals to make informed decisions. This project uses machine-learning techniques to address these channels.

DATA COLLECTION



When it comes to predicting house prices using machine learning, data collection is a critical step. The more relevant and high-quality data you have, the better your predictions will be. This means that you need to carefully consider what types of data you collect and where you get it from. should ensure whther the dataset is comprehensive and well-structured.

Some examples of data sources for predicting house prices include real estate websites, government databases, and property management companies. However, it's not enough to just collect data from these sources. You also need to ensure that the data is accurate, up-to-date, and complete. This can involve cleaning the data, removing outliers, and filling in missing values.



DATA PREPROCESSING

Data Cleaning

Clean the dataset by addressing inconsistencies, typographical errors, and formatting issues in the data. Standardize categorical data labels to ensure consistency.

Data Splitting

Divide the preprocessed data into training and testing datasets. Common splits include 70% for training and 30% for testing. Ensure that the split is random and stratified, especially if dealing with imbalanced datasets.

Data Transformation

Apply any necessary data transformations, such as log transformations, to achieve a more normal distribution of target variables if required.



FEATURE ENGINEERING

Feature engineering is a crucial step in building accurate machine learning models for predicting house prices. It involves selecting and transforming relevant variables, or features, from the raw data to create new variables that are more informative for the model.

For example, one common feature engineering technique is creating interaction terms between two or more variables. This can help capture nonlinear relationships between variables that may not be apparent in the raw data. Another technique is scaling variables to ensure that they have similar ranges, which can prevent certain features from dominating the model's predictions.






MODEL SELECTION

When it comes to selecting a machine learning model for predicting house prices, there are many options to choose from. Linear regression is a popular choice because of its simplicity and interpretability. However, it may not capture complex relationships between features. Decision trees and random forests are more flexible and can handle non-linear relationships, but may be prone to overfitting. Support vector machines (SVMs) are powerful models that can handle high-dimensional data, but may be computationally expensive. Neural networks are also a popular choice due to their ability to learn complex patterns, but may require large amounts of data and computational resources.

To choose the best model for a given dataset, it is important to consider factors such as the size and quality of the data, the complexity of the problem, and the trade-off between accuracy and interpretability. Cross-validation techniques can be used to evaluate different models and select the best one based on performance metrics such as mean squared error or R-squared.



MODEL DEVELOPMENT

Here are three ordered steps for model development in predicting house prices using machine learning:

The first step in model development is to split the preprocessed dataset into two subsets: a training set and a testing set. A common split is 70% for training and 30% for testing. This division allows you to train the model on one portion of the data and evaluate its performance on unseen data. Ensure the split is random and, if needed, stratified to maintain the distribution of target values in both sets.

DATA SPLITTING

With the training dataset in hand, it's time to select and train the machine learning model. Choose an appropriate regression algorithm based on your project's objectives and dataset characteristics. Common choices include Linear Regression, Random Forest Regressor, or Gradient Boosting models like XGBoost. Train the model using the training data, optimizing hyperparameters as needed to improve performance. The goal is to create a model that can learn patterns in the data and make accurate price predictions.

MODEL TRAINING

After training the model, assess its performance using evaluation metrics specifically designed for regression tasks. Key metrics include Mean Absolute Error (MAE), Root Mean Squared Error (RMSE), and R-squared (R^2). MAE measures the average absolute difference between predicted and actual prices, RMSE quantifies the square root of the average squared differences, and R^2 indicates how well the model explains the variance in house prices. Evaluate the model on the testing dataset to ensure it generalizes well to unseen data. Iterate on model selection, hyperparameter tuning, or feature engineering if necessary to improve performance.

MODEL EVALUATION

FUTURE ENHANCEMENT

Market Predictions

Extend the application to provide market predictions, indicating whether property prices are expected to rise, stabilize, or decline in a given area. This can be valuable for both buyers and sellers.

Market Trends Analysis

Include features that capture market trends and economic indicators. For example, consider including data on interest rates, employment rates, or housing market reports to help users understand the broader context of property pricing.

Ensemble Models

Implement ensemble learning techniques, such as stacking or blending multiple machine learning models, to combine the strengths of various algorithms. This can often lead to improved predictive performance.

Incorporating Real-time Data

To make predictions more accurate and up-to-date, consider integrating real-time data sources. This could include data on recent property sales, economic indicators, or neighborhood changes. Real-time data can provide users with more timely and relevant information.



CONCLUSION

In conclusion, we have learned that machine learning can be a powerful tool for predicting house prices. By collecting relevant data, engineering features, and selecting the appropriate model, we can achieve high levels of accuracy in our predictions.

It is important to note that while machine learning can provide valuable insights, it should not be used as the sole factor in determining house prices. Other factors such as location, market trends, and economic conditions must also be taken into account.

We encourage you to explore this topic further and continue learning about the exciting possibilities of machine learning in real estate. Check out the resources below for more information:

- 'Hands-On Machine Learning with Scikit-Learn and TensorFlow' by Aurélien Géron
 - 'Machine Learning Mastery' website by Jason Brownlee
 - 'Kaggle' website for datasets and competitions
- 

**THANK
YOU !**

