

# HOSPITALITY DOMAIN

Filter by City

All

Filter by room class

All

Filter by room class

All

May 22

Jun 22

Jul 22

W 19

W 20

W 21

W 22

W 23

W 24

W 25

W 26

W 27

W 28

W 29

W 30

W 31

Revenue

1.69bn

↑ 0.2%

RevPar

7,337

↑ 0.2%

DSRN

2528

↑ 0.2%

Occupancy %

57.8%

↑ 0.0%

ADR

12.70K

↑ 0.2%

Realisation

70.1%

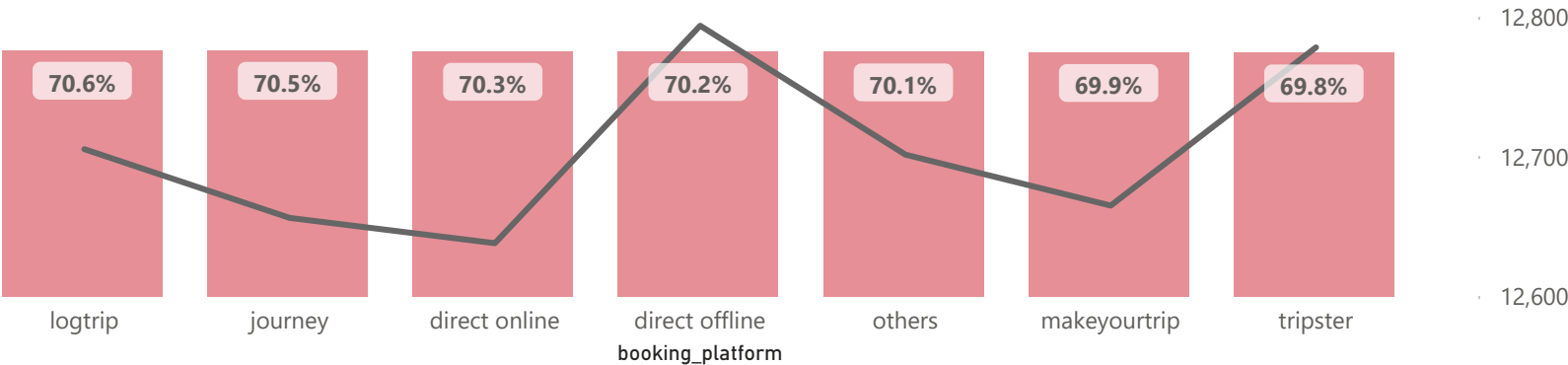
↓ -0.0%

% values in bottom are Week on Week Change

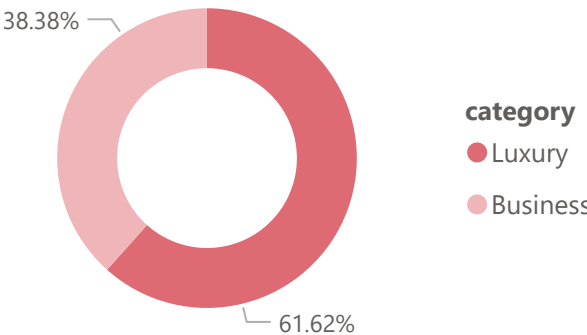
Day Type	RevPAR	Occupancy %	ADR	Realisation %
Weekend	7,972	62.6%	12,725	70.6%
Weekday	7,083	55.8%	12,682	69.9%
Total	7,337	57.8%	12,696	70.1%

## Realisation % and ADR by Platform

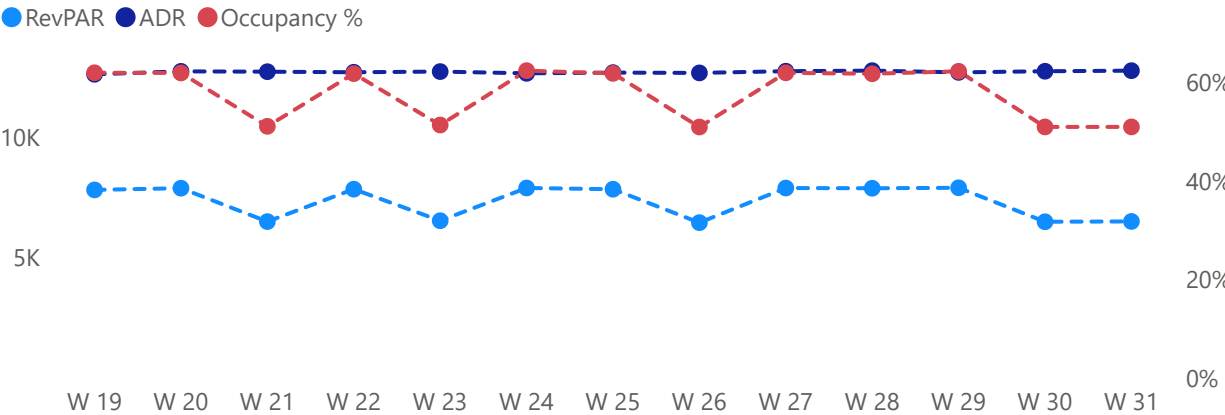
Realisation % ● ADR



## % Revenue by category



## Trend by Key Metrics



## Property by Key Metrics

property_id	property_name	city	Revenue	Total Bookings	RevPAR	Occupancy %	ADR	DSRN	DBRN	DURN	Realisation %	Cancellation %	Average Rating
19558	Atliq Grands	Bangalore	54M	4316	5,527	44.3%	12,468	107	47	33	70.1%	24.5%	2.37
17564	Atliq Seasons	Mumbai	65M	3934	7,397	44.6%	16,597	97	43	31	70.6%	24.8%	2.30
18559	Atliq Exotica	Hyderabad	47M	5192	4,061	44.6%	9,111	128	57	40	70.6%	24.3%	2.33
17562	Atliq Bay	Mumbai	51M	3388	6,803	44.9%	15,167	83	37	26	69.6%	25.4%	2.37
18563	Atliq Palace	Hyderabad	44M	4669	5,014	52.9%	9,480	97	51	36	69.6%	26.0%	3.07
17560	Atliq City	Mumbai	87M	5940	7,763	53.1%	14,629	123	65	45	69.5%	25.1%	3.04
19561	Atliq Blu	Bangalore	72M	5669	6,774	53.2%	12,722	117	62	43	69.8%	24.6%	3.08
18558	Atliq Grands	Hyderabad	46M	4420	5,514	53.4%	10,331	91	49	34	69.7%	25.1%	3.06
16562	Atlia Bav	Delhi	56M	4762	6,254	53.4%	11,712	98	52	36	69.3%	25.2%	3.07
Total			1688M	132939	7,337	57.8%	12,696	2528	1461	1025	70.1%	24.8%	3.62

**RevPAR** - Revenue per available room | **DSRN** - Daily sellable room nights | **ADR** - Average Daily Rate | **DBRN** - Daily Booked Room Nights | **DURN** - Daily Utilized Room Nights

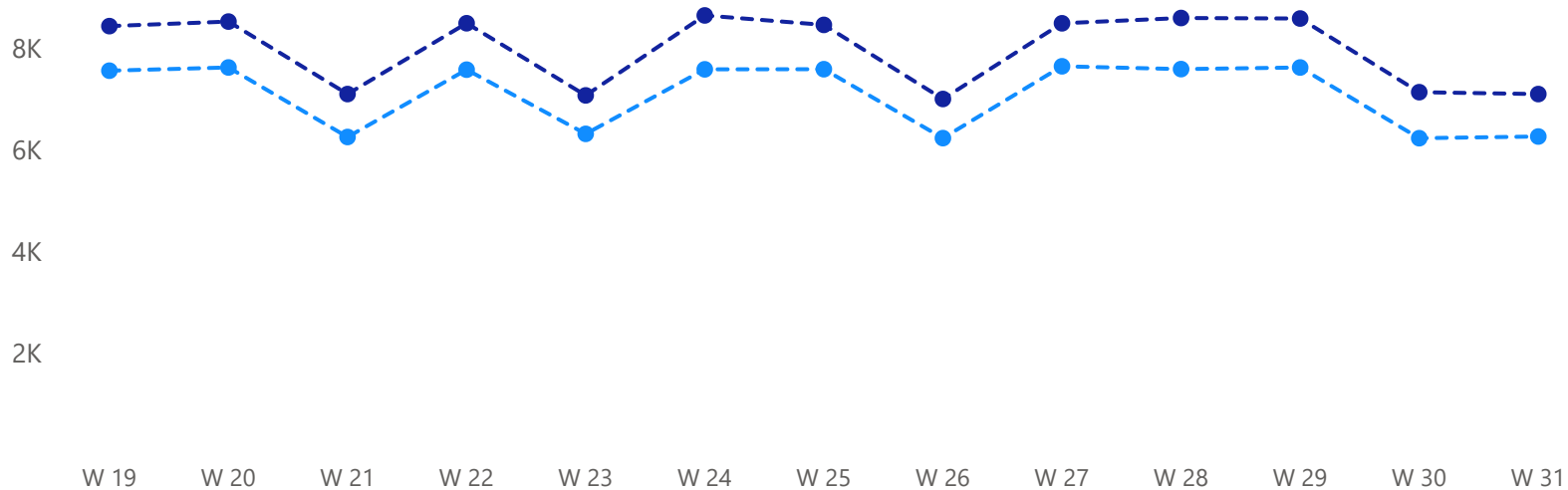
## Revenue Trend by Week

day type ● Weekday ● Weekend

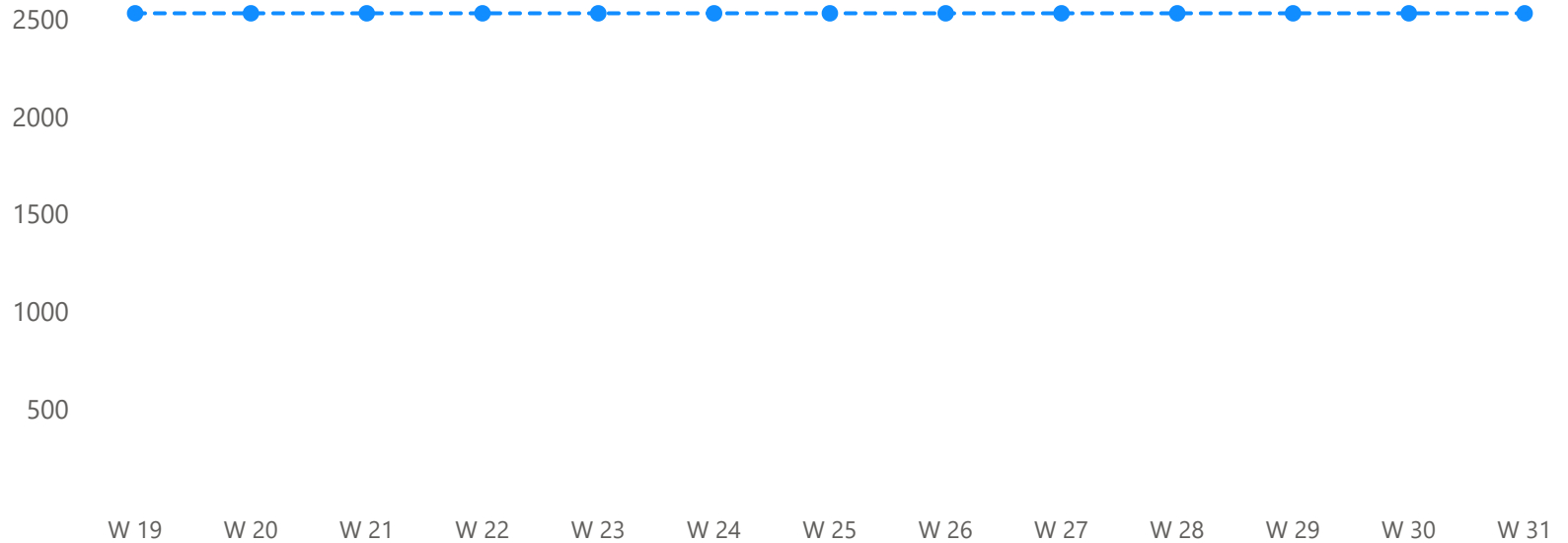


## RevPAR by week no and day type

day type ● Weekday ● Weekend

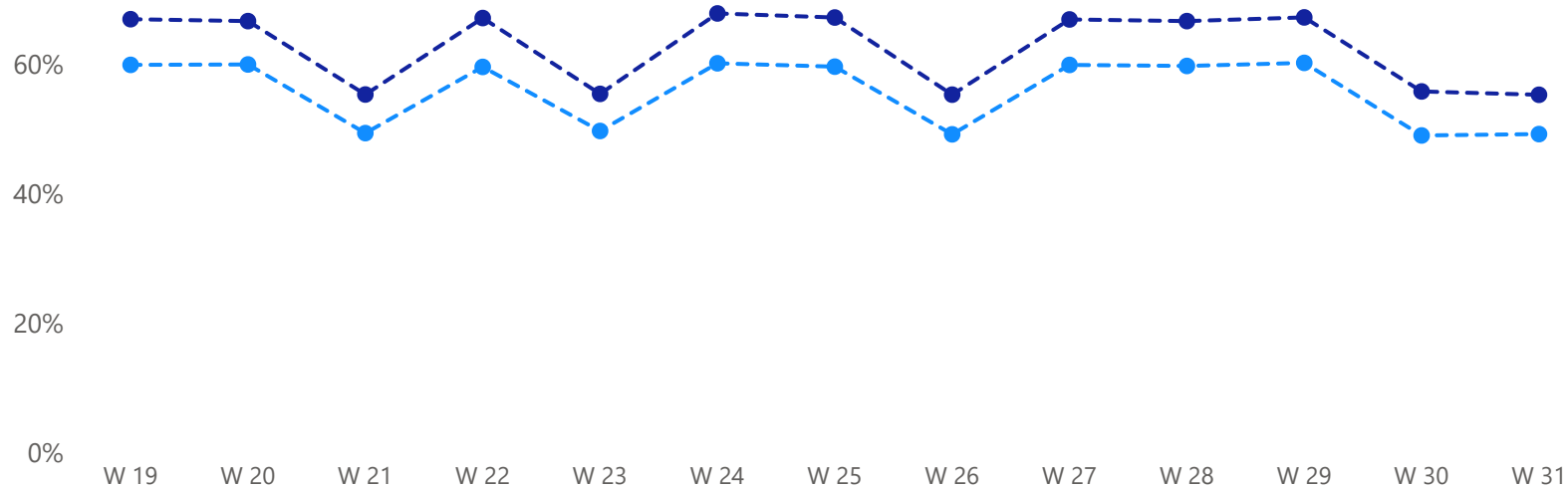


## DSRN by week no

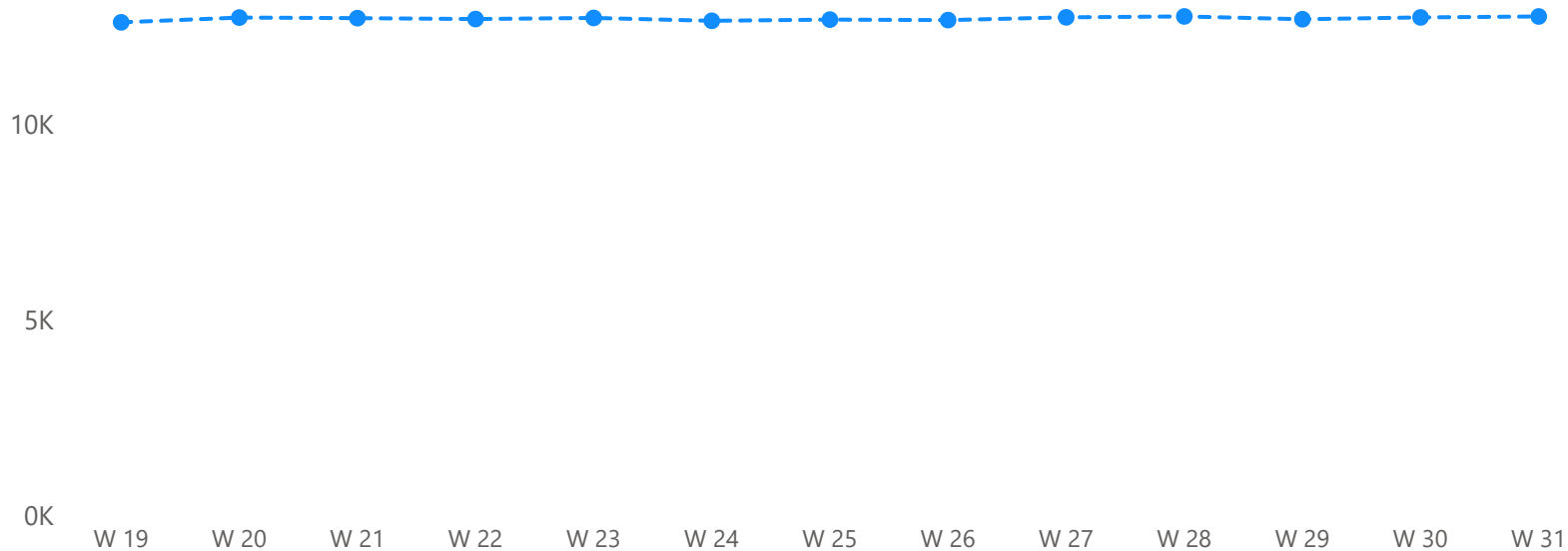


## Occupancy % by week no and day type

day type ● Weekday ● Weekend



## ADR by week no



## Realisation % by week no and day type

day type ● Weekday ● Weekend

