



Formação Power Bi Analystst

Desafio de Projeto DIO

Sales Report

Selecione a data

01/09/2013

01/12/2014



118,73 Mi

Soma de Sales

1,13 Mi

Soma de Units Sold

9,21 Mi

Soma de Discounts

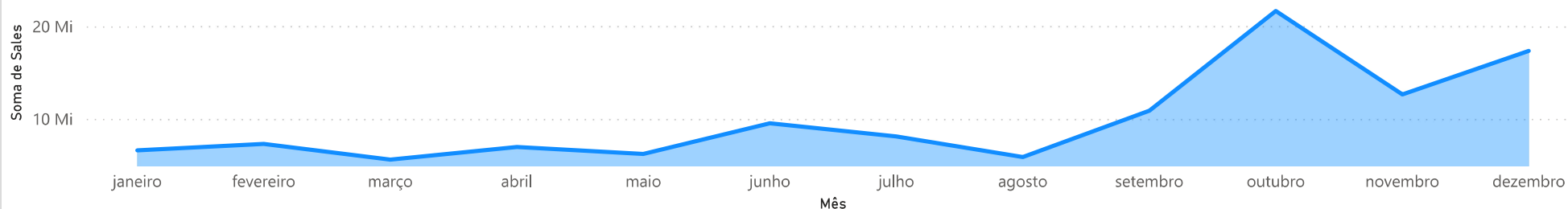
127,93 Mi

Soma de Gross Sales

101,83 Mi

Soma de COGS

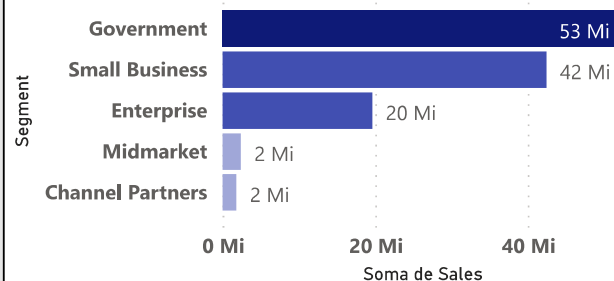
Soma de Sales por Mês



Soma de Sales por Segment

Barras

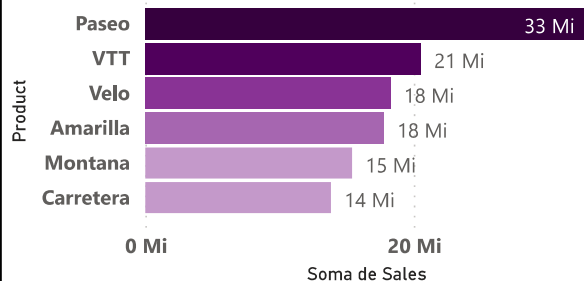
Tree



Soma de Sales por Product

Barras

Pie chart



Sales por Country - Map

Map

TreeMap





Formação Power Bi Analystst

Desafio de Projeto DIO

Report de Lucro Detalhado

Selecionar tudo

2013

2014

Ano
2014

Country
Canada

Segment

Soma de Sales
118.726.350,26

2013
26.415.255,51

2014
92.311.094,75

Canada
19.711.766,11

France
19.221.377,11

Germany
17.277.605,35

Mexico
16.194.930,85

United States of Ameri...
19.905.415,34

Channel Partners
376.642,38

Enterprise
3.086.068,75

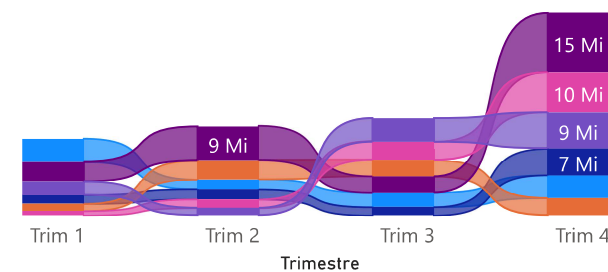
Government
8.262.810,40

Midmarket
380.275,58

Small Business
7.605.969,00

Soma de Sales por Trimestre e Product

Product ● Amarilla ● Carretera ● Montana ● Paseo ● Velo ● VTT



Soma de Sales por Trimestre

● Aumentar ● Diminuir ● Total

