

1.

ID: 001

Author: Victor

Assigned To: Developer

Summary: Error 400(Bad request) on page after sending a message and refreshing "Contact us" page

Description: In the Mozilla browser on the Contact page after sending a message and refreshing the page, error

Step to reproduce:

- 1) Open the site <http://automationpractice.com/index.php>
- 2) Click [Contact us] button in the navigation bar
- 3) Fill in all required fields with valid data
- 4) Click [Send] button
- 5) After successfully sent refresh page and agree with browser pop up

Actual results: 400 error on the browser page

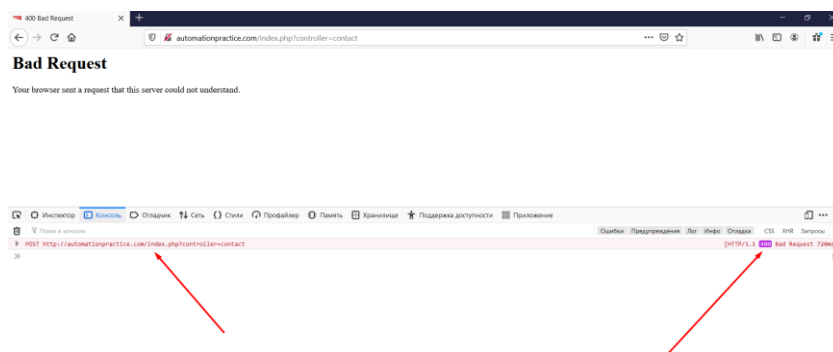
Expected results: After refreshing the page, the user expects to see the message "Message sent successfully"

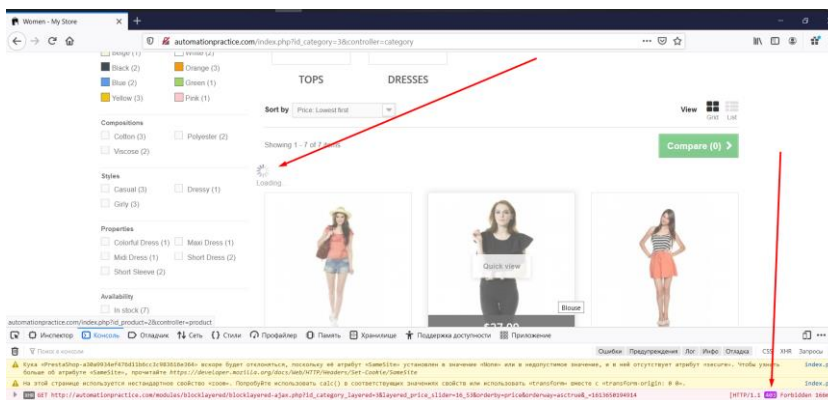
Priority: Middle

Severity: Critical

Platform: Windows 10 64x, Firefox 85.0.2 (64-битный)

Attachment:





3.

ID: 003

Author: Victor

Assigned To: Developer

Summary: 403 error after clicking on the filter checkbox on the left side bar on the "Women" page

Description: 403 console error and loading bar after selecting any checkbox on the left side bar

Step to reproduce:

- 1) Open the site <http://automationpractice.com/index.php>
- 2) Click [Women] tab
- 3) Scroll down page
- 4) Choose any checkbox filter on the left side bar

Actual results: 403 error in console and loading on page

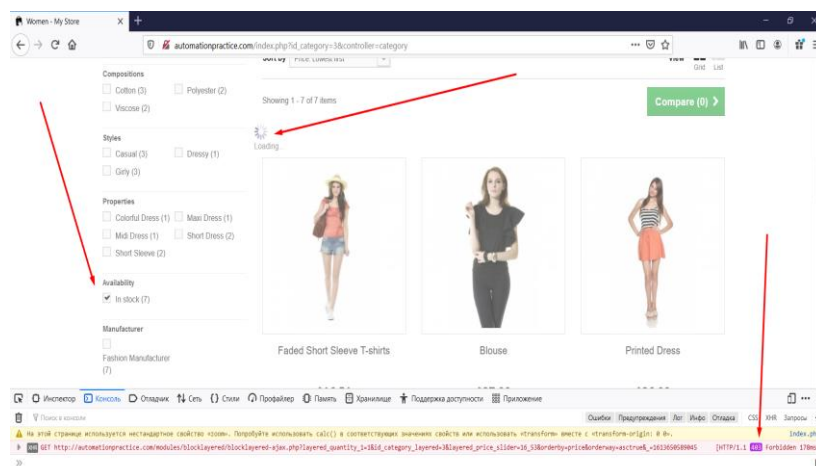
Expected results: Sorting was successful

Severity: Blocker

Priority: High

Platform: Windows 10 64x, Firefox 85.0.2 (64-битный)

Attachment:



4.

ID: 004

Author: Victor

Assigned To: Developer

Summary: Nothing happens after sorting in ascending order on the "Best Sellers" page

Description: Sorting by price on the "Best Sellers" page does not work (From decreasing to increasing after from increasing to decreasing)

Step to reproduce:

- 1) Open the site <http://automationpractice.com/index.php>
- 2) Scroll down page to footer
- 3) Click on the [Best Sellers] button
- 4) Click on dropdown Sort by «Price: highest first»
- 5) Click on dropdown Sort by «Price: lowest first»

Actual results: Not sorted in ascending order after sorting in descending order

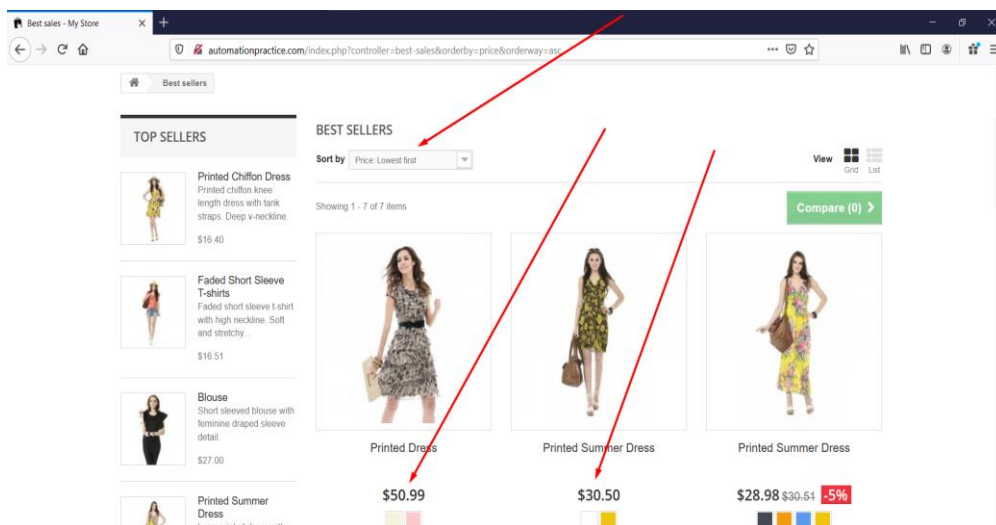
Expected results: The user expects the product to be sorted in ascending order

Severity: Critical

Priority: High

Platform: Windows 10 64x, Firefox 85.0.2 (64-битный)

Attachment:



5.

ID: 005

Author: Victor

Assigned To: Developer

Summary: Nothing happens after clicking on the «Add to Compare» button

Description: Unknown product added to group «Product comparison» when the screen width is less than 767px

Step to reproduce:

- 1) Open the site <http://automationpractice.com/index.php>
- 2) Scroll down page to footer
- 3) Click [Best Sellers] button
- 4) Click [Add to Compare] button on any item of product

Actual results: Nothing happens after clicking on the «Add to Compare» button

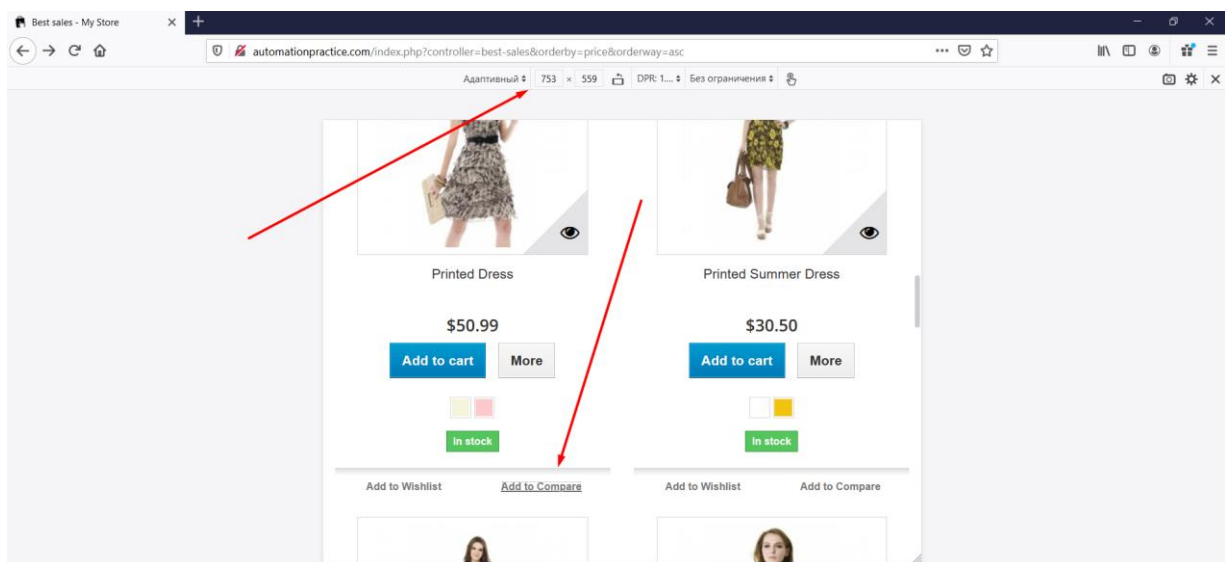
Expected results: The modal window "Product added for comparison" is displayed and the button changes its name to "Remove from comparison"

Priority: middle

Severity: Major

Platform: Windows 10 64x, Firefox 85.0.2 (64-битный)

Attachment:



6.

ID: 006

Author: Victor

Assigned To: Developer

Summary: The latest product is returned to Product comparison after page refresh.

Description: After deleting the last product and the comparison page and refreshing the page, the product appears back

Step to reproduce:

- 1) Open the site <http://automationpractice.com/index.php>
- 2) Scroll down page to footer
- 3) Click [Best Sellers] button
- 4) Click [Add to Compare] button on any item of product
- 5) Click [Compare(1)] button
- 6) Click [Remove] button on this item of product
- 7) Refresh page

Actual results: the deleted item is restored back

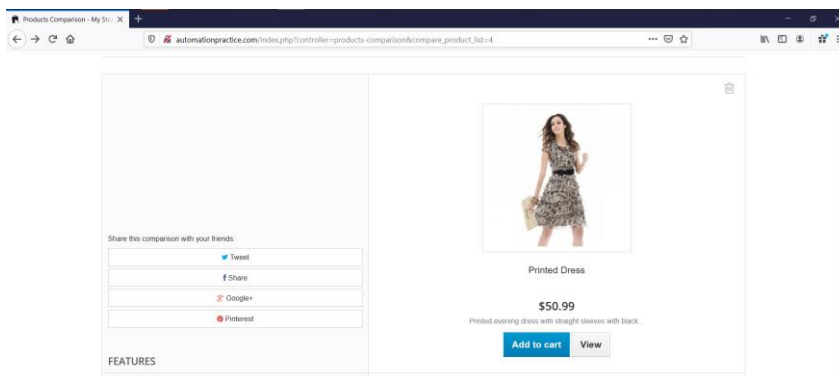
Expected results: Page Product comparison is empty

Priority: middle

Severity: Major

Platform: Windows 10 64x, Firefox 85.0.2 (64-битный)

Attachment:



7.

ID: 007

Author: Victor

Assigned To: Developer

Summary: The page is refreshed after clicking on the "Get savings now" button

Description: The page will be updated when you click on the "Get savings now" button on any page of the site

Step to reproduce:

- 1) Open the site <http://automationpractice.com/index.php>
- 2) Click [Contact us] button
- 3) Click [Get products] button

Actual results: The page is updated

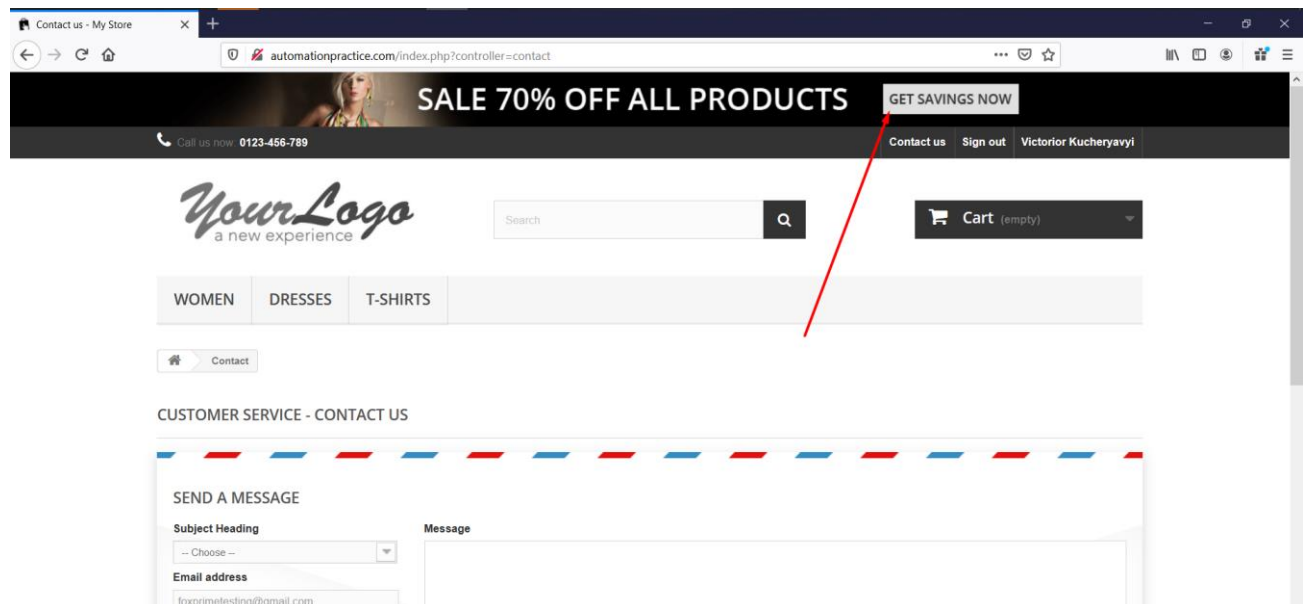
Expected results: The user is expecting to go to the discount page

Priority: middle

Severity: Major

Platform: Windows 10 64x, Firefox 85.0.2 (64-битный)

Attachment:



8.

ID: 008

Author: Victor

Assigned To: Developer

Summary: Possible to enter Cyrillic characters in the registration Email field

Description: Successful validation of the registration field after entering the Cyrillic alphabet in the registration Email field

Step to reproduce:

- 1) Open the site <http://automationpractice.com/index.php>
- 2) Click [Sign in] button
- 3) Fill the [Email address] field Cyrillic symbols
- 4) Click [Create an account] button

Actual results: Transfer to the next user registration page

Expected results: Field validation error

Priority: middle

Severity: Major

Platform: Windows 10 64x, Firefox 85.0.2 (64-битный)

Attachment:

The screenshot shows a web browser window with the URL automationpractice.com/index.php?controller=authentication&back=my-account#account-creation. The page is titled 'CREATE AN ACCOUNT' and contains a form for user registration. The form is titled 'YOUR PERSONAL INFORMATION' and includes the following fields:

- Title: Radio buttons for Mr. and Mrs.
- First name: Text input field
- Last name: Text input field
- Email: Text input field containing 'Киее@gmail.com'. A red arrow points to this field.
- Password: Text input field with a note '(Five characters minimum)'
- Date of Birth: Three dropdown menus for day, month, and year.
- Sign up for our newsletter: Checkbox
- Receive special offers from our partners: Checkbox

9.

ID: 009

Author: Victor

Assigned To: Developer

Summary: Possible to enter «..» characters in the registration Email field

Description: Successful validation of the registration field after entering «..» in the registration Email field

Step to reproduce:

- 1) Open the site <http://automationpractice.com/index.php>
- 2) Click [Sign in] button
- 3) Fill the [qwerty..@gmail.com] in Email field
- 4) Click [Create an account] button

Actual results: Transfer to the next user registration page

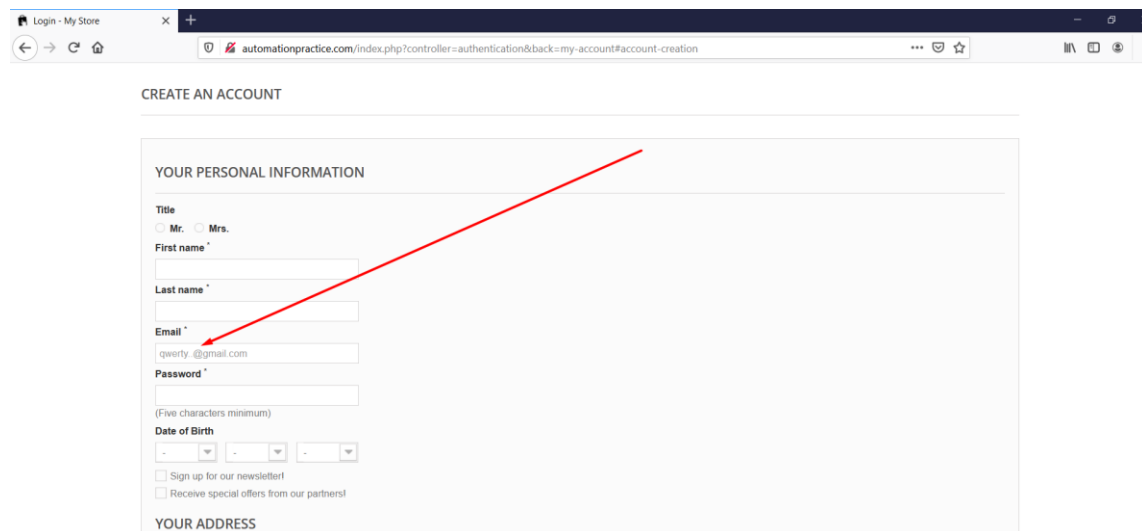
Expected results: Field validation error

Priority: middle

Severity: Major

Platform: Windows 10 64x, Firefox 85.0.2 (64-битный)

Attachment:



CREATE AN ACCOUNT

YOUR PERSONAL INFORMATION

Title
☐ Mr. ☐ Mrs.

First name *

Last name *

Email *
qwerty..@gmail.com

Password *
(Five characters minimum)

Date of Birth
- - -

☐ Sign up for our newsletter!
☐ Receive special offers from our partners!

YOUR ADDRESS

10.

ID: 010

Author: Victor

Assigned To: Developer

Summary: Button «Send this wishlist» disappears after double-clicking.

Description: The button «Send this wishlist» after the first click increases, after the second it disappears and does not copy the Permalink

Step to reproduce:

- 1) Open the site <http://automationpractice.com/index.php>
- 2) Login to your personal account
- 3) Add any item to your wishlist
- 4) Open wishlist
- 5) Double click [Send this wishlist] button

Actual results: The button disappears and the Mail box appears at the bottom of the page, where you can send the wishlist.

Expected results: The link is copied to the clipboard after the first click on the button, the link is copied to the clipboard

Priority: middle

Severity: Major

Platform: Windows 10 64x, Firefox 85.0.2 (64-битный)

Attachment:

