



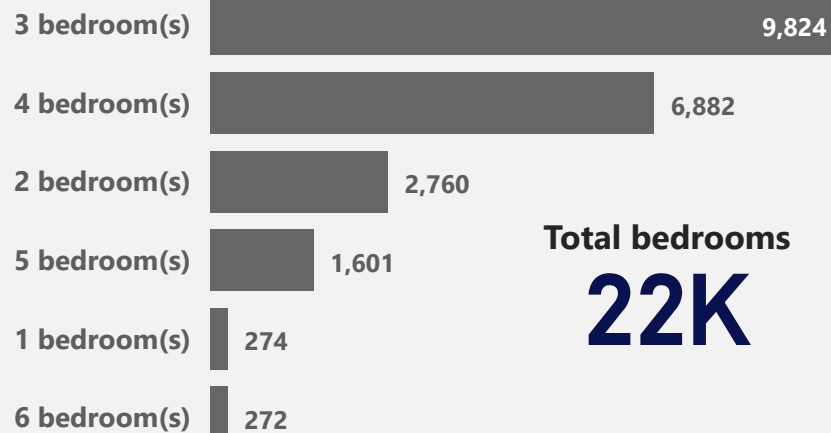
Waterfront status

**163**

Has waterfront

**1%**

Bedrooms contained in the properties



Properties conditions status



Very Good

**15K**

**69.7%**



Good

**3,057**

**14.1%**



Bad

**3,485**

**16.1%**

Overview



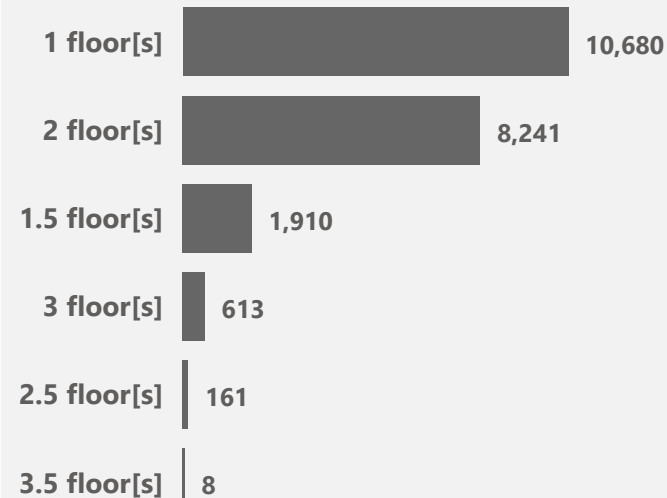
Waterfront status

**21K**

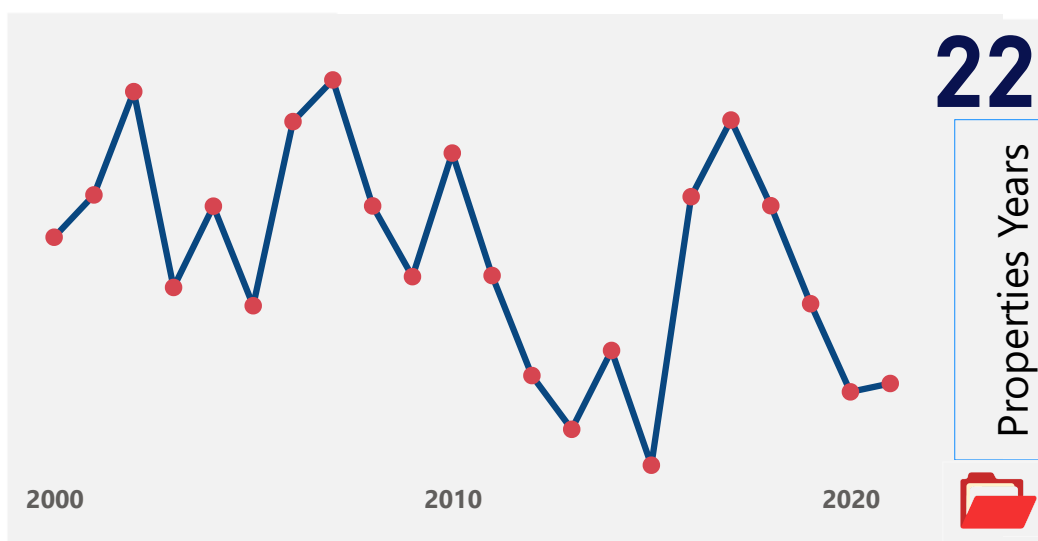
Has no waterfront

**99%**

Properties floors



Years which properties were built and numbers of years



Locations



Renovation status

**48%**

**10K**

Renovated

Renovation status

**52%**

**11K**

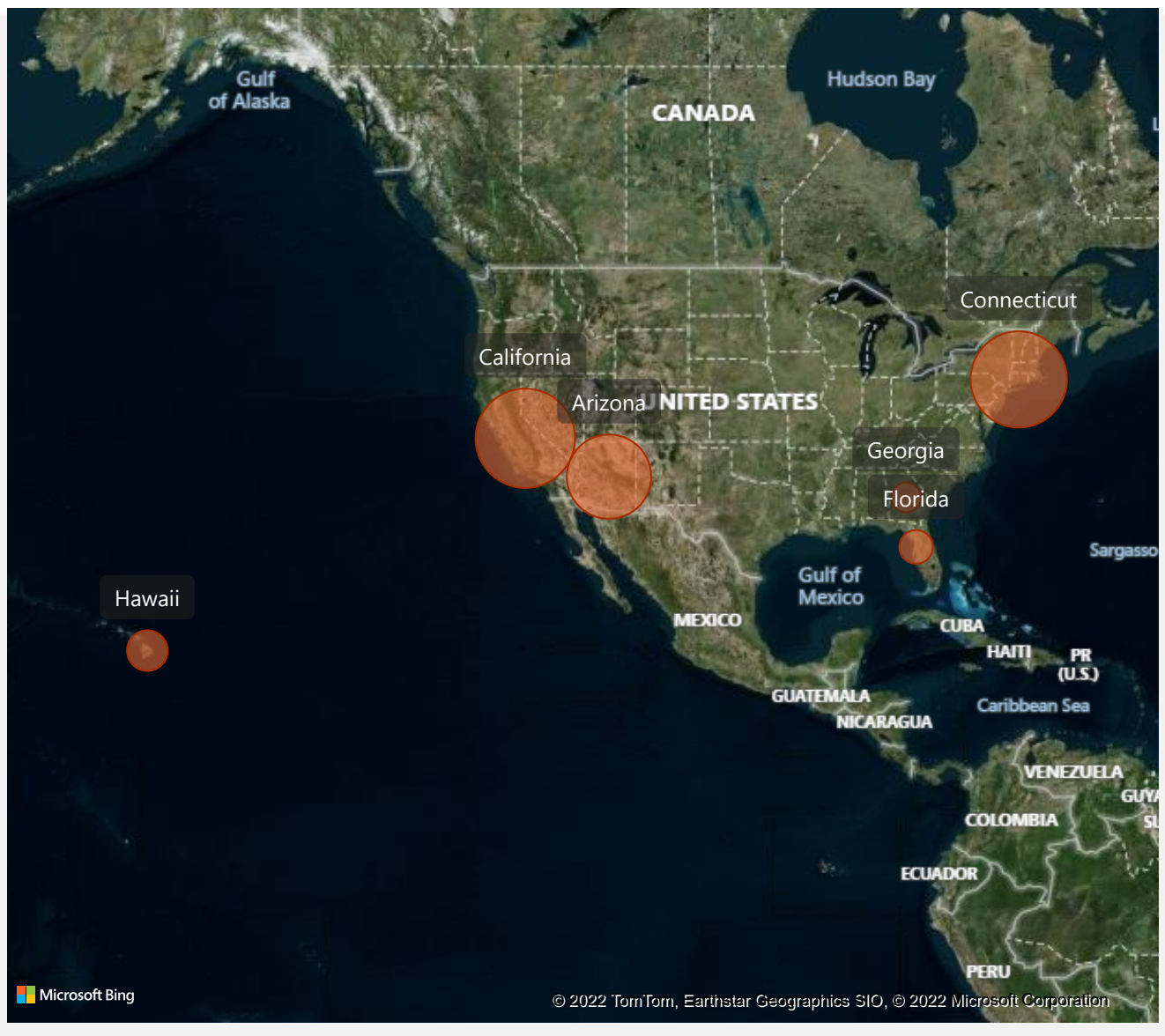
Not Renovated

About





## Properties by locations



## Total properties and its conditions across states

Property location	Very Good	Good	Bad
Hawaii	1182	80	382
Georgia	555	97	93
Florida	697	291	70
Connecticut	3950	1,267	1,085
California	4662	919	980
Arizona	4025	403	875
Total	15071	3,057	3,485

## Total properties and its conditions across floors

Floors	Very Good	Good	Bad
1 floor[s]	7488	1,466	1,726
2 floor[s]	5657	1,213	1,371
1.5 floor[s]	1355	298	257
3 floor[s]	457	55	101
2.5 floor[s]	110	23	28
3.5 floor[s]	4	2	2
Total	15071	3,057	3,485



Overview



Locations



About



## About the Dashboard

This dashboard is about property management and real estate. We investigate the number of properties in various locations, different types of floors, waterfront, and location.

The analysis examines the status of the properties in order for decision makers to determine which properties require immediate attention and repair.

Source: Kaggle