

Conversions

Models

▼

All

▼

Cities

▼

All

▼

Source

▼

All

▼

Medium

▼

All

▼

Device

▼

All

▼

01.01.2020

17.02.2020



MAP

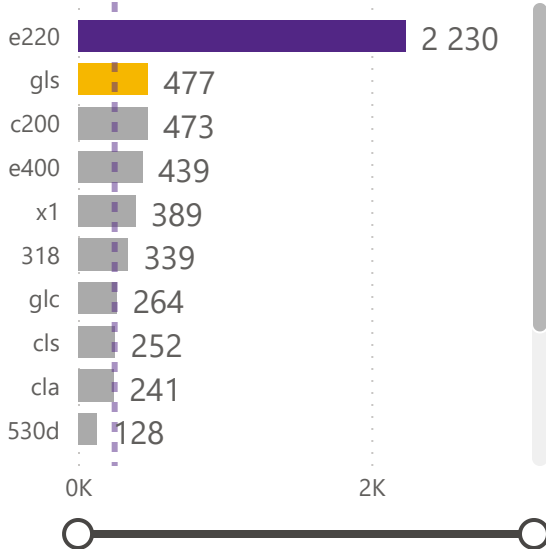
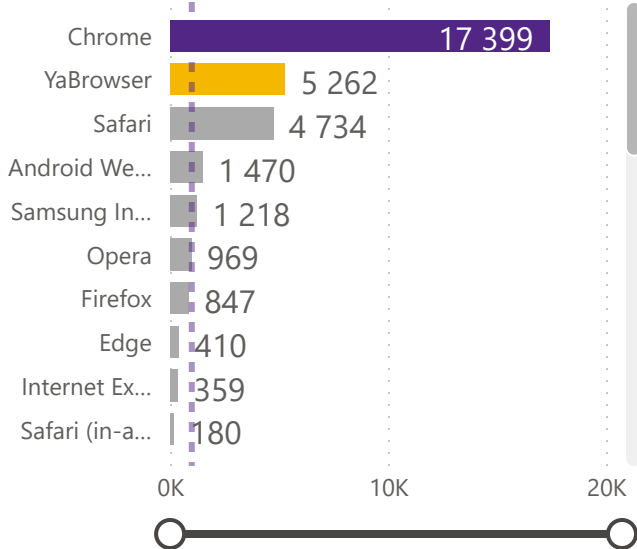
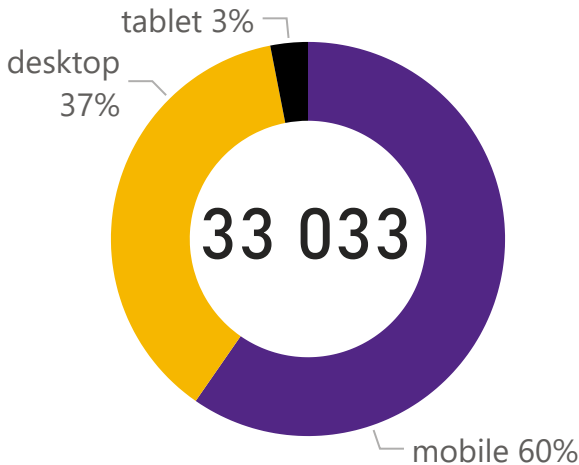
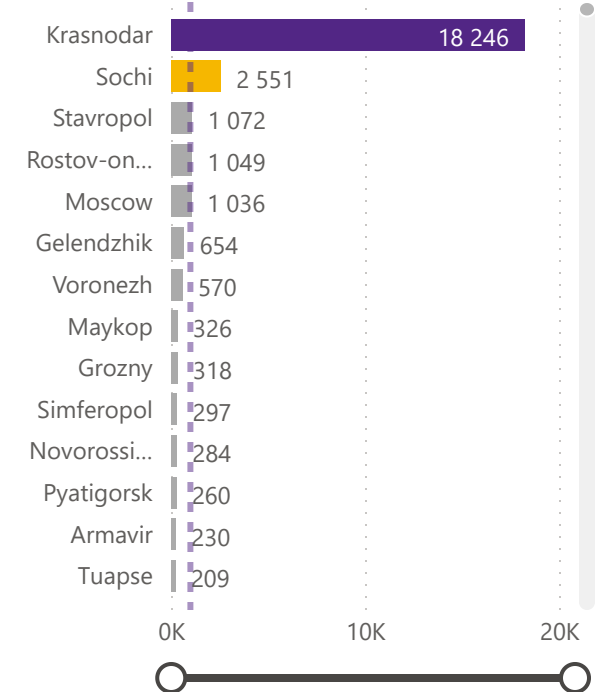
DASHBOARD

by cities

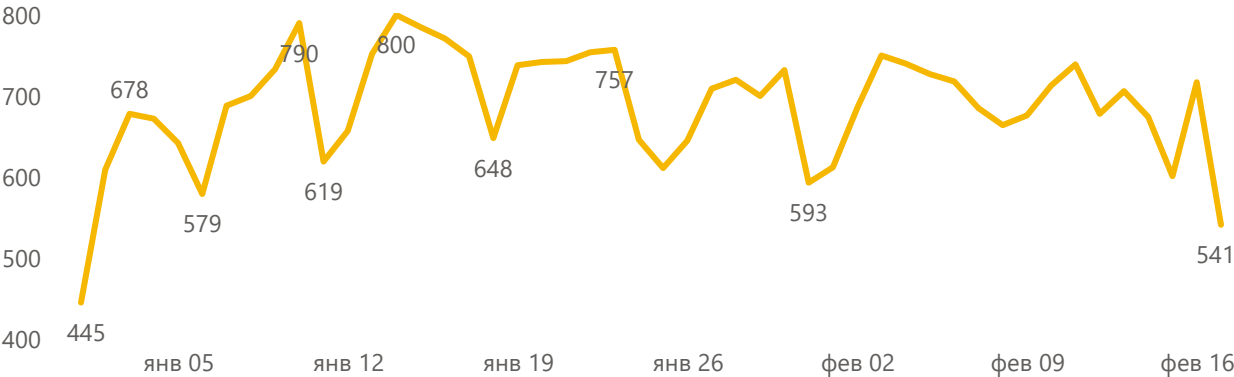
by device

by browser

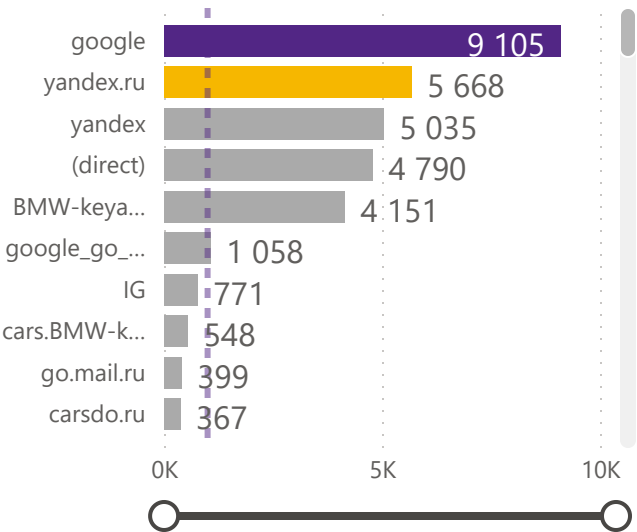
by model



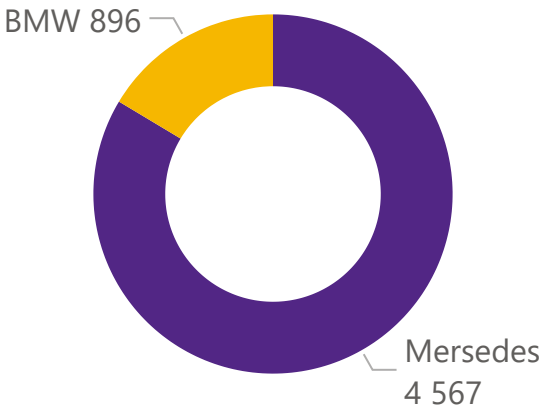
by days



by source



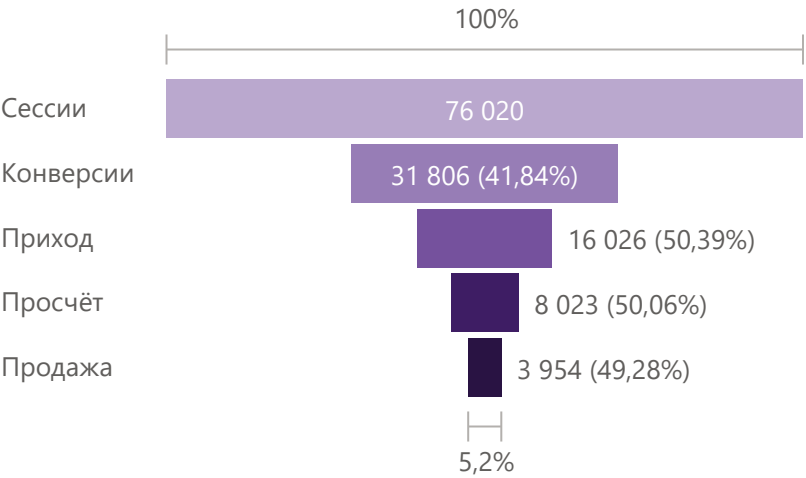
by car make



Sales



Sales pipeline



City

All

Make

All

Model

All

Date

01.01.2020 17.02.2020

Price

72 222,22 7 200 000,00

Sale

All

Pipeline details

Region	Sessions	Conversions	Dealer	Calc	Sale
Krasnodar Krai	55 787	23 156	11 938	5 999	2 929
Stavropol Krai	3 720	1 598	848	413	213
Rostov Oblast	2 795	1 151	757	374	172
Moscow	2 298	1 036	565	284	146
Crimea	1 532	621	337	173	96
Voronezh Oblast	1 337	570	397	190	95
Adygea	974	430	255	140	81
Chechnya	772	318	262	130	69
Moscow Oblast	546	280	148	78	41
Sevastopol' city	491	200	107	50	27
Saint Petersburg	434	179	110	50	27
Kabardino-Balkaria	309	129	82	42	19
Republic of Dagestan	254	104	68	34	18
Sverdlovsk Oblast	244	96	61	29	15
North Ossetia–Alania	243	95	57	34	14
Republic of Bashkortostan	241	93	60	42	19
Karachay-Cherkessia	215	89	80	30	18
Khanty-Mansi Autonomous Okrug	197	83	42	24	9
Astrakhan Oblast	141	68	34	17	8
Udmurt Republic	162	65	35	13	8
Krasnoyarsk Krai	134	63	44	20	13
(not set)	133	57	32	14	8
Total	76 020	31 806	16 026	8 023	3 954

Make and model

