

Pizza sales report

Jan/15-Dec/15

pizza_category

All

01-01-2015

31-12-2015

HOME



Best and Worst Seller

Busiest Days and

DAYS

Orders are highest on weekends
Friday/Saturday evenings

MONTHLY

There are maximum orders from
july to january

Sales Performance

CATEGORY

classic category contributes to
maximum salesand Total orders

SIZE

Large Size pizza
contributes to maximum sales



total_revenue

8,17,860.05

total_orders

21350

avg_pizza_per_order

2.32

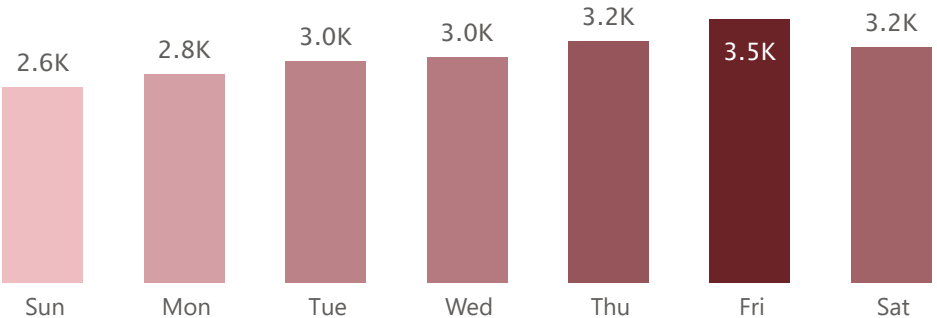
total pizza sold

49574

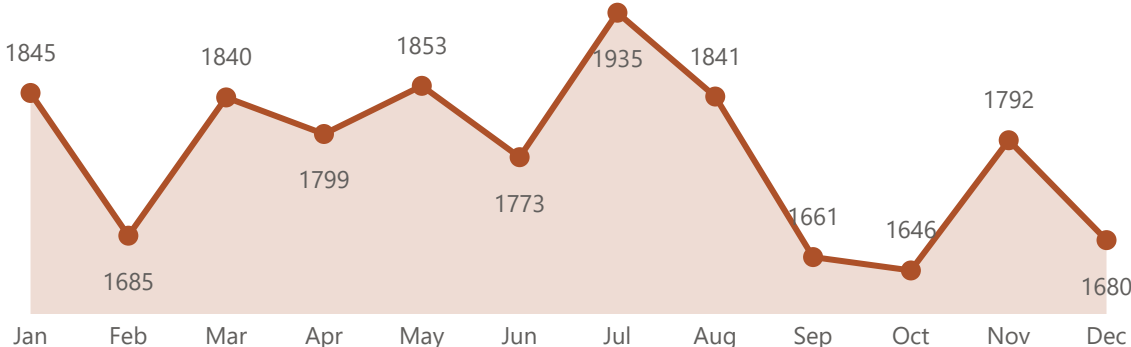
avg_order_value

38.31

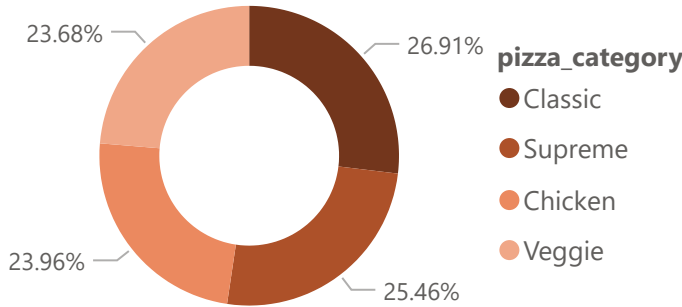
Daily Trends of Total Orders



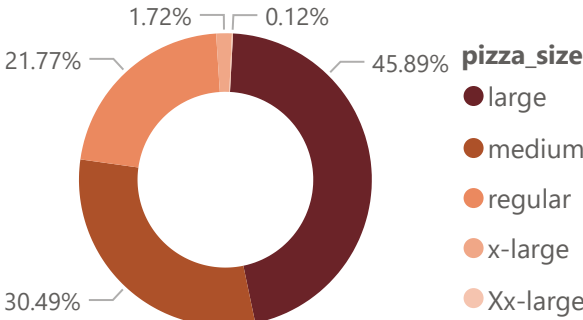
Trend of Orders By Month



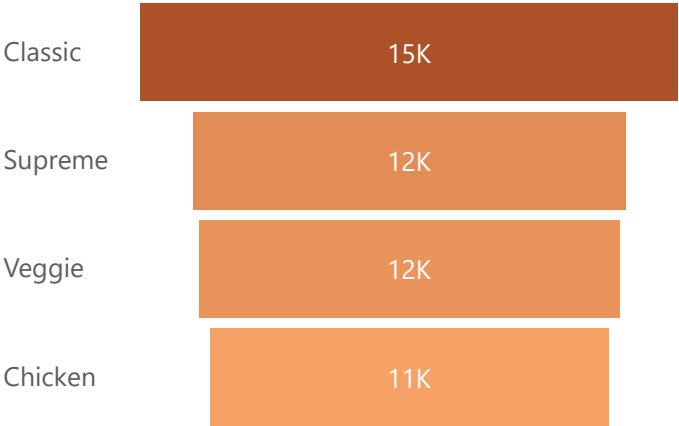
% of Pizza Sales by category



% of Pizza Sales by size



Total pizza sold by pizza category



Pizza sales report

Jan/15-Dec/15

pizza_category

All

18-04-2015

31-12-2015

HOME

Best and Worst Seller

Best Sellers

REVENUE

The Thai chicken pizza has contributed to max revenue

QUANTITY

The classic Deluxe pizza has contributed to max quantity

TOTAL ORDERS

The classix deeluxe pizza has contributed

Worst Sellersd

REVENUE

The Mediterranean pizza has contributed to min revenue

QUANTITY

The Calabreze pizza has contributed to min quantity

TOTAL ORDERS

The mediterranean pizza has contributed

total_revenue



5,72,135.25

total_orders

14961

avg_pizza_per_order

2.32

total pizza sold

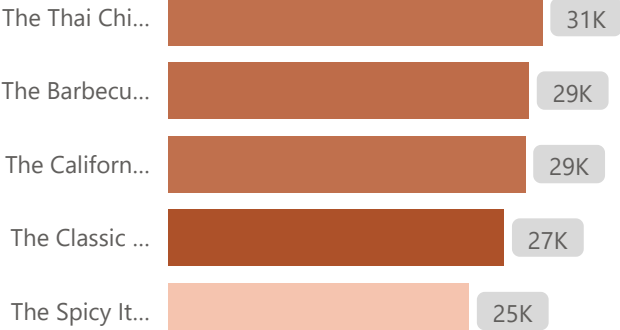
34690

avg_order_value

38.24

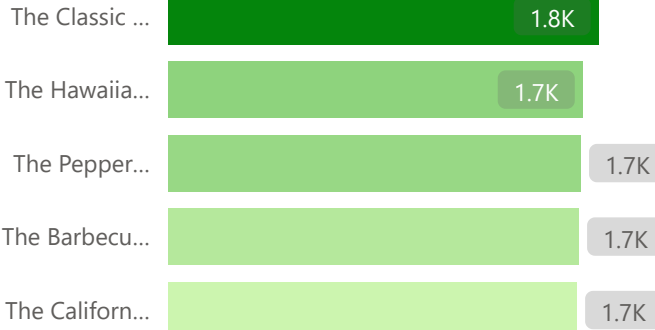
Top 5 best selling pizzas by revenue

Count of pizza_name 1.34K 1.73K




Top 5 best selling pizzas by quantity

Count of pizza_name 1.62K 1.73K




Top 5 best selling pizzas by orders

Count of pizza_name 5.13K 1.73K



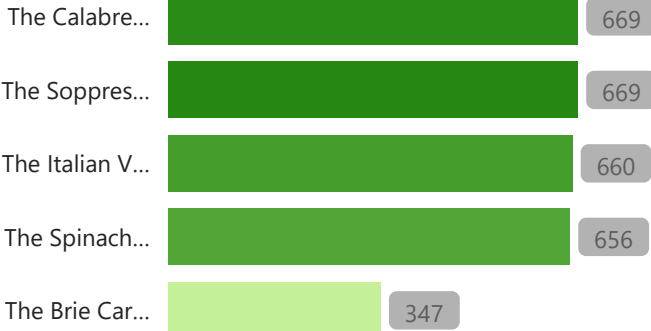
Top 5 worst selling pizzas by revenue

total_revenue 8.21K 11.02K



Top 5 worst selling pizzas by quantity

total_revenue 8.21K 11.45K



Top 5 worst selling pizzas by orders

total_revenue 8.21K 11.45K

