

# NOT SUBMITTED

Reviewers cannot see your material until you submit your application. Once you have finished the last step, you will receive a confirmation message and ID number.

## Seneca College

### Seneca Animation (ANI) Program, 2022/2023 applicants

Sriya Jayakumar  
2460 Eglinton Ave East  
1412  
Scarborough, ON M1K5J7, Canada  
6475512509  
sriya.j@gmail.com

**Forms** Edit

## Identification and Intake form

\* indicates a required field

### 1. Which intake are you applying to?

Please double-check your application. Not all programs are offered in all intakes.

Fall 2022 (September)

### 2. Are you an international student?

No

### 3. Please enter your Seneca ID#

This can be found on the top-right corner of your letter from Seneca Admissions, or in our emails.

173239211

## ANI Portfolio and Resumé Upload Form

\* indicates a required field

*Your portfolio submission should consist of: two life drawings, two drawings of your own hand, two object drawings, two environment drawings (= a two-point perspective view of a room in your house from opposite corners), and two drawings of your choice.*

*In addition, you will need to upload a current resumé focusing on any professional or volunteer positions that demonstrate creative or artistic talents.*

### 1. How did you hear about Seneca's Animation Program?

This is a market research question and not used in assessment.

I heard about the program through my teachers at school, guidance counselors, peers and through personal research about the Animation program.

### 2. Are you currently taking or have taken Art Fundamentals (AFD) at Seneca?

This is a market research question and not used in assessment.

No

## Authenticity declaration

\* indicates a required field

1.

**I agree that this submission is my own original work and not copied from any other source. I understand that misrepresenting another's work as my own is a serious violation of Seneca's Code of Conduct and will be treated as such.**

Please indicate yes to confirm

Yes

**ATTACHMENTS** Edit**Resumé attachment**

Upload your resumé here.




sriyaj-resume.pdf

**MEDIA** Edit

1.sriyaj-life-drawing-1min-1

Duration: 1 minute gesture

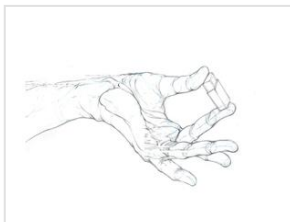
Medium: Vine charcoal on Newsprint paper



2.sriyaj-life-drawing-10min-2

Duration: 10 minutes

Medium: Vine charcoal & Charcoal pencil on Newsprint paper



3.sriyaj-hand-drawing-1

Medium: Blue coloured pencil and HB pencil on 8.5'x11' printer paper



4.sriyaj-hand-drawing-2

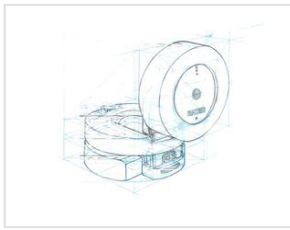
Medium: Blue coloured pencil and HB pencil on 8.5'x11' printer paper



5.sriyaj-object-drawing-1



Medium: Blue coloured pencil and HB pencil on 8.5'x11' printer paper



6.sriyaj-object-drawing-2

Medium: Blue coloured pencil and HB pencil on 8.5'x11' printer paper



7.sriyaj-environment-drawing-1

Medium: Blue coloured pencil on 8.5'x11' printer paper



8.sriyaj-environment-drawing-2

Medium: Blue coloured pencil on 8.5'x11' printer paper



9.sriyaj-personal-1-traditional

A compilation of my traditional artwork

Page 1: Kathakali dancer in 6 artstyles

Page 2: Wildlife drawing


Page 3: Portrait and life drawing

Page 4: Anatomy studies

Page 5: Landscape

Page 6: Sketchbook compilation of original characters

Assorted mediums used: Acrylic and watercolour paint, charcoal, pencil, alcohol markers, coloured pencils, conte, pastel



10.sriyaj-personal-2-digital



A compilation of some digital artworks.

Program used: Clip Studio Paint