

Food & Beverages Sales Analysis

ProductCategory

Drink

Food

Channel

Distributor

Online

Retail

Quarter

Qtr 1

Qtr 3

Qtr 2

Qtr 4

17.91M

revenue

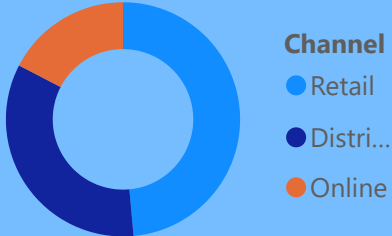
68.86

Average Ticket Price in \$

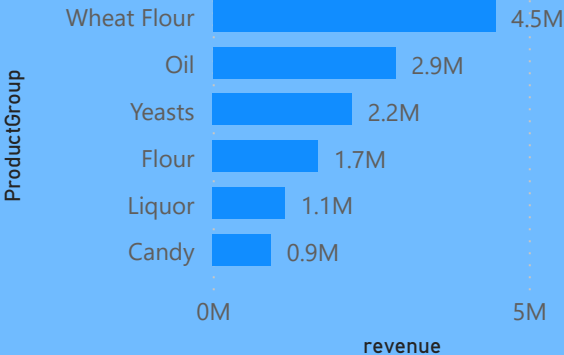
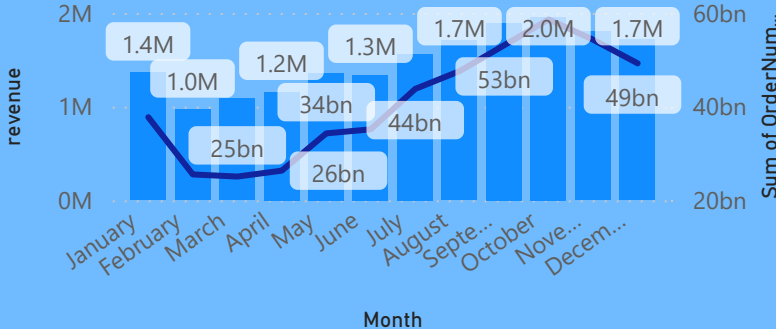
17.91M

Total Sales

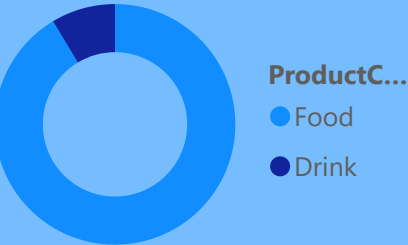
revenue by Channel



revenue Sum of OrderNumber



revenue by Product Category



Salesperson	Count of OrderNumber	ATP	revenue
Julia Silva	15012	43.44	6,52,07
Felipe Goncalves	31508	53.20	16,76,33
Estevan Souza	6555	53.38	3,49,89
Gustavo Barros	12098	54.90	6,64,17
Mateus Costa	12922	60.77	7,85,24
Julio Lima	51765	63.78	33,01,48
Leonardo Cardoso	22571	71.23	16,07,71
Gustavo Gomes	33265	73.56	24,47,13
Carla Ferreira	60642	77.62	47,07,46

revenue by Product Category

