

Credit Card Transaction Report

Week_Start_Date

All

Gender

F

M

Revenue

55M

Total Interest

8M

Transaction
Count

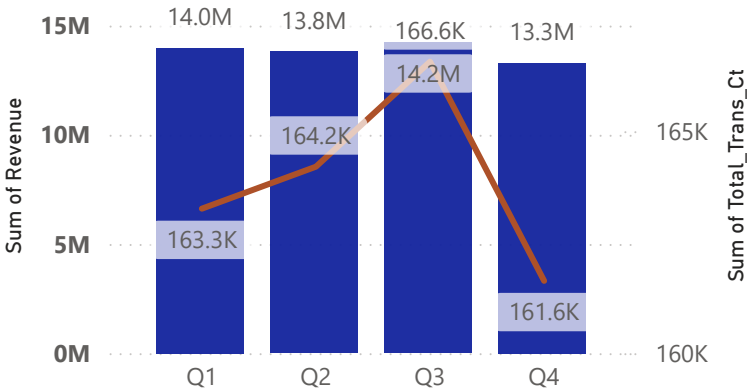
656K

Transaction
Amount

45M

Quarterly Revenue and Total Transaction Count

Sum of Revenue Sum of Total_Trans_Ct



Card Category

Silver

Blue

Gold

Platinum

Quarter

Q4

Q3

Q2

Q1

Income Group

Low

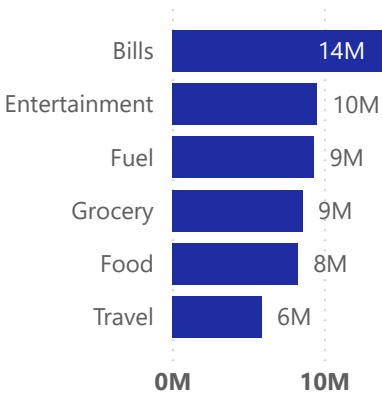
Medium

High

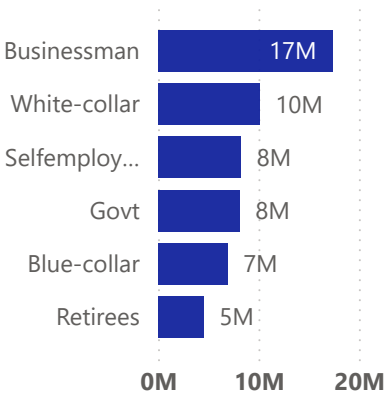
Card_Category Sum of Revenue Sum of Interest_Earned Sum of Total_Trans_Amt

Blue	46139398	6495888	36957875
Silver	5586332	812081	4586746
Gold	2454072	373784	2024078
Platinum	1135608	161629	953314
Total	55315410	7843382	44522013

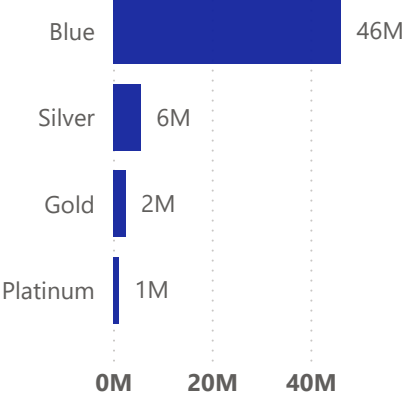
Revenue by Expenditure Type



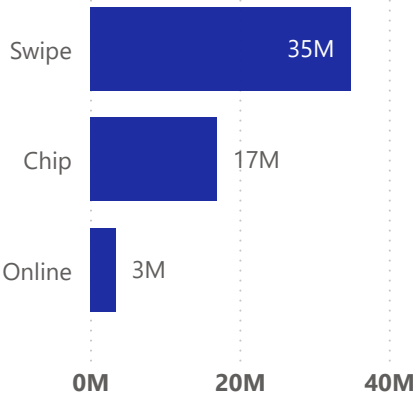
Revenue by Customer Job



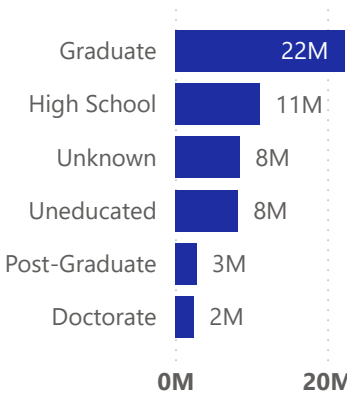
Revenue by Card Type



Revenue by Use Chip



Revenue by Customer Education



Credit Card Customer Report

Revenue

55M

Total Interest

8M

Income

576M

CS Score

3.19

Quarter

Q4

Q3

Q2

Q1

Use Chip

Swipe

Online

Chip

Card Category

Silver

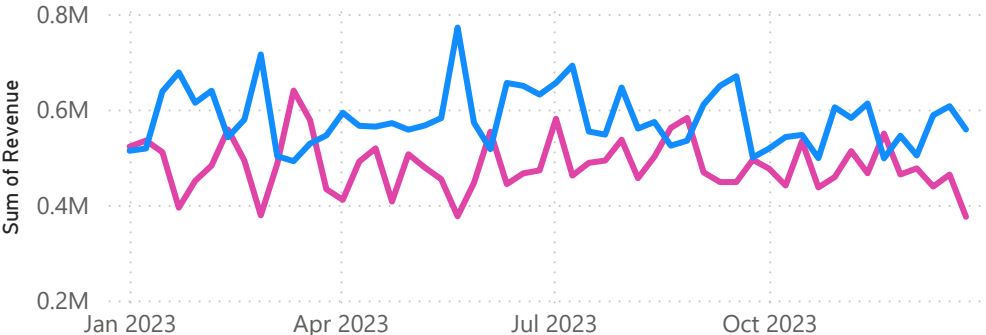
Blue

Gold

Platinum

Revenue by Week

Gender ● F ● M



Customer_Job	Sum of Revenue	Sum of Interest_Earned	Sum of Income
Blue-collar	6904279	952801	72262158
Businessman	17387832	2539390	186959919
Govt	8111701	1160016	88773989
Retirees	4535184	630359	48675030
Selfemployed	8261758	1119742	75313288
White-collar	10114656	1441074	103930055
Total	55315410	7843382	575914439

Week_Start_Date

All

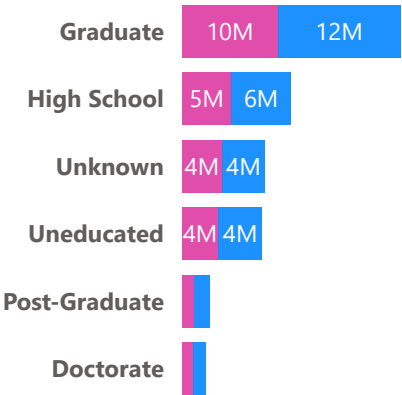
M

30M

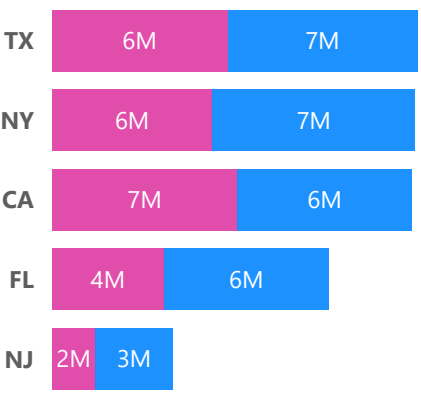
F

25M

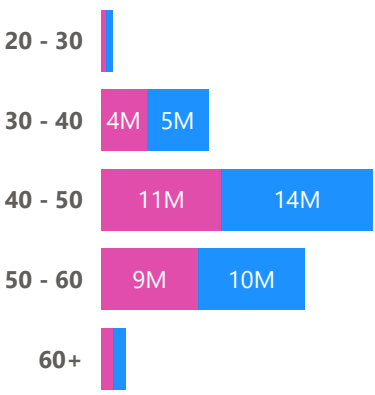
Revenue by Education



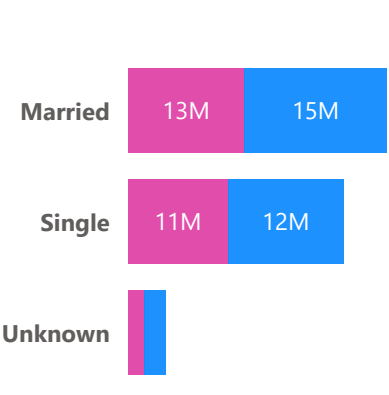
Top 5 States by Revenue



Revenue by Age Group



Revenue by Marital Status



Revenue by Income Group

