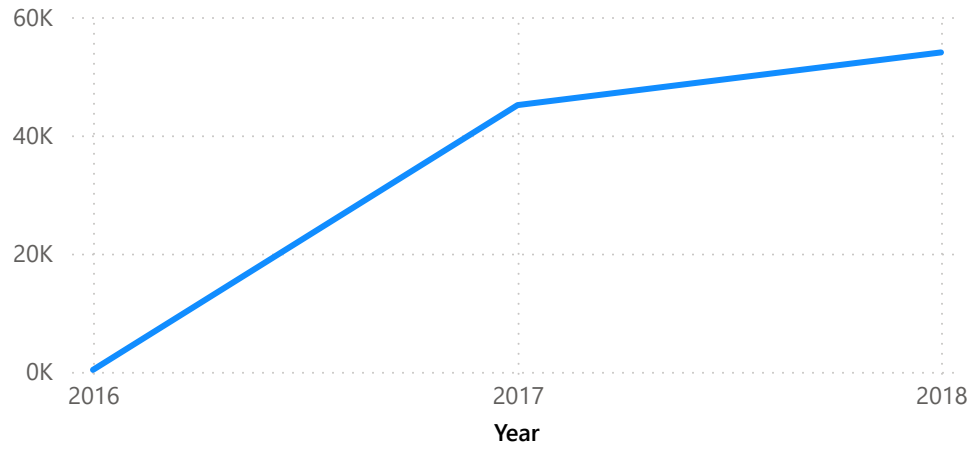
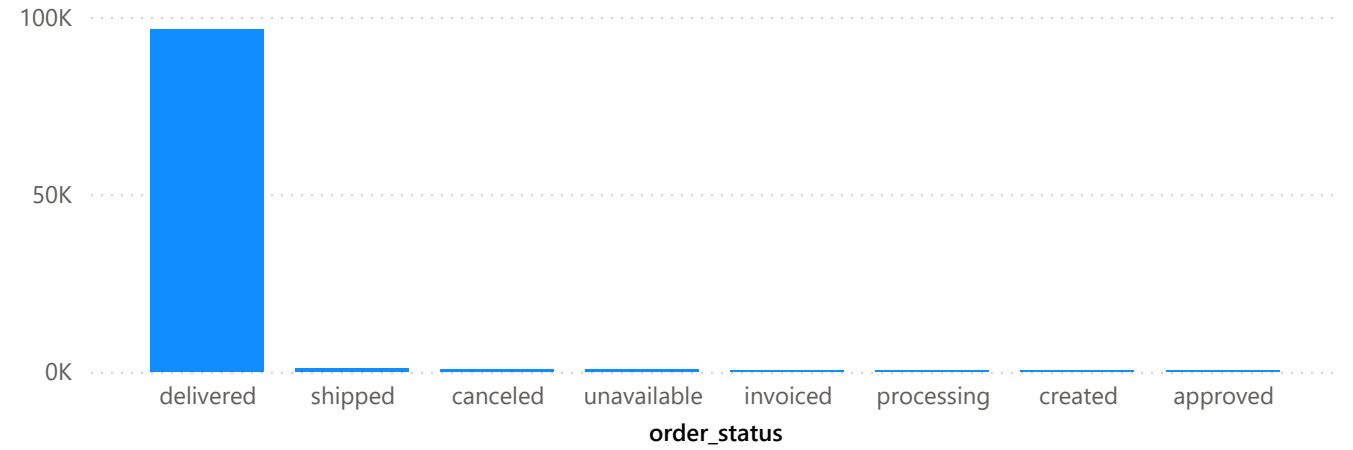


Count of order\_id by Year



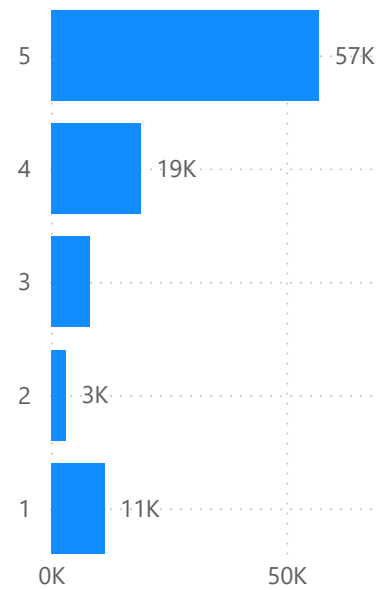
Count of order\_id by order\_status



12.50

Average of Delivery\_Days

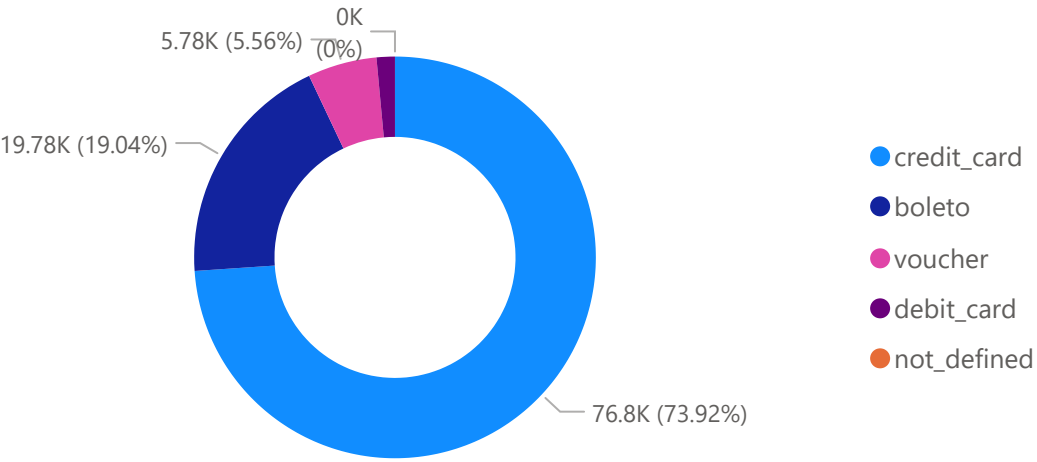
Count of review\_id by review\_score



Average of geolocation\_lat, Average of geolocation\_lng and Sum of Delivery\_Days by customer\_state



Count of payment\_type by payment\_type



seller\_id Sum of Revenue

0015a82c2db000af6aaaf3ae2ecb0532	2,748.06
001cca7ae9ae17fb1caed9dfb1094831	33,934.17
001e6ad469a905060d959994f1b41e4f	267.94
002100f778ceb8431b7a1020ff7ab48f	2,028.16
003554e2dce176b5555353e4f3555ac8	139.38
004c9cd9d87a3c30c522c48c4fc07416	23,263.94
00720abe85ba0859807595bbf045a33b	1,323.48
00ab3eff1b5192e5f1a63bcecfec11c8	110.08
00d8b143d12632bad99c0ad66ad52825	137.10
00ee68308b45bc5e2660cd833c3f81cc	23,440.66
00fc707aaaad2d31347cf883cd2dfe10	14,969.99
010543a62bd80aa422851e79a3bc7540	1,447.95
Total	1,58,43,553.24

Sum of payment\_value by Month

