

1091448474

Total Revenue

260961

Total Shipments

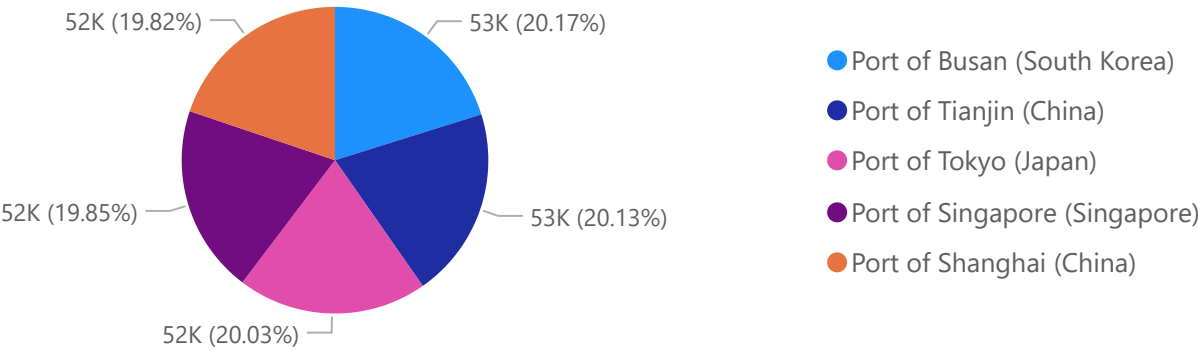
324

Avg Weight

1.57

Avg Volume

Total Shipments by Destination Port

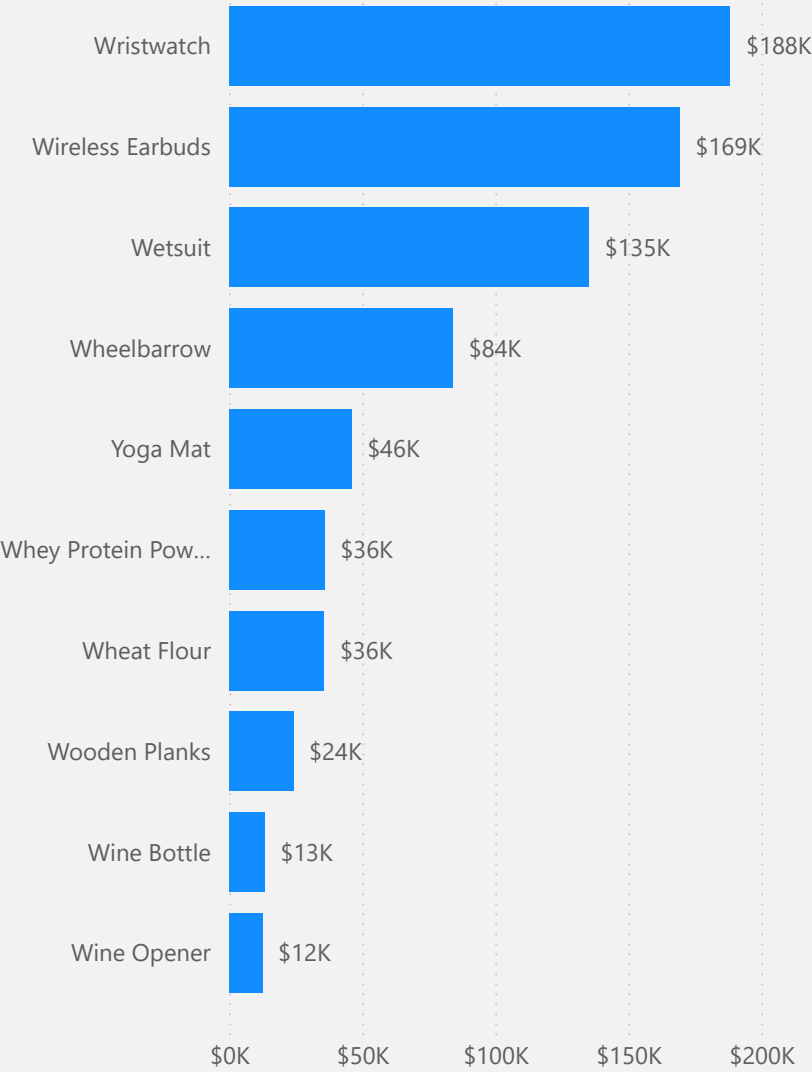


Total Revenue by Destination Port

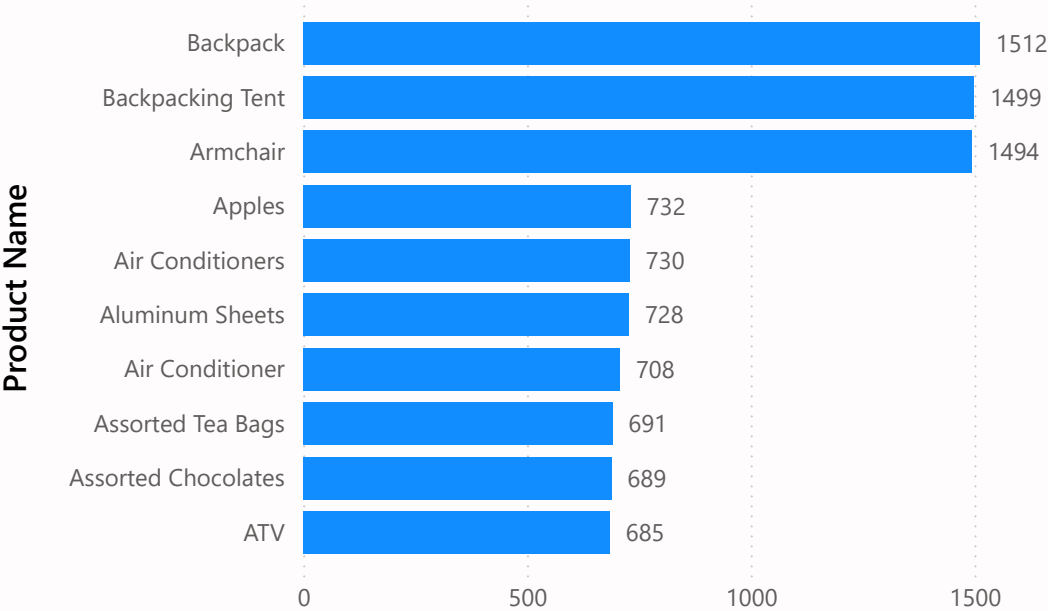


Sum of price\_usd by Product Name

Product Name



Total Shipments by Product Name



Total Revenue by Product Name



Product Name	Sum of price_usd	Sum of Volume (m3)	Sum of weight (kg)	Destination Port
Air Conditioner	\$1,42,772.11	11.99	10,130.62	Port of Busan (South Korea)
Air Conditioner	\$1,41,801.81	13.54	10,561.49	Port of Shanghai (China)
Air Conditioner	\$1,22,074.96	10.67	8,687.71	Port of Singapore (Singapore)
Air Conditioner	\$1,10,899.51	10.29	7,940.36	Port of Tianjin (China)
Air Conditioner	\$1,27,529.3	10.69	8,538.30	Port of Tokyo (Japan)
Air Conditioners	\$2,42,768.1	44.27	24,611.16	Port of Busan (South Korea)
Air Conditioners	\$2,55,296.95	49.03	25,066.43	Port of Shanghai (China)
Air Conditioners	\$2,76,268.17	49.69	24,474.90	Port of Singapore (Singapore)
Air Conditioners	\$2,36,405.46	44.40	24,166.44	Port of Tianjin (China)
Total	\$1,09,14,48,473.98	4,10,007.91	8,45,27,619.13	

₹ 112.7381

Avg price per kg

\$10,31,78,94,816...

Sum of price\_per\_m3

Avg price per kg and Sum of Volume (m3) by Destination Port




Destination Port      Sum of Volume (m3)      Avg price per kg

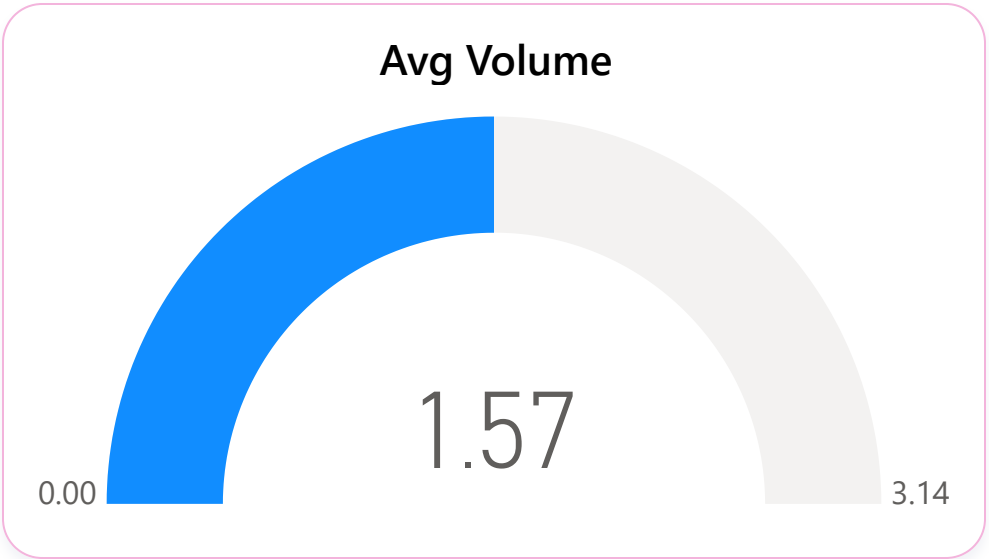
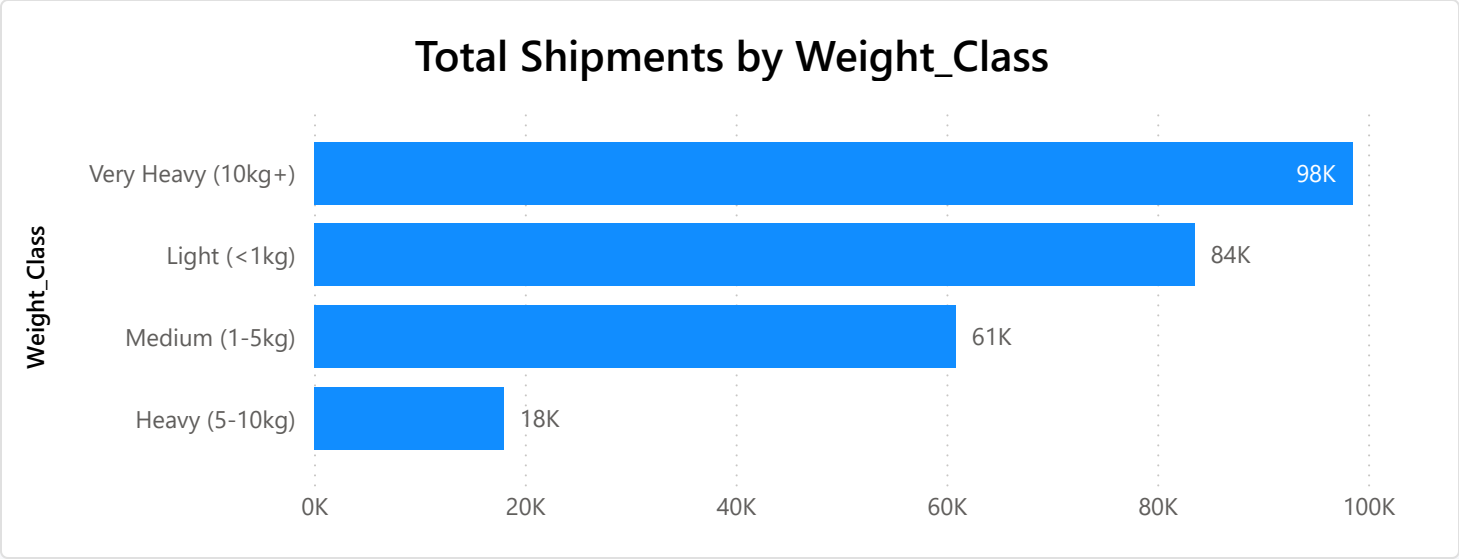
Port of Busan (South Korea)	77,934.41	₹ 110.7764
Port of Shanghai (China)	77,648.14	₹ 110.5345
Port of Singapore (Singapore)	79,761.86	₹ 115.3971
Port of Tianjin (China)	90,068.91	₹ 115.8344
Port of Tokyo (Japan)	84,594.59	₹ 111.1472
Total	4,10,007.91	₹ 112.7381

Destination Port

- Port of Tokyo (Japan)
- Port of Tianjin (China)
- Port of Singapore (Singapore)
- Port of Shanghai (China)
- Port of Busan (South Korea)

Sum of price\_usd by Destination Port





Product Name	Sum of price_usd	Sum of weight (kg)	Sum of Volume (m3)	Total Revenue
Air Conditioner	\$6,45,077.69	45,858.48	57.18	645078
Air Conditioners	\$12,59,048.63	1,24,602.98	233.60	1259049
Aluminum Sheets	\$54,784.98	32,905.37	75.85	54785
Apples	\$65,404.04	1,81,316.51	244.91	65404
Armchair	\$5,37,951.77	39,289.70	1,236.98	537952
Assorted Chocolates	\$11,877.18	513.91	7.84	11877
Assorted Tea Bags	\$6,885.98	344.38	1.17	6886
ATV	\$20,51,420.87	3,80,647.30	2,633.93	2051421
Backpack	\$94,769.03	1,870.68	50.81	94769
Backpacking Tent	\$3,86,790.82	4,480.47	7,258.00	386791
Bag of Flour	\$5,207.56	523.74	9.47	5208
Bag of Rice	\$10,937.72	5,053.88	102.82	10938
Total	\$1,09,14,48,473.98	8,45,27,619.13	4,10,007.91	1091448474

Destination Port, Weight\_Class

☐ Select all

▼

☐ Port of Busan (South Korea)

▼

☐ Port of Shanghai (China)

▼

☐ Port of Singapore (Singapore)

▼

☐ Port of Tianjin (China)

▼

☐ Port of Tokyo (Japan)