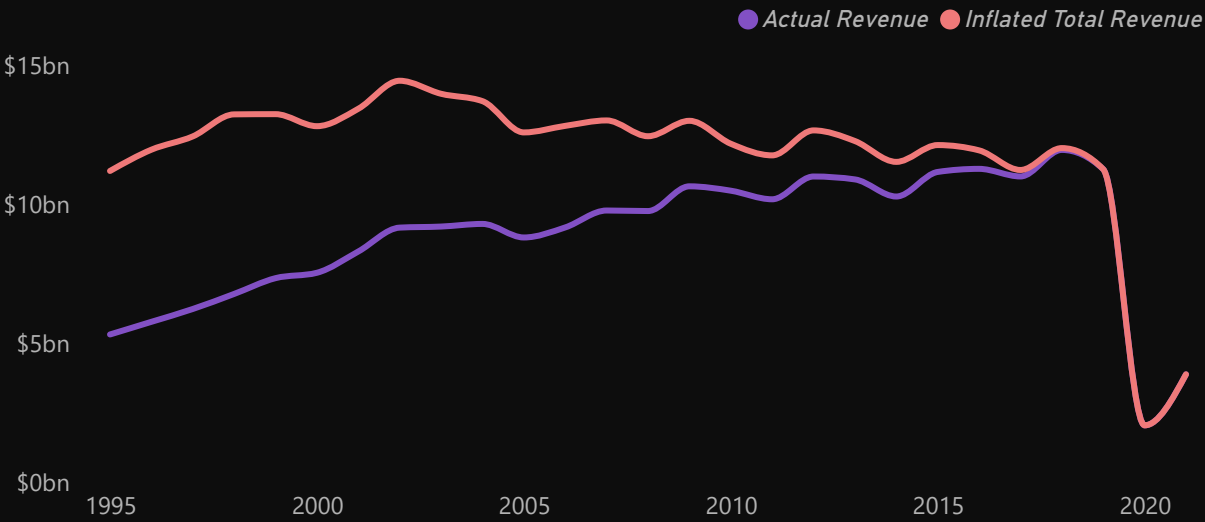




HOLLYWOOD THEATRICAL MARKET SYNOPSIS

Annual Total Gross Revenue Trends

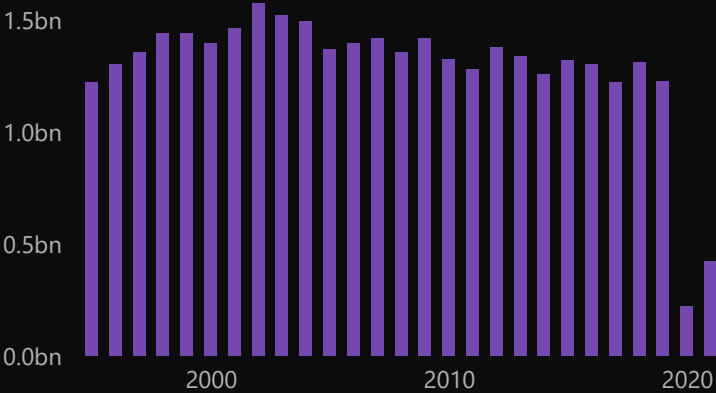


\$235.86bn
Total Gross

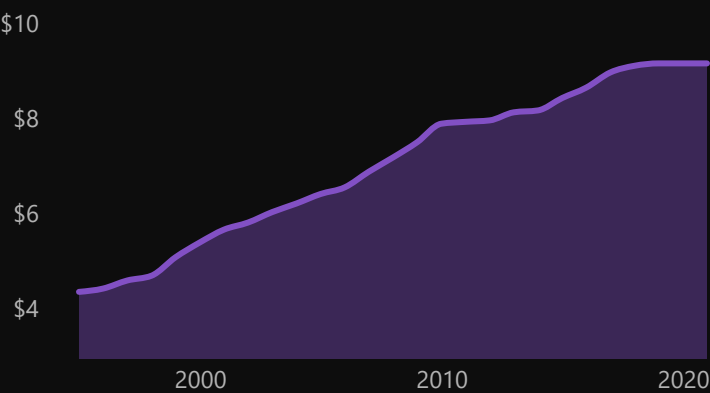
Adventure
Top Grossing Genre

15.46K
Total Movies

Annual Trends in Ticket Sales



Yearly Ticket Price Evolution



Adventure	1102 Movies	\$64,529,536,530 Revenue	0.27 Market Share
Action	1098 Movies	\$49,339,974,493 Revenue	0.21 Market Share
Drama	5479 Movies	\$35,586,177,269 Revenue	0.15 Market Share
Comedy	2418 Movies	\$33,687,992,318 Revenue	0.14 Market Share
Thriller	1186 Movies	\$19,810,201,102 Revenue	0.08 Market Share
Horror	716 Movies	\$13,430,378,699 Revenue	0.06 Market Share
Romantic Comedy	630 Movies	\$10,480,124,374 Revenue	0.04 Market Share
Musical	201 Movies	\$4,293,988,317 Revenue	0.02 Market Share
Documentary	2415 Movies	\$2,519,513,142 Revenue	0.01 Market Share