

\$29.13M

Sum of Revenue

\$104.44

Average of adr

367.94K

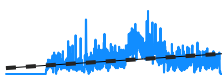
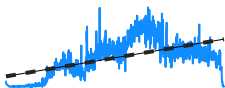
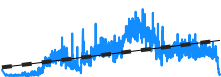
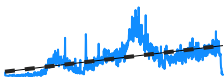
Total Nights

25.80%

Average of Discount

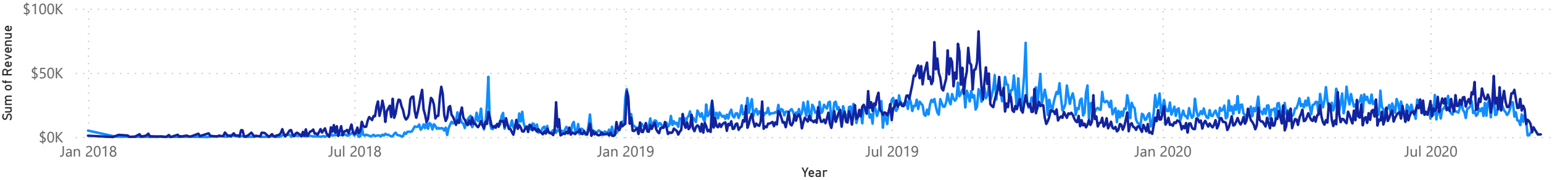
8.69K

Sum of required_car_parking_spaces



Sum of Revenue by Year, Quarter, Month, Day and hotel

hotel City Hotel Resort Hotel



Sum of Revenue by hotel

Year	Sum of Revenue	Sum of required_car_parking_spaces	Parking Percentage
2018	\$37,31,103.0735	1,283.00	2.49%
2019	\$1,54,97,129.4545	5,161.00	2.50%
2020	\$98,96,131.0545	2,248.00	2.05%
Total	\$2,91,24,363.5825	8,692.00	2.36%

