

Sales Analysis Dashboard

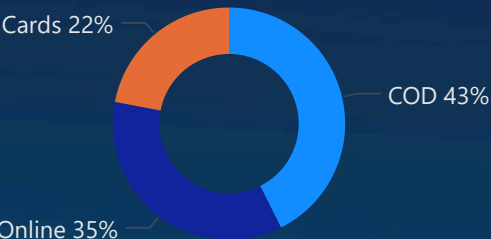
Central

East

South

West

Sales by Payment Mode



Orders

22K

Sales

1.6M

Profit

175K

Ship Days

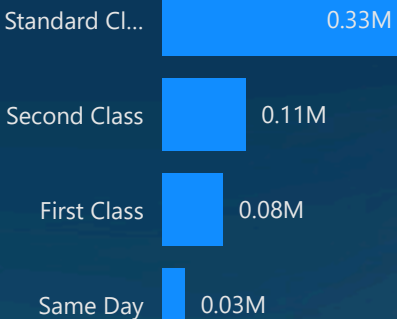
4

Sales by Month

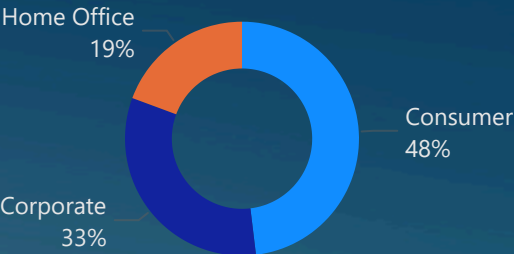
Year ● 2019 ● 2020



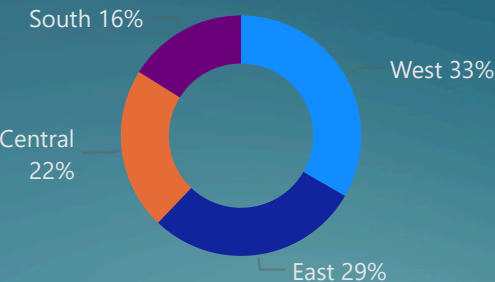
Sales by Ship Mode



Sales by Segment

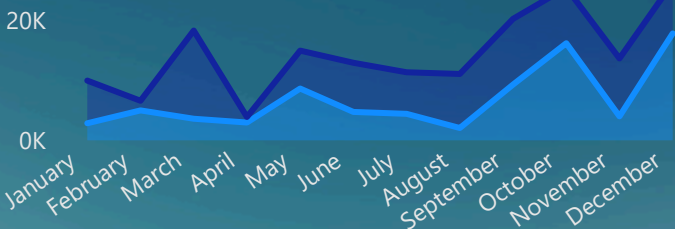


Sales by Region




Profit by Month


Year ● 2019 ● 2020



Sales by Category



Sales by Sub-Category



Profit and Sales by State

