

E-COMMERCE SALES ANALYSIS

\$2.32M

YTD Sales

\$811K

QTD Sales

29.85K

YTD Products Sold

19.70M

YTD Reviews

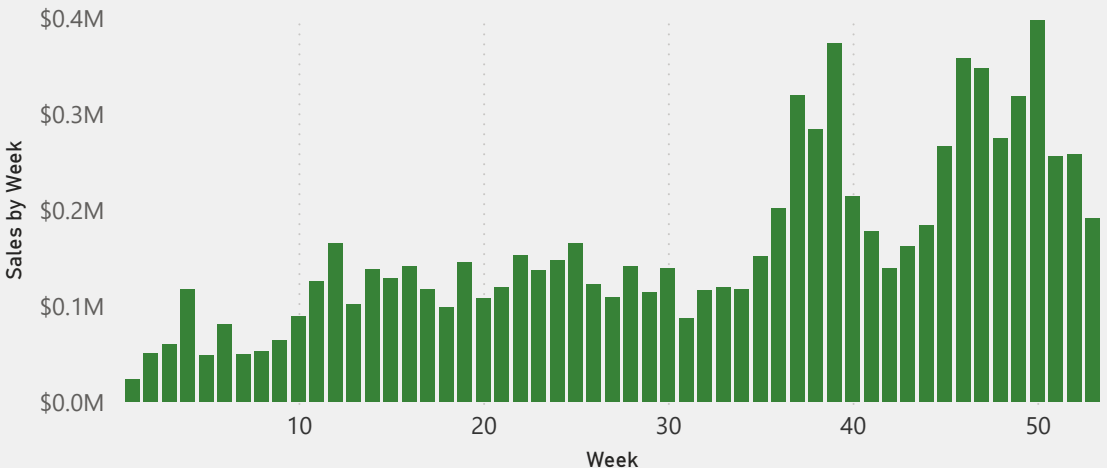
Product Cate...

All

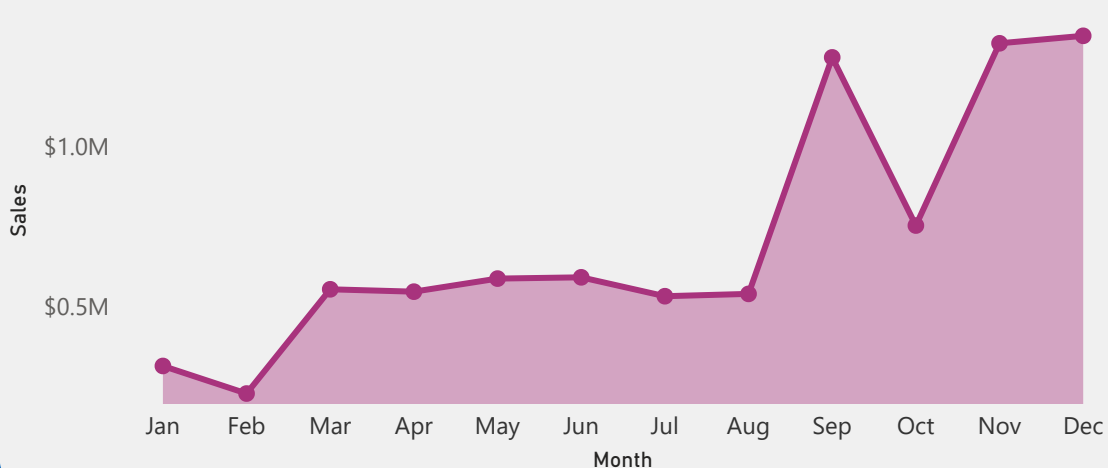
Quarter

All

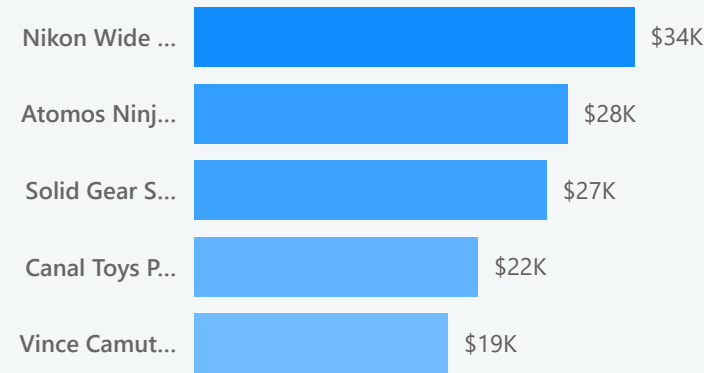
Weekly Sales



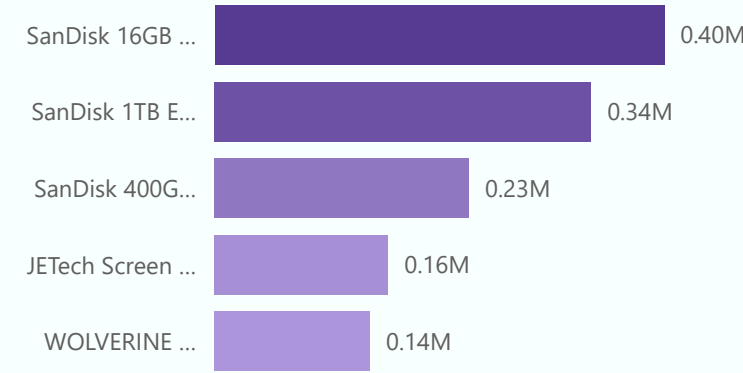
Sales by month



Top 5 Products by YTD Sales



Top 5 Products by YTD Reviews



Sales by Product Category

| Product Category | QTD Sales | YTD Sales | % YTD Sales |
|----------------------|------------|----------------|-------------|
| Mobile & Accessories | \$39,178 | \$39,178.00 | 1.69% |
| Toys | \$30,382 | \$1,11,747.00 | 4.82% |
| Men Clothes | \$1,36,700 | \$3,57,644.00 | 15.41% |
| Car Accessories | \$91,359 | \$3,78,833.00 | 16.33% |
| Camera | \$1,88,381 | \$4,92,521.00 | 21.23% |
| Men Shoes | \$3,25,090 | \$9,40,266.00 | 40.53% |
| Total | \$8,11,090 | \$23,20,189.00 | 100.00% |