

Coffee Sales Dashboard Overview

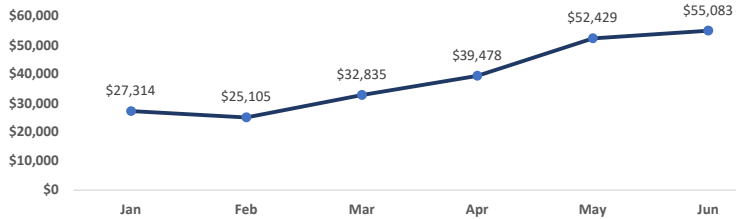
store_location

Astoria

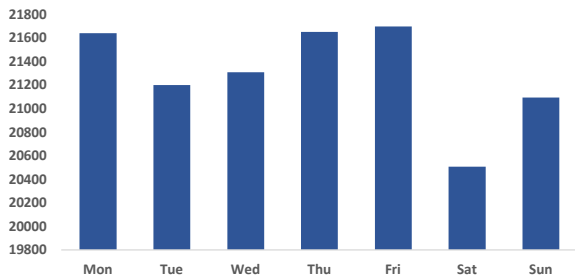
Hell's Kitchen

Lower Manhattan

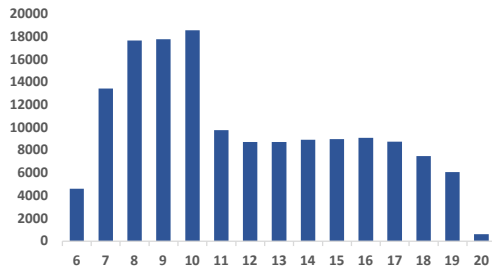
Total Revenue by Month



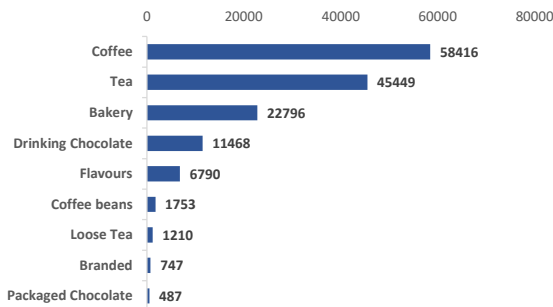
Total Revenue by Week of the Day



Total Revenue by Hour



Transactions by Product Category



Top 15 Products	Transactions	Revenue \$
Brewed Chai tea	17183	\$77,081.95
Gourmet brewed coffee	16912	\$70,034.60
Barista Espresso	16403	\$91,406.20
Hot chocolate	11468	\$72,416.00
Brewed Black tea	11350	\$47,932.00
Brewed herbal tea	11245	\$47,539.50
Scone	10173	\$36,866.12
Organic brewed coffee	8489	\$37,746.50
Drip coffee	8477	\$31,984.00
Premium brewed coffee	8135	\$38,781.15
Pastry	6912	\$25,655.99
Biscotti	5711	\$19,793.53
Brewed Green tea	5671	\$23,852.50
Regular syrup	4979	\$6,084.80
Sugar free syrup	1811	\$2,324.00
Grand Total	144919	\$6,29,498.84