

BANK LOAN REPORT | SUMMARY

MENU

SUMMARY

OVERVIEW

DETAILS

PURPOSE

All

GRADE

All

STATE

All

Total Loan Applications

38.6K

MTD

4.3K

MoM

6.9%

Total Funded Amount

\$435.8M

MTD

\$54.0M

MoM

13.0%

Total Amount Received

\$473.1M

MTD

\$58.1M

MoM

15.8%

Average Interest Rate

12.05%

MTD

12.4%

MoM

3.5%

Average DTI

13.33%

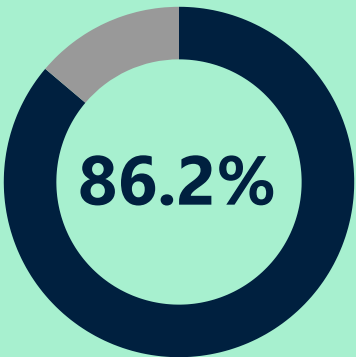
MTD

13.7%

MoM

2.7%

GOOD LOAN ISSUED



good_loan_applications

33K

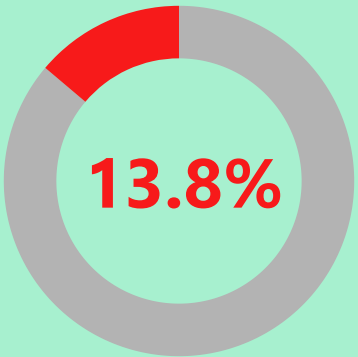
good_loan_funded_amount

\$370.2M

good_loan_received_amount

\$435.8M

BAD LOAN ISSUED



bad_loan_applications

5K

bad_loan_funded_amount

\$65.5M

bad_loan_received_amount

\$37.3M

LOAN STATUS

loan_status	total_loan_applications	total_funded_amount	total_amount_received	MTD_funded_amount	MTD_amount_received	average_interest_rate	average_dti
Current	1098	\$1,88,66,500	\$2,41,99,914	\$39,46,625	\$49,34,318	15.10%	14.72%
Charged Off	5333	\$6,55,32,225	\$3,72,84,763	\$87,32,775	\$53,24,211	13.88%	14.00%
Fully Paid	32145	\$35,13,58,350	\$41,15,86,256	\$4,13,02,025	\$4,78,15,851	11.64%	13.17%
Total	38576	\$43,57,57,075	\$47,30,70,933	\$5,39,81,425	\$5,80,74,380	12.05%	13.33%

BANK LOAN REPORT | OVERVIEW

MENU

SUMMARY

OVERVIEW

DETAILS

SELECT MEASURE

total_loan_applica... ▾

PURPOSE

All ▾

GRADE

All ▾

STATE

All ▾

Total Loan Applications

38.6K

MTD

4.3K

MoM

6.9%

Total Funded Amount

\$435.8M

MTD

\$54.0M

MoM

13.0%

Total Amount Received

\$473.1M

MTD

\$58.1M

MoM

15.8%

Average Interest Rate

12.05%

MTD

12.4%

MoM

3.5%

Average DTI

13.33%

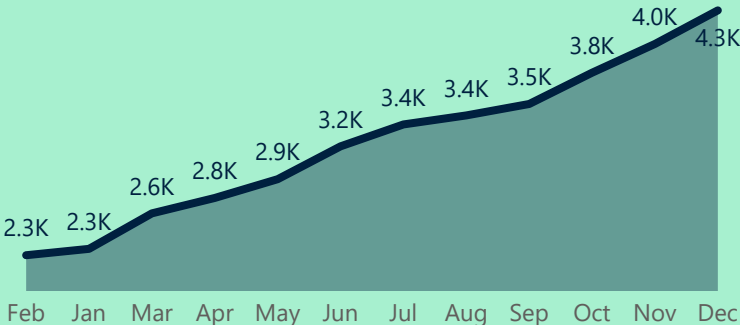
MTD

13.7%

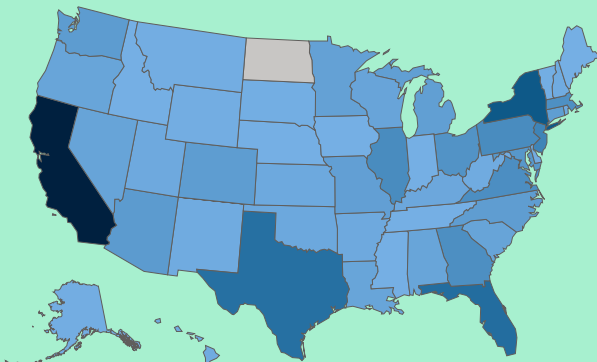
MoM

2.7%

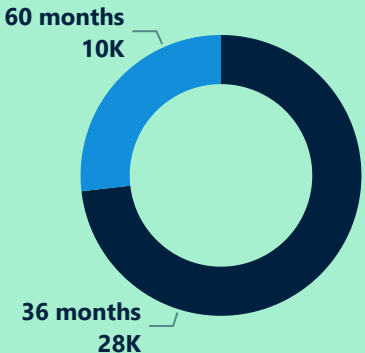
Total Loan Applications by month



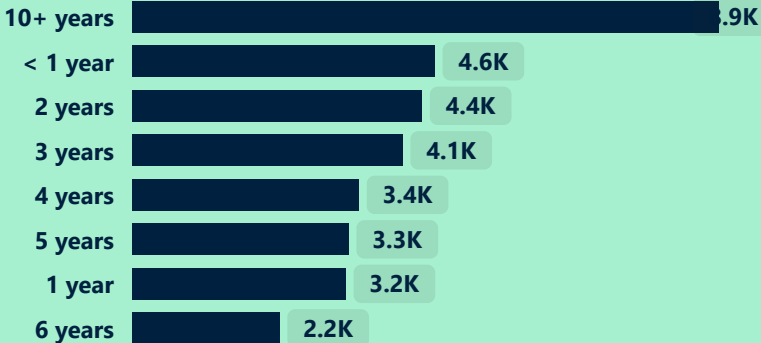
Total Loan Applications by State



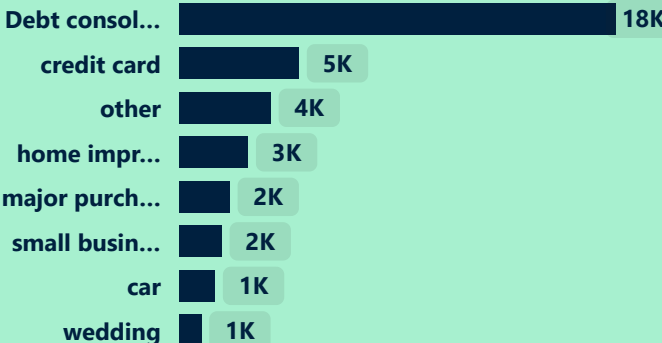
Total Loan Applications by Term



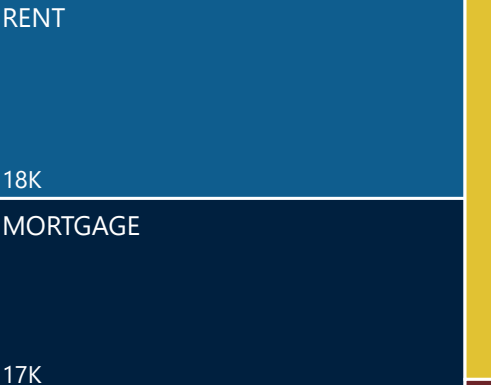
Total Loan Applications by Employee Lenth



Total Loan Applications by Employee Lenth



Total Applications by Home Ownership



BANK LOAN REPORT |OVERVIEW

MENU

SUMMARY

OVERVIEW

DETAILS

PURPOSE

All

GRADE

All

STATE

All

Total Loan Applications

38.6K

MTD

4.3K

MoM

6.9%

Total Funded Amount

\$435.8M

MTD

\$54.0M

MoM

13.0%

Total Amount Received

\$473.1M

MTD

\$58.1M

MoM

15.8%

Average Interest Rate

12.05%

MTD

12.4%

MoM

3.5%

Average DTI

13.33%

MTD

13.7%

MoM

2.7%

ID	PURPOSE	HOME OWNERSHIP	GRADE	ISSUE DATE	TOTAL FUNDED AMOUNT	INTEREST RATE	INSTALLMENT	AMOUNT RECEIVED
1068350	car	MORTGAGE	A	01 January 2021	\$3,500	6.03%	106.53	\$3,835
1072053	car	RENT	E	01 January 2021	\$3,000	18.64%	109.43	\$3,939
1069243	car	RENT	C	05 January 2021	\$12,000	15.96%	421.65	\$3,522
178977	small business	MORTGAGE	B	08 January 2021	\$25,000	9.64%	802.47	\$7,222
190846	home improvement	RENT	E	08 January 2021	\$25,000	13.75%	851.41	\$7,662
191730	Debt consolidation	RENT	E	08 January 2021	\$20,000	14.38%	687.25	\$24,741
192299	other	RENT	D	08 January 2021	\$16,000	12.80%	537.57	\$19,362
192311	Debt consolidation	RENT	B	08 January 2021	\$10,000	9.64%	320.99	\$10,995
192616	Debt consolidation	MORTGAGE	B	08 January 2021	\$12,000	9.96%	386.99	\$13,865
193452	small business	RENT	A	08 January 2021	\$10,000	8.38%	315.12	\$11,344
193586	major purchase	RENT	C	08 January 2021	\$9,000	10.59%	292.91	\$10,545
193630	Debt consolidation	RENT	A	08 January 2021	\$4,000	8.07%	125.48	\$4,443
194565	Debt consolidation	RENT	B	08 January 2021	\$12,000	9.33%	383.45	\$13,801
194762	Debt consolidation	RENT	E	08 January 2021	\$15,450	13.43%	523.78	\$17,924
195618	other	MORTGAGE	D	08 January 2021	\$6,000	12.17%	199.78	\$7,104
195655	Debt consolidation	OWN	B	08 January 2021	\$18,000	9.33%	575.17	\$20,706
196027	Debt consolidation	RENT	B	08 January 2021	\$3,000	9.01%	95.42	\$3,433
196148	Debt consolidation	RENT	B	08 January 2021	\$15,000	9.01%	477.07	\$17,164