

## HYPER STORE SALES DASHBOARD

Central

East

South

West

Sales

2M

Quantity

22K

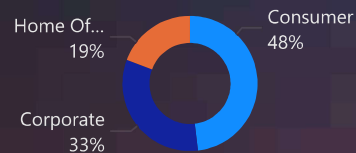
Profit

175K

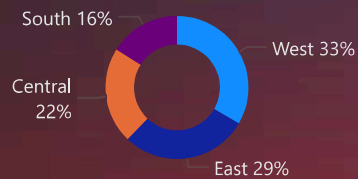
AvgDelivery

4

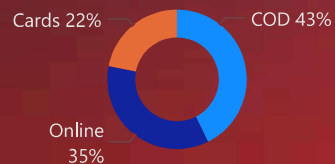
### Sum of Sales by Segment



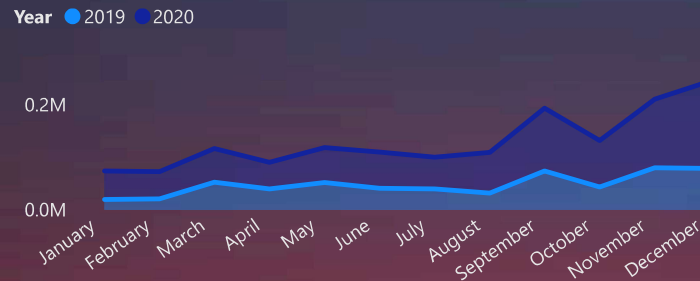
### Sum of Sales by Region



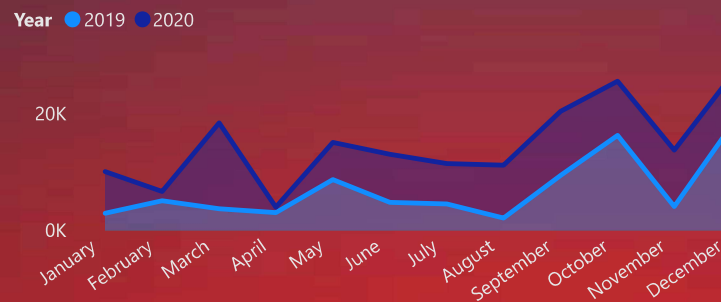
### Sum of Sales by Payment Mode



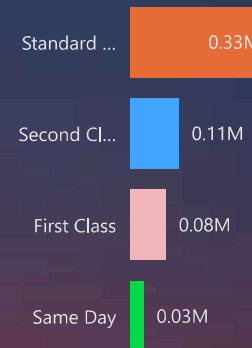
### Monthly Sales by YoY



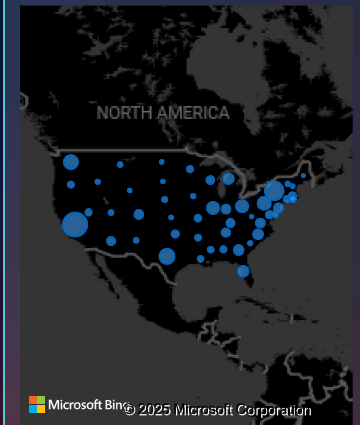
### Monthly Profit by YoY




### Sales by Ship Mode



### Sum of Sales and Sum of Profit by State



### Sales by category



### Sales by Sub category

