



Year, SALE TYPE

2022

PAYMENT MODE, Total S...

Cash

Year

☐ 2022

2752

Total Selling Value

11%

Profit %

268

Profit

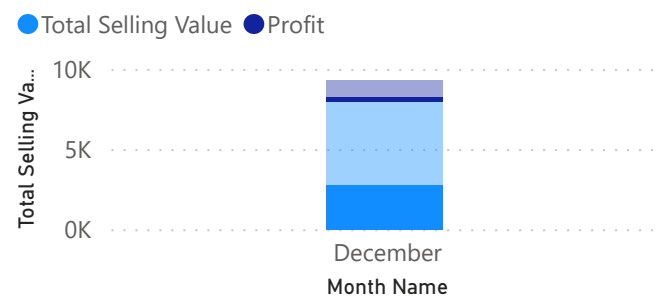
33

QUANTITY

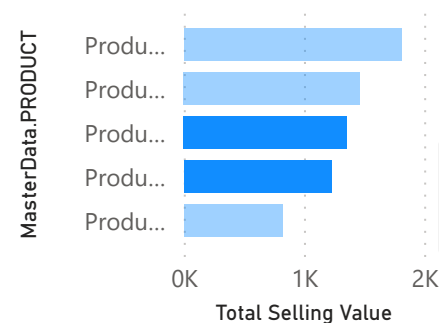
Month Name

- ☐ January
- ☐ February
- ☐ March
- ☐ April
- ☐ May
- ☐ June
- ☐ July
- ☐ August
- ☐ September
- ☐ October
- ☐ November
- ☒ December

Total Selling Value and Profit by Month Name



Total Selling Value by MasterData.PRODUCT



Kg

First MasterData.UOI

Total Selling Value by SALE TYPE



... ● Direct Sales ▶

Total Selling Value by PAYMENT MODE




... ● Cash

2752

Total Selling Value

Total Selling Value by MasterData.CATEGORY



Total Selling Value by DATE

