



Overview Analysis

Time Analysis

Details



Developed By
Vikash Chaudhary



Uber Trip Analysis | Overview Analysis

Date

6/1/2024

6/30/2024

City

All

103.7K

Total Bookings

\$1.6M

Total Booking Value

\$15.0

Avg Booking Value

349K Miles

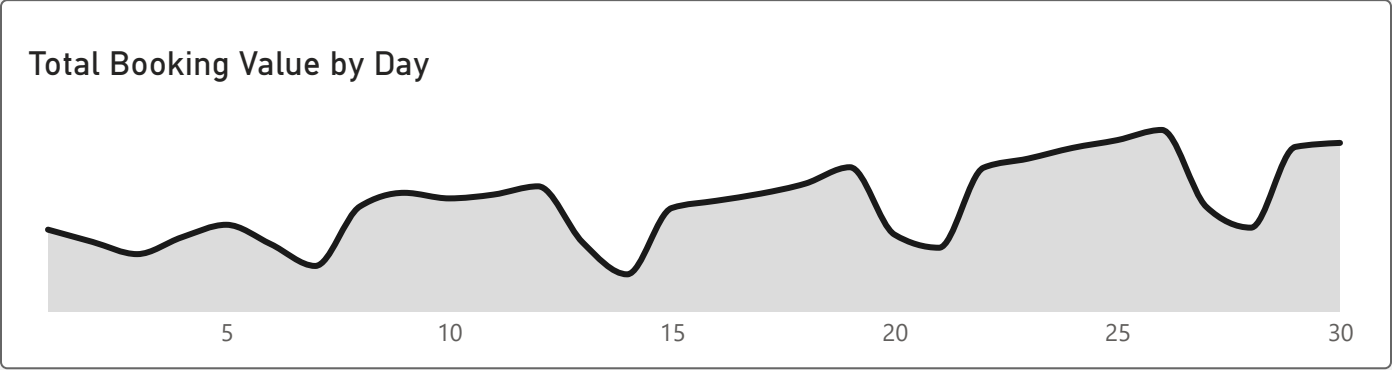
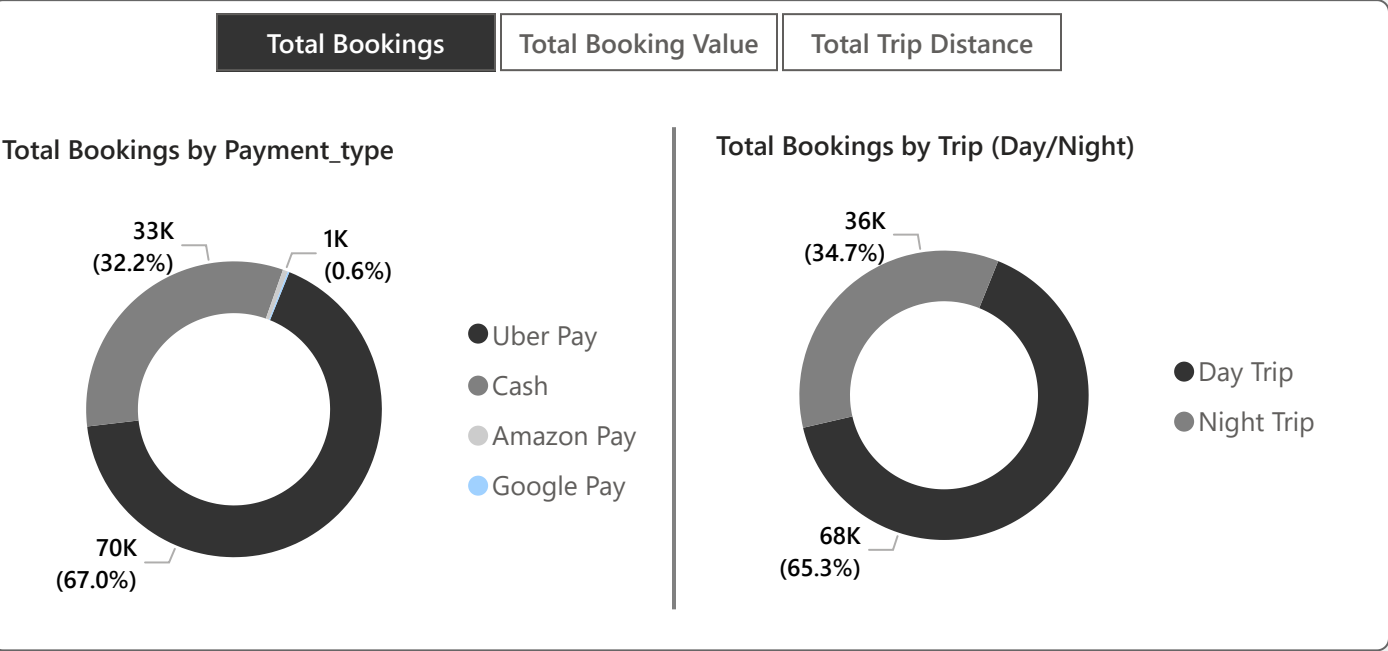
Total Trip Distance

3 Miles

Avg Trip Distance

16 min

Avg Trip Time



Location Analysis

Most Frequent Pickup Point

Penn Station/Madison Sq West

Most Frequent Dropoff Point

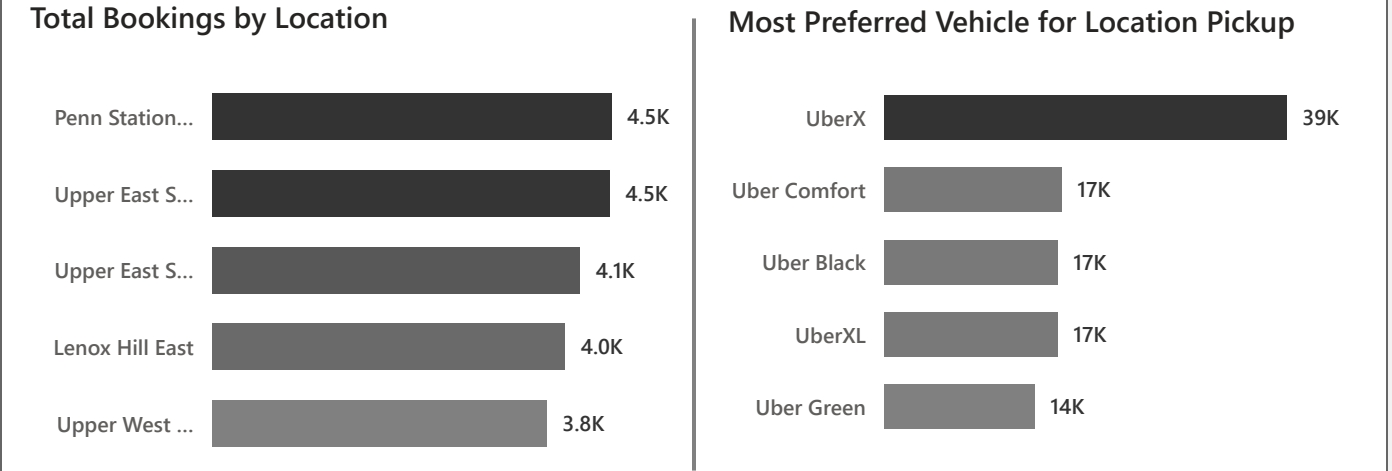
Upper East Side North

Farthest Trip

Pickup: Lower East Side - Drop-off: Crown Heights North (144.1 miles)

Vehicle Type Analysis

Vehicle	Total Bookings	Total Booking Value	Avg Booking Value	Total Trip Distance
UberX	38744	\$583,880	\$15	131,496
Uber Comfort	17078	\$253,995	\$15	56,790
Uber Black	16710	\$250,192	\$15	56,149
UberXL	16698	\$249,424	\$15	55,721
Uber Green	14498	\$216,181	\$15	48,778





Uber Trip Analysis | Time Analysis

Date

6/1/2024

6/30/2024

City

All

103.7K
Total Bookings

\$1.6M
Total Booking Value

\$15.0
Avg Booking Value

349K Miles
Total Trip Distance

3 Miles
Avg Trip Distance

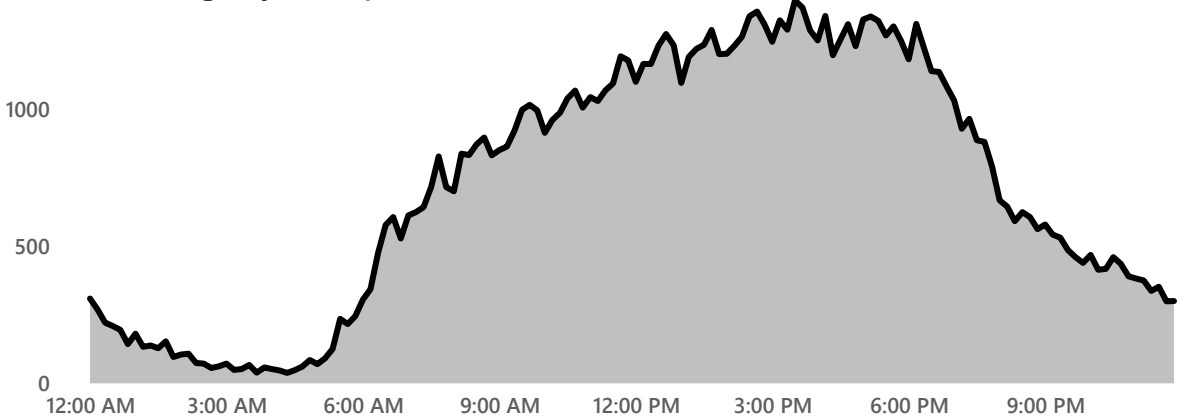
16 min
Avg Trip Time

Total Bookings

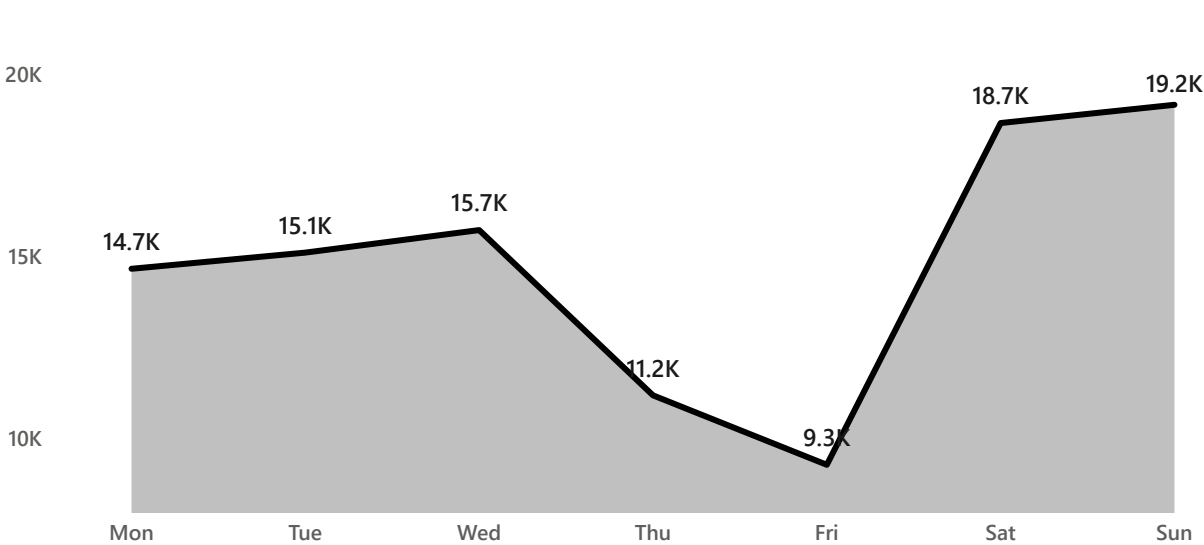
Total Booking Value

Total Trip Distance

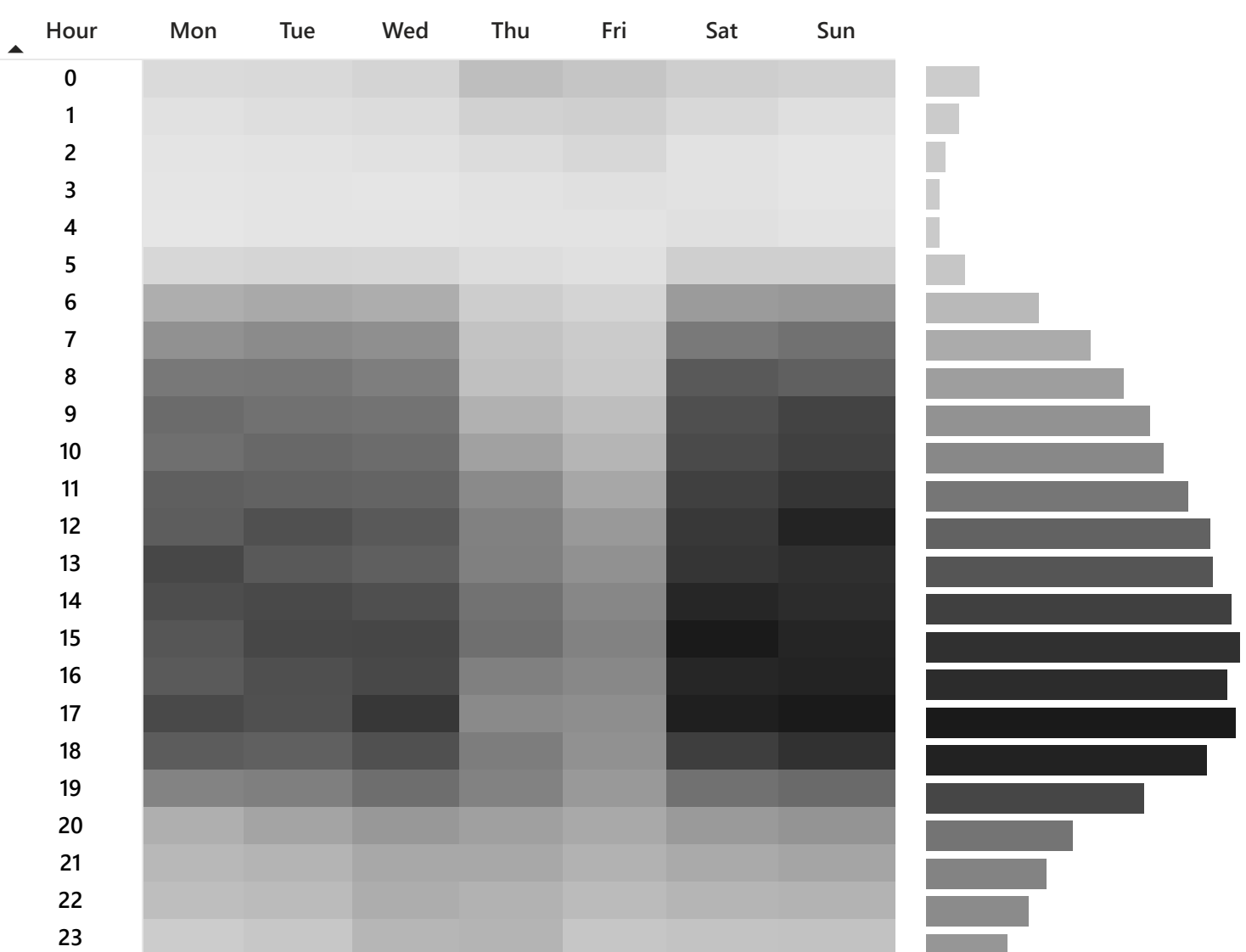
Total Bookings by Pickup Time



Total Bookings by Day Name



Total Bookings by Hour & Day



Overview Analysis

Time Analysis

Details



Developed By
Vikash Chaudhary





Overview Analysis

Time Analysis

Details



Developed By
Vikash Chaudhary



Uber Trip Analysis | Details



Trip ID	Pickup Date	Pickup Hour	Vehicle	Payment_type	No. of passenger	Trip Distance	Booking Value	Pickup Location	Total Bookings
1	Saturday, June 01, 2024	12:42:50 AM	UberX	Uber Pay	1	5.60	\$21.5	East Village	1.0
2	Saturday, June 01, 2024	12:06:29 AM	Uber Black	Cash	1	1.72	\$8.0	Lincoln Square East	1.0
3	Saturday, June 01, 2024	12:08:05 AM	Uber Black	Cash	1	3.41	\$13.0	Sutton Place/Turtle Bay North	1.0
4	Saturday, June 01, 2024	12:28:20 AM	UberX	Cash	1	1.81	\$9.0	Prospect-Lefferts Gardens	1.0
5	Saturday, June 01, 2024	12:38:05 AM	Uber Black	Cash	1	1.89	\$8.0	Garment District	1.0
6	Saturday, June 01, 2024	12:06:00 AM	UberX	Cash	6	3.29	\$14.0	Central Harlem	1.0
7	Saturday, June 01, 2024	12:40:41 AM	UberX	Cash	2	2.05	\$8.5	Lincoln Square East	1.0
8	Saturday, June 01, 2024	12:32:01 AM	Uber Comfort	Cash	2	3.54	\$12.5	Clinton East	1.0
9	Saturday, June 01, 2024	12:20:27 AM	Uber Green	Cash	1	1.10	\$5.5	Clinton East	1.0
10	Saturday, June 01, 2024	12:54:40 AM	UberX	Uber Pay	2	1.90	\$11.6	Lenox Hill East	1.0
11	Saturday, June 01, 2024	12:18:51 AM	UberXL	Uber Pay	1	6.66	\$28.5	Clinton East	1.0
12	Saturday, June 01, 2024	12:17:18 AM	Uber Comfort	Uber Pay	2	13.12	\$36.5	Kips Bay	1.0
13	Saturday, June 01, 2024	12:00:31 AM	Uber Green	Cash	1	12.59	\$37.0	JFK Airport	1.0
14	Saturday, June 01, 2024	12:21:51 AM	UberXL	Cash	1	1.10	\$5.5	Clinton East	1.0
15	Saturday, June 01, 2024	12:29:31 AM	UberX	Cash	1	9.00	\$27.0	Morningside Heights	1.0
Total					146478	348,933.81	\$1,553,672.8		103728.0