

Cucumber Report

Sep 29, 2025 2:04:47 PM

Start : Sep 29, 1:59:05.292 PM

End : Sep 29, 2:04:25.526 PM

Duration : 5 m 20.234 s

Features

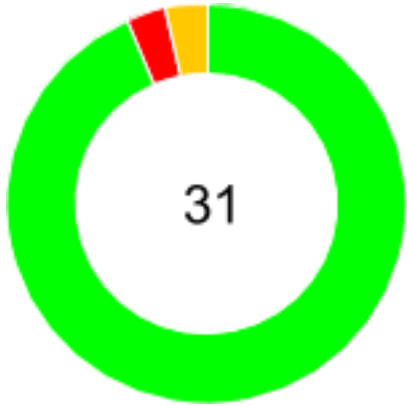
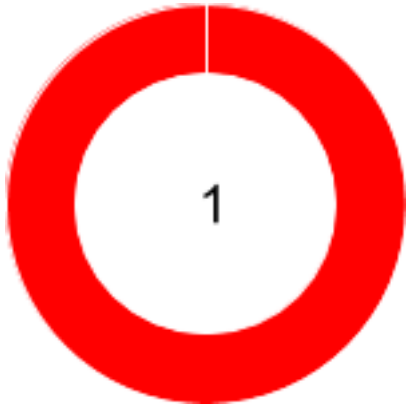
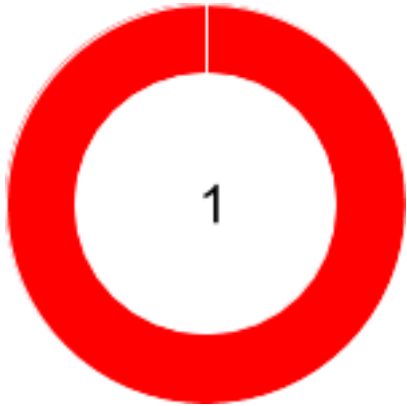
Scenarios

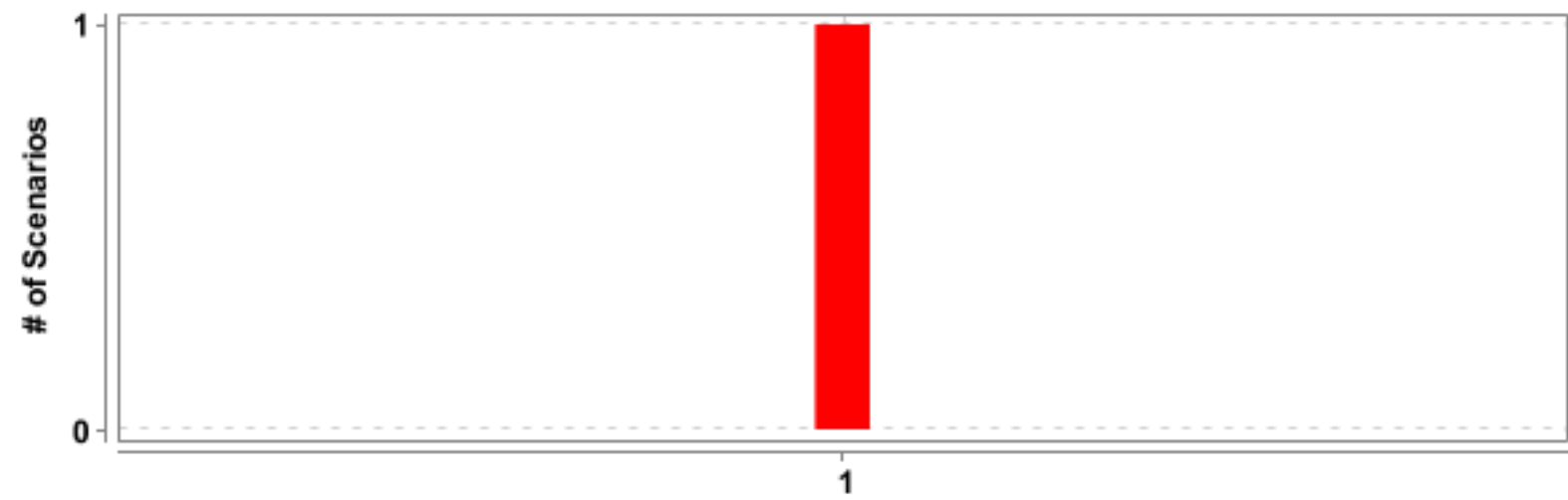
Steps

PASSED - 0
FAILED - 1
SKIPPED - 0

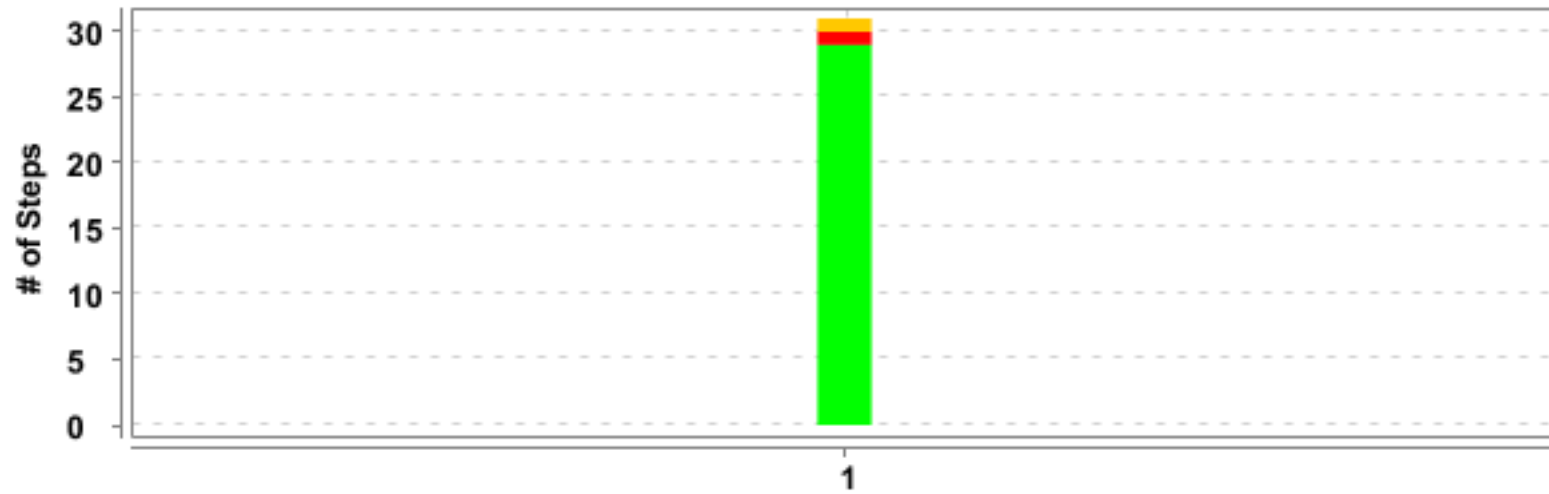
PASSED - 0
FAILED - 1
SKIPPED - 0

PASSED - 29
FAILED - 1
SKIPPED - 1




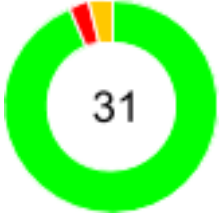


#	Feature Name	T	P	F	S	Duration
1	Launch and Verify Appian Process	1	0	1	0	5 m 20.234 s

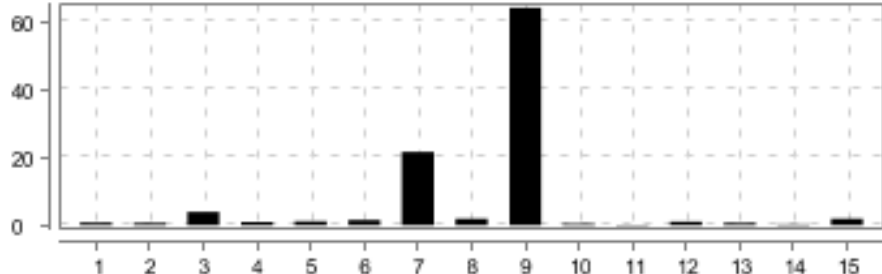
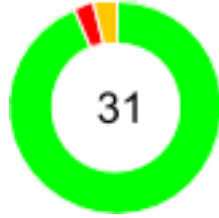


#	Feature Name	Scenario Name	T	P	F	S	Duration
1	<u>Launch and Verify Appian Process</u>	<u>Launch Appian process and verify Work Type = 'Amend Details' and Work sub-type = 'Letter of Authority'</u>	31	29	1	1	5 m 19.953 s

(F)- Launch and Verify Appian Process

FAILED	DURATION - 5 m 20.234 s	Scenarios		Steps	
/ 1:59:05.292 PM // 2:04:25.526 PM /		Total - 1	1	Total - 31	31
		Pass - 0		Pass - 29	
		Fail - 1		Fail - 1	
		Skip - 0		Skip - 1	

(S)- Launch Appian process and verify Work Type = 'Amend Details' and Work sub-type = 'Letter of Authority'

<div>FAILED</div> <div>DURATION - 5 m 19.953 s</div>			Steps	
/ 1:59:05.573 PM // 2:04:25.526 PM /			Total - 31	
Launch and Verify Appian Process			Pass - 29	
@AppianProcess1			Fail - 1	
			Skip - 1	

#	Step / Hook Details	Status	Duration
1	Given I open appian login page "https://bpm-uat.targetgroup.corp.local/suite/tempo/news/participating"	PASSED	0.776 s
2	When I enter appian username "VIKASHKUMA" and password "Todayis10%"	PASSED	0.621 s
3	And I click on the appian login button	PASSED	3.893 s
4	Then I should be navigated to appian home page	PASSED	0.917 s
5	When I click on the Actions tab	PASSED	1.114 s
6	And I scroll down and click on Launch Appian Process	PASSED	1.473 s
7	And I select the portfolio name "Chetwood" and click on Next	PASSED	21.674 s
8	And I enter the account number "120032" in the Entity Id field and click on Next	PASSED	1.898 s
9	And I select worktype "Client Correspondence", worksubtype "Returned Cheque" and user group "CSL1"	PASSED	1 m 4.313 s
10	And I enter notes "Test notes for UW" in the Summary Text and Notes field	PASSED	0.441 s
11	And I click on Launch Process	PASSED	0.171 s
12	Then The Process Launch Confirmation screen should be displayed and closed	PASSED	1.032 s
13	When I navigate to the TASK tab	PASSED	0.682 s
14	And I open Single Step Tasks	PASSED	0.272 s
15	And I click on Show Report Filters	PASSED	1.872 s

#	Step / Hook Details	Status	Duration
16	And I filter with portfolio "Chetwood", worktype "Client Correspondence" and worksubtype "Returned Cheque"	PASSED	1 m 4.120 s
17	Then The launched process should be displayed as a task	PASSED	0.030 s
18	When I select the respective "Returned Cheque" task and click on it	PASSED	0.177 s
19	And I click on the Accept Task button	PASSED	7.384 s
20	And I click on the Complete Task button	PASSED	1.673 s
21	And I enter notes "Customer Management" in the UW Summary Notes field and click on Submit button	PASSED	23.086 s
22	Given I open UWUat login page "https://uat1-servicing.targetgroup.corp.local/SignOnUAT/login.xhtml"	PASSED	0.648 s
23	When I enter UWUat username "VIKASHKUMA" and password "Todayis121%Vikash"	PASSED	0.311 s
24	And I click on the UWUat login button	PASSED	1.742 s
25	And I validate the UW home screen is displayed	PASSED	0.007 s
26	And I click on Chetwood BAU and validate the Chetwood home page is displayed	PASSED	10.208 s
27	And I enter account number "120032" in the Agreement Number field and click on search	PASSED	21.302 s
28	And I click on Account Detail and validate the popup is displayed	PASSED	8.756 s
29	And I click on the Verified button and validate the Account Detail home page is displayed	PASSED	0.252 s
30	And I click on the Diary tab and validate that a new entry is created in the diary "120032"	FAILED	22.139 s
	<p>org.openqa.selenium.NoSuchElementException: no such element: Unable to locate element: {"method":"xpath","selector":"//table[@id='CustomerDiary']/tbody//tr[1]/td[2]"} (Session info: chrome=140.0.7339.186) For documentation on this error, please visit: https://www.seleniumhq.org/exceptions/no_such_element.html Build info: version: '3.141.59', revision: 'e82be7d358', time: '2018-11-14T08:17:03' System info: host: 'AZRAVD-DWS-145', ip: '10.120.9.71', os.name: 'Windows 10', os.arch: 'x86', os.version: '10.0', java.version: '1.8.0_462' Driver info: org.openqa.selenium.chrome.ChromeDriver Capabilities {acceptInsecureCerts: false, browserName: chrome, browserVersion: 140.0.7339.186, chrome: {chromedriverVersion: 140.0.7339.82 (bc93617e21c3..., userDataDir: C:\Users\VIKASH~1.KUM\AppData..., fedcm:accounts: true, goog:chromeOptions: {debuggerAddress: localhost:55356}, javascriptEnabled: true, networkConnectionEnabled: false, pageLoadStrategy: normal, platform: WINDOWS, platformName: WINDOWS, proxy: Proxy(), setWindowRect: true, strictFileInteractability: false, timeouts: {implicit: 0, pageLoad: 300000, script: 30000}, unhandledPromptBehavior: dismiss and notify, webauthn:extension:credBlob: true, webauthn:extension:largeBlob: true, webauthn:extension:minPinLength: true, webauthn:extension:prf: true, webauthn:virtualAuthenticators: true} Session ID: 315685f1121c83e0a774ccff32b0ad06 *** Element info: {Using=xpath, value=//table[@id='CustomerDiary']/tbody//tr[1]/td[2]}</p> <p>at sun.reflect.NativeConstructorAccessorImpl.newInstance0(Native Method) at sun.reflect.NativeConstructorAccessorImpl.newInstance(NativeConstructorAccessorImpl.java:62) at sun.reflect.DelegatingConstructorAccessorImpl.newInstance(DelegatingConstructorAccessorImpl.java:45) at java.lang.reflect.Constructor.newInstance(Constructor.java:423) at org.openqa.selenium.remote.http.W3CHttpResponseCodec.createException(W3CHttpResponseCodec.java:187) at org.openqa.selenium.remote.http.W3CHttpResponseCodec.decode(W3CHttpResponseCodec.java:122) at org.openqa.selenium.remote.http.W3CHttpResponseCodec.decode(W3CHttpResponseCodec.java:49) at org.openqa.selenium.remote.HttpCommandExecutor.execute(HttpCommandExecutor.java:158) at org.openqa.selenium.remote.service.DriverCommandExecutor.execute(DriverCommandExecutor.java:83) at org.openqa.selenium.remote.RemoteWebDriver.execute(RemoteWebDriver.java:552) at org.openqa.selenium.remote.RemoteWebDriver.findElement(RemoteWebDriver.java:323) at org.openqa.selenium.remote.RemoteWebDriver.findElementByXPath(RemoteWebDriver.java:428) at org.openqa.selenium.By\$ByXPath.findElement(By.java:353)</p>		

#	Step / Hook Details	Status	Duration
	<pre>at org.openqa.selenium.remote.RemoteWebDriver.findElement(RemoteWebDriver.java:315) at org.openqa.selenium.support.pagefactory.DefaultElementLocator.findElement(DefaultElementLocator.java:69) at org.openqa.selenium.support.pagefactory.internal.LocatingElementHandler.invoke(LocatingElementHandler.java:38) at com.sun.proxy.\$Proxy22.getText(Unknown Source) at pages.Base.extractTrimmedNumber(Base.java:372) at pages.AppianUATPage.validateAccountEntryInDiaryTab(AppianUATPage.java:326) at stepdefinitions.AppianUATDefinitions. i_click_on_the_diary_tab_and_validate_that_a_new_entry_is_created_in_the_diary(AppianUATDefinitions.java:124) at ?.I click on the Diary tab and validate that a new entry is created in the diary "120032"(file:///H:/Automation_Workspace/UWAppian/com. UWAppianAutomation/src/test/resources/features/AppianUAT.feature:34) * Not displayable characters are replaced by '?'. </pre>		
31	And I logout the UW application	SKIPPED	0.017 s