



Total Opening Price

3.28M

Total Closing Price

3.28M

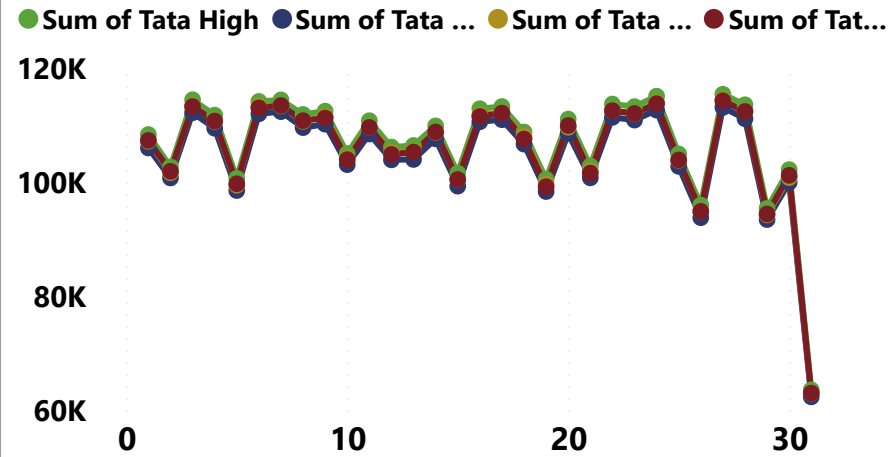
Total High Price

3.32M

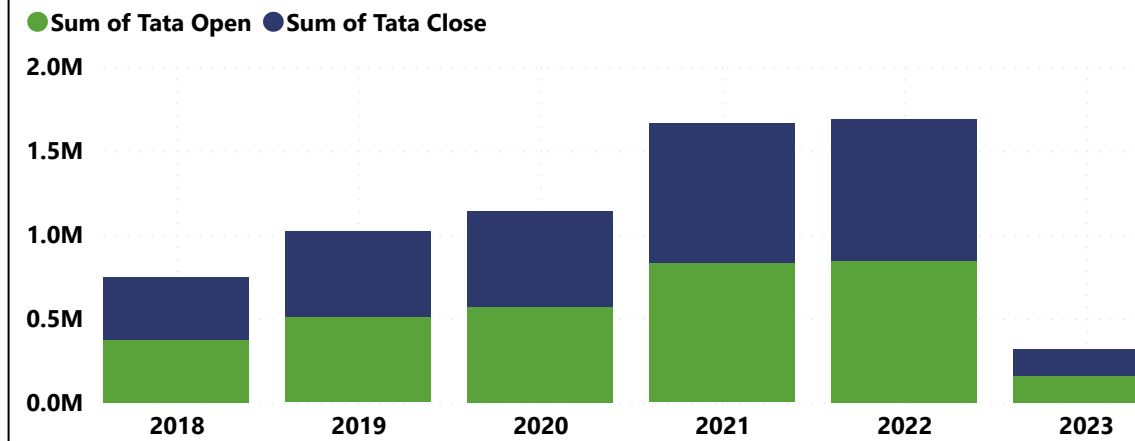
Total Low Price

3.28M

TCS Stock Day

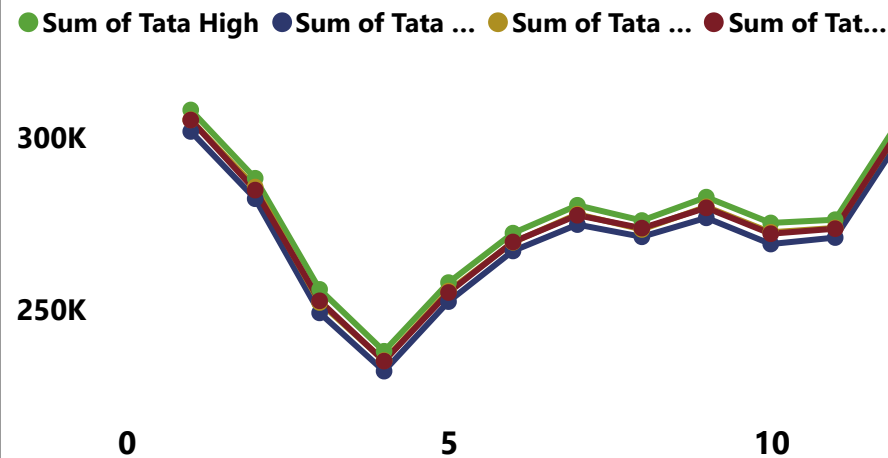


Tata Consultancy Market Summary



Year	Quarter	Month	Day	Sum of Tata Open	Sum of Tata Close	Sum of Tata Low	Sum of Tata High
2018	Q1	3	26	1409.50	1408.50	1390.78	1413.70
2018	Q1	3	23	1401.00	1409.07	1399.03	1417.05
2018	Q1	3	16	1434.40	1412.85	1402.50	1436.00
2018	Q1	3	20	1410.00	1432.43	1409.50	1436.60
2018	Q1	3	19	1414.50	1415.50	1410.00	1424.00
2018	Q1	3	22	1429.97	1415.68	1411.28	1437.97
2018	Q1	3	27	1412.50	1423.85	1411.53	1431.50
2018	Q1	3	28	1417.95	1424.57	1412.50	1437.50
2018	Q2	4	2	1420.00	1454.82	1420.00	1457.00
2018	Q1	3	21	1436.25	1428.38	1425.00	1442.15
2018	Q1	3	15	1447.50	1434.85	1427.80	1451.28
2018	Q1	3	13	1462.45	1443.40	1436.00	1469.85
Total				3282408.75	3280687.32	3246703.48	3315146.94

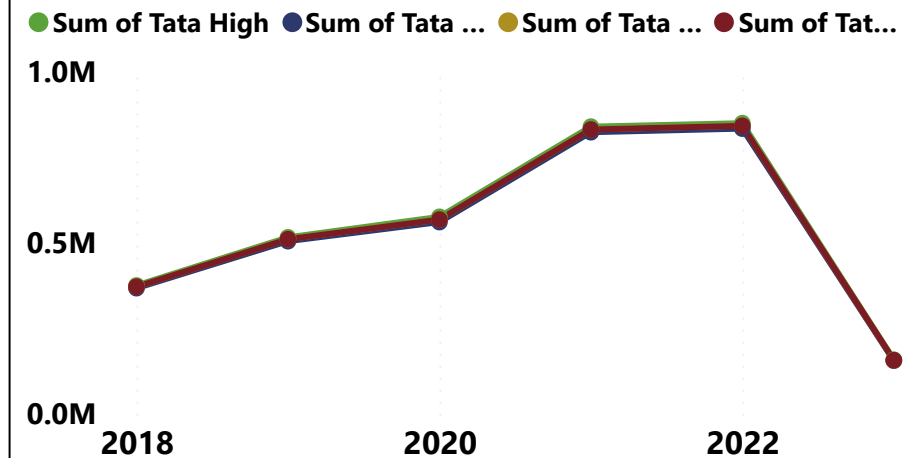
TCS Stock Month



Tata Consultancy Market Summary



TCS Stock Year



Quarter

Q1

Q2

Q3

Q4