



1869

Customers at Risk

2173

Tech Tickets

885

Admin Tickets

\$2.86M

Yearly Charges

\$139.13K

Monthly Charges

91%  
Phone Service in %

43.77%  
Streaming Movies i...

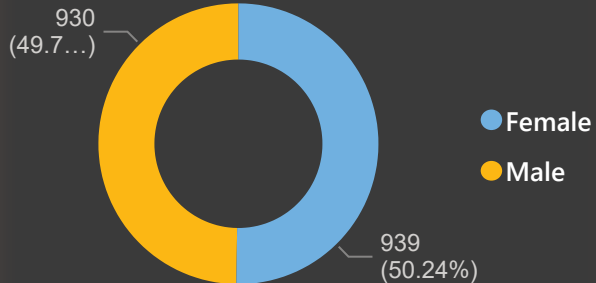
44%  
Streaming TV in %

29%  
Device protection i...

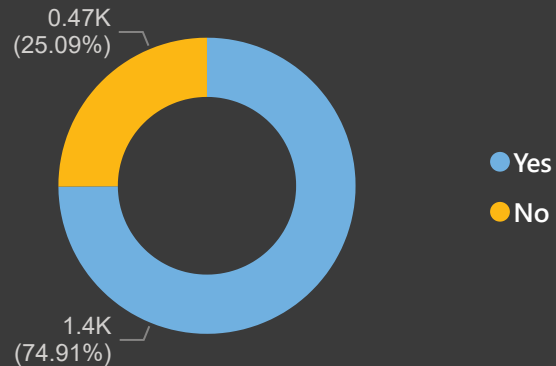
0.17  
Tech Support in %



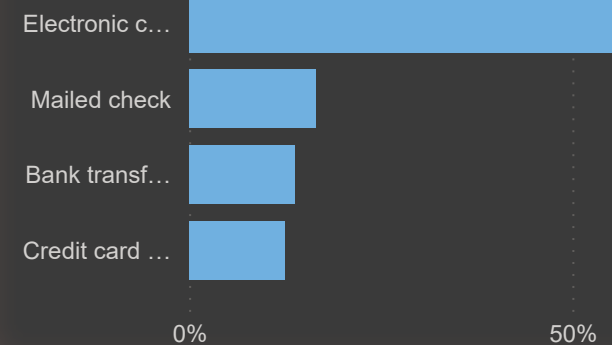
## Gender



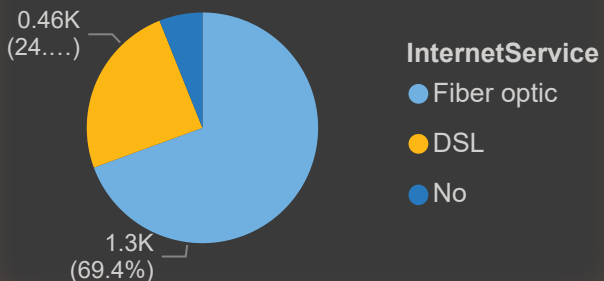
## Paperless Billing



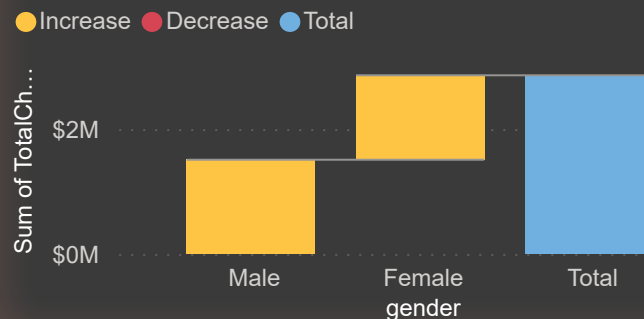
## Payment Method



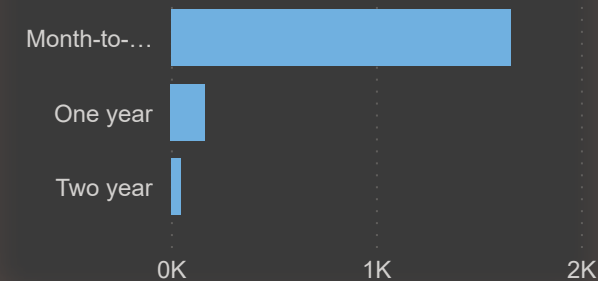
## Internet Service



## Total Charges by Gender



## Contract



## Partner

☐ No

☐ Yes

## Gender

☐ Female

☐ Male

## Dependents

☐ No

☐ Yes