

Order Date 

▼

All 

▼

Country 

▼

All 

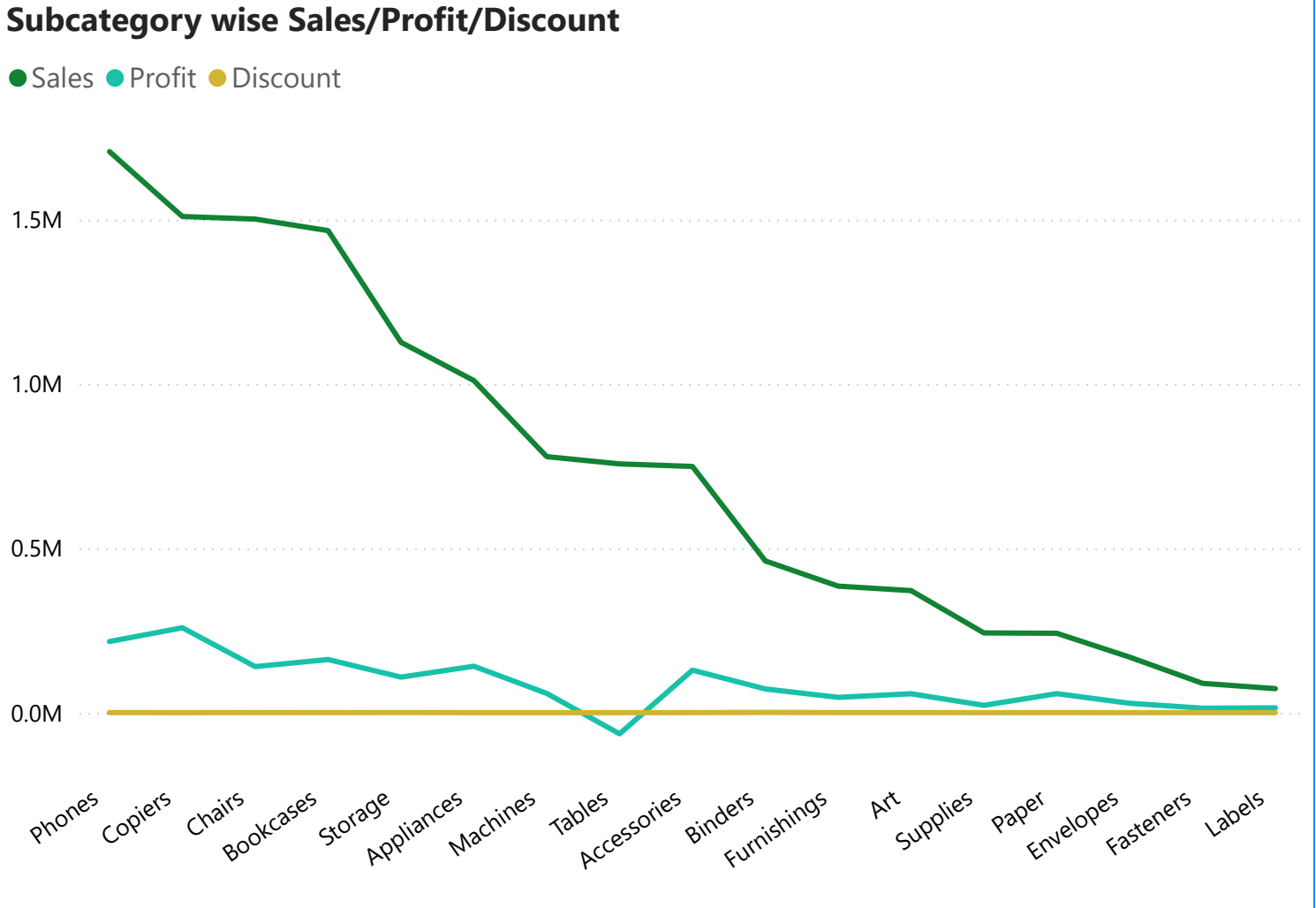
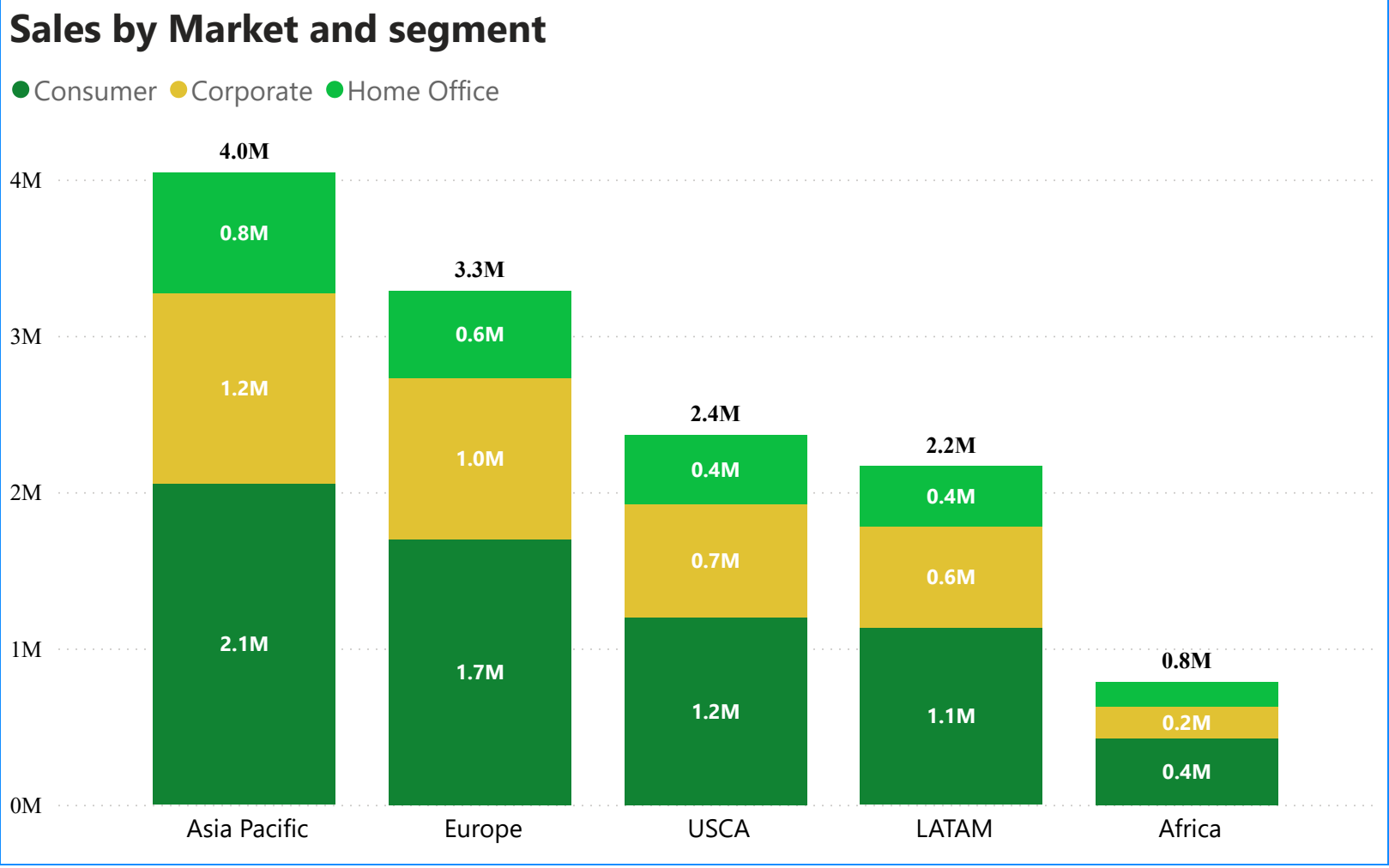
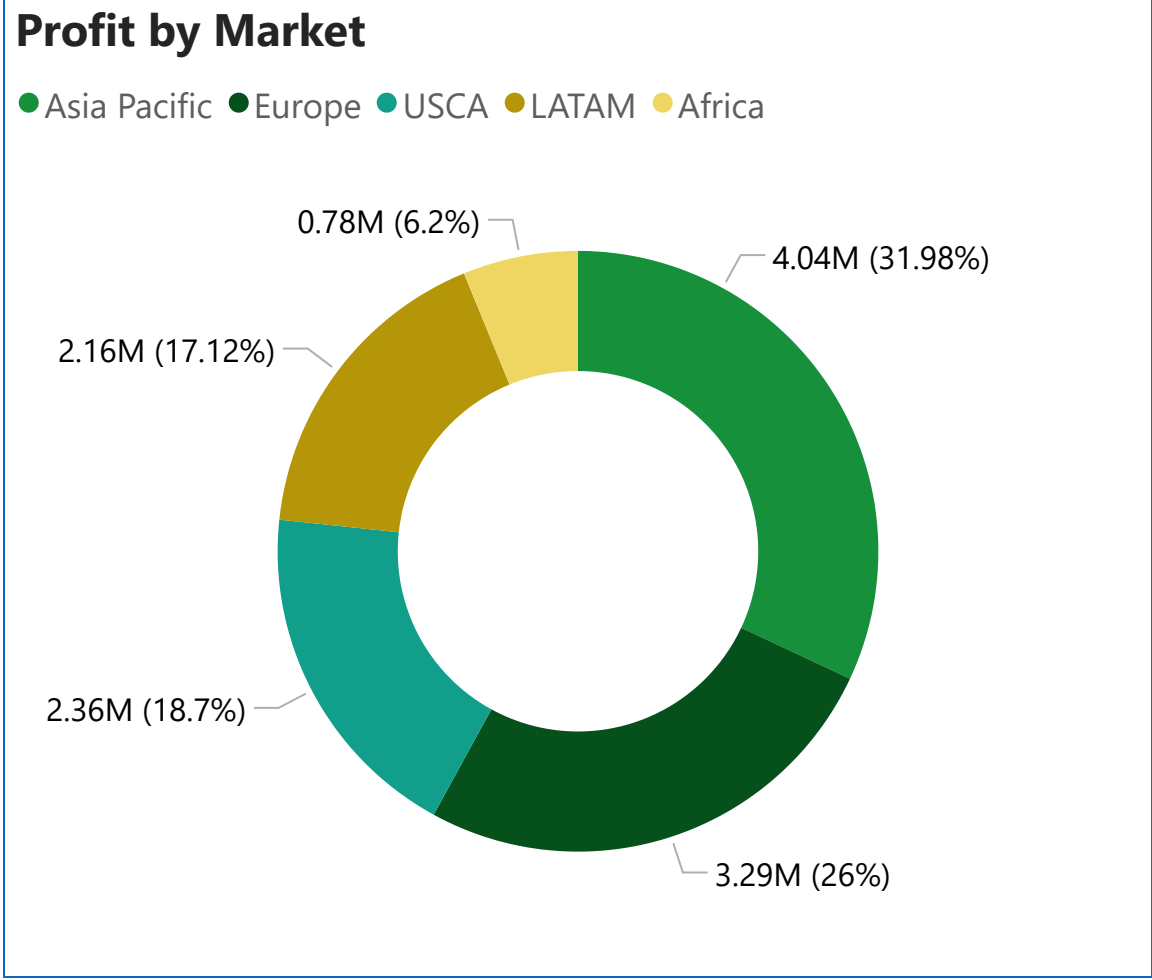
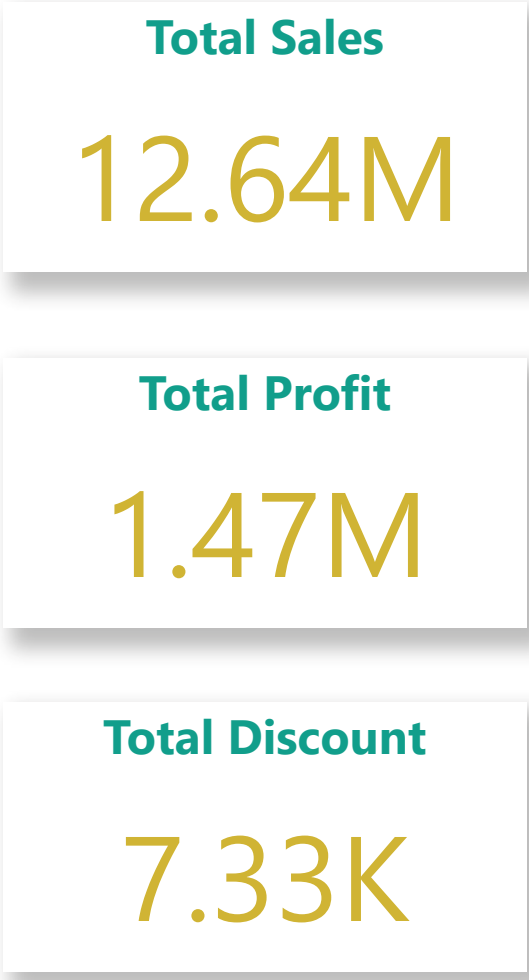
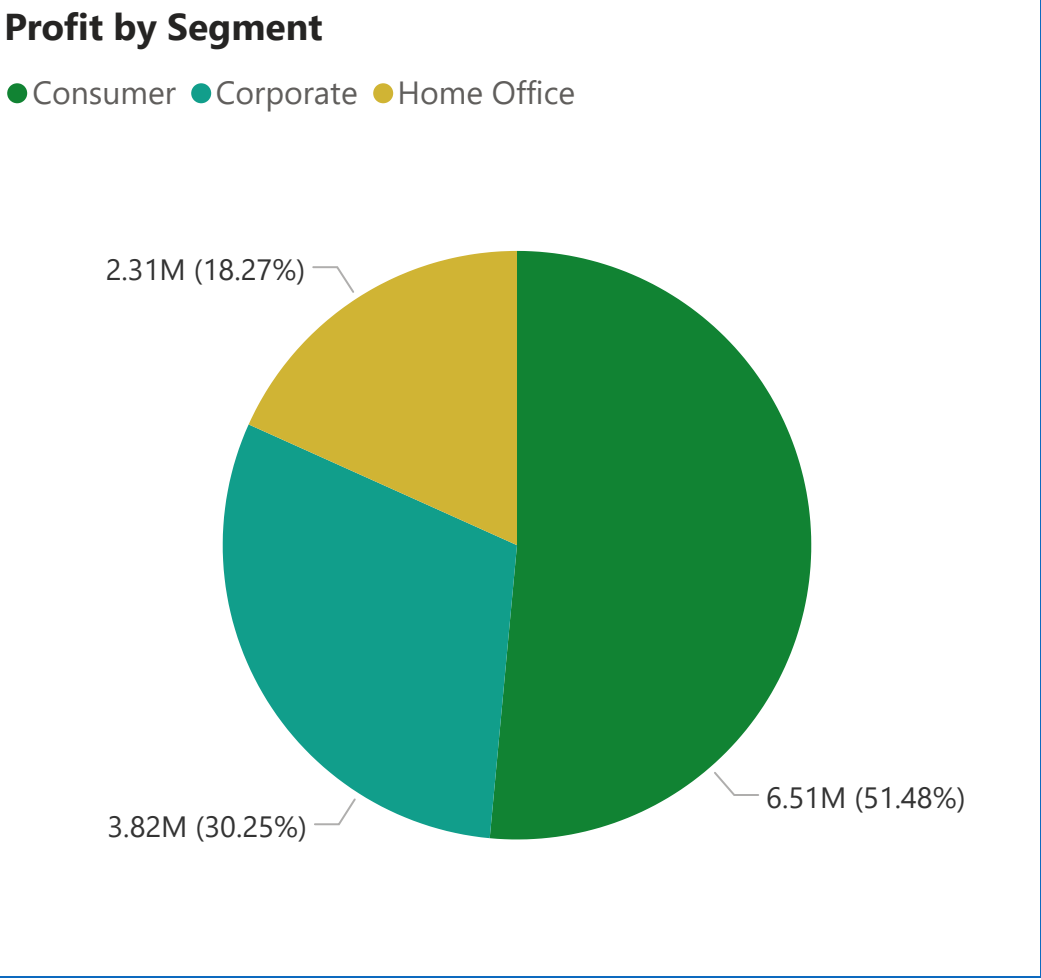
▼

City 

▼

All 

▼



Country	Quantity	Sales	Profit	Discount
United States	37873	22,97,200.86	2,86,397.02	1,561.09
France	10804	8,58,931.08	1,09,029.00	204.35
Australia	10673	9,25,235.85	1,03,907.43	407.20
Mexico	9972	6,21,552.65	1,02,453.59	162.73
Germany	7739	6,28,136.19	1,07,190.33	117.70
China	7081	7,00,562.03	1,50,683.09	26.90
United Kingdom	6161	5,28,576.30	1,11,900.15	107.30
Brazil	6123	3,59,924.86	29,686.90	232.82
India	5755	5,89,486.04	1,29,050.59	27.50
Indonesia	5237	4,04,887.50	15,608.68	413.26
Italy	4091	2,86,142.77	19,985.68	136.40
Spain	3240	2,87,146.68	54,390.12	29.90
Turkey	3024	1,08,507.95	-98,447.23	826.80
Dominican Republic	2736	1,26,140.58	-7,613.50	179.98
El Salvador	2734	1,77,554.90	42,023.24	2.87
Cuba	2717	1,58,854.94	38,889.22	0.11
Philippines	2606	1,83,420.17	-16,128.23	235.55
Honduras	2556	90,125.65	-29,482.37	290.07
Nicaragua	2235	1,49,687.06	33,401.44	1.27
New Zealand	2089	1,72,020.62	16,600.28	117.40
Nigeria	2056	54,350.35	-80,750.72	633.50
Guatemala	1920	1,31,602.47	27,944.69	1.67
Netherlands	1682	77,514.95	-41,070.08	209.60
Argentina	1504	57,511.78	-18,693.80	168.95
Panama	1426	51,539.93	-17,723.45	157.64
Iran	1394	1,13,746.11	26,856.24	0.00
Colombia	1277	81,502.53	18,798.05	0.86
Austria	1148	92,539.05	24,341.70	0.00
Egypt	1123	84,139.32	19,702.23	0.00
Thailand	1110	77,051.96	-7,308.19	106.95
Total	178312	1,26,42,501.91	14,67,457.29	7,329.7

