

HR ANALYTICS DASHBOARD

Associates Deg...

Bachelor's Deg...

Doctoral Degree

High School

Master's Degree

Total Employees

1470

Attrition

237

Attrition Rate

16.12%

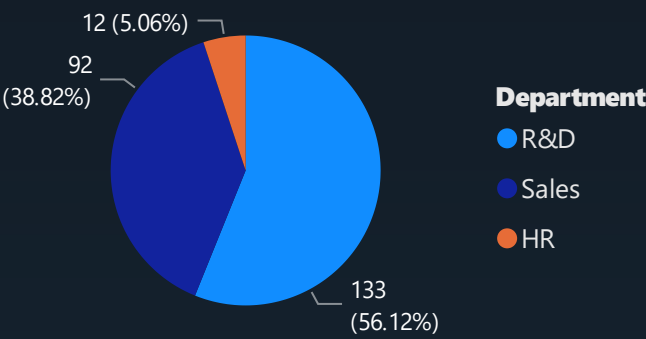
Active Employees

1233

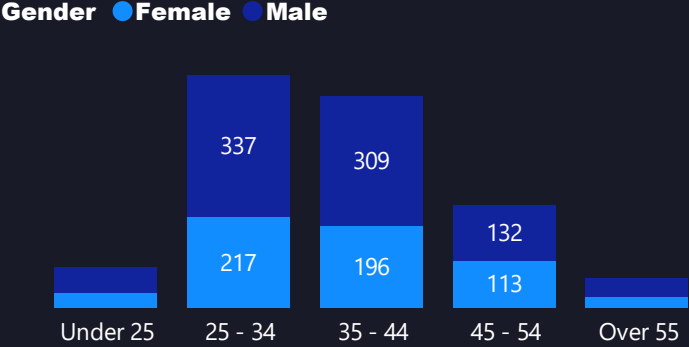
Average_age

37

Departementwise_attrition



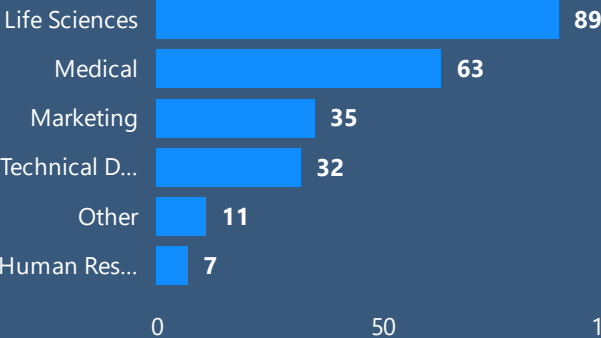
Employee_by_age_group



Job_Satisfaction_rating

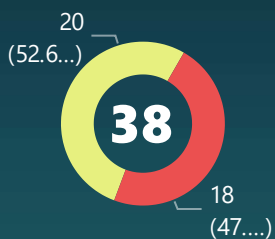
Job Role	1	2	3	4	Total
Healthcare Representative	26	19	43	43	131
Human Resources	10	16	13	13	52
Laboratory Technician	56	48	75	80	259
Manager	21	21	27	33	102
Manufacturing Director	26	32	49	38	145
Total	289	280	442	459	1470

EducationFied_with_attrition_c
ount

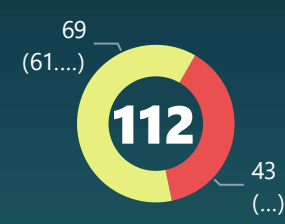


Attrition rate by gender

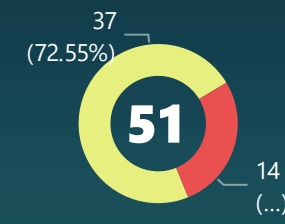
Under25



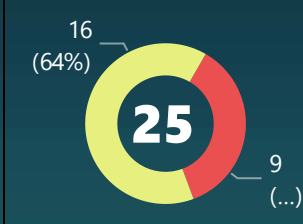
25-34



35-44



45-54



Above 55

