



Overall

Vehicle Type

Revenue

Cancellation

Ratings

Date

01-07-202430-07-2024

Total Booking Revenue

11M

Total Bookings

20407

Average Driver Rating

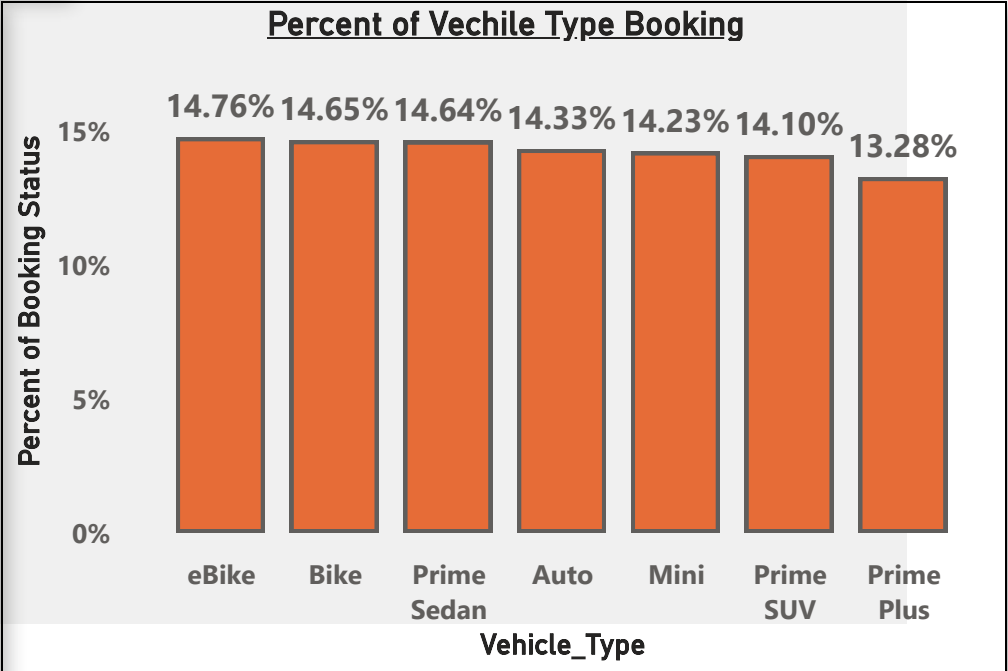
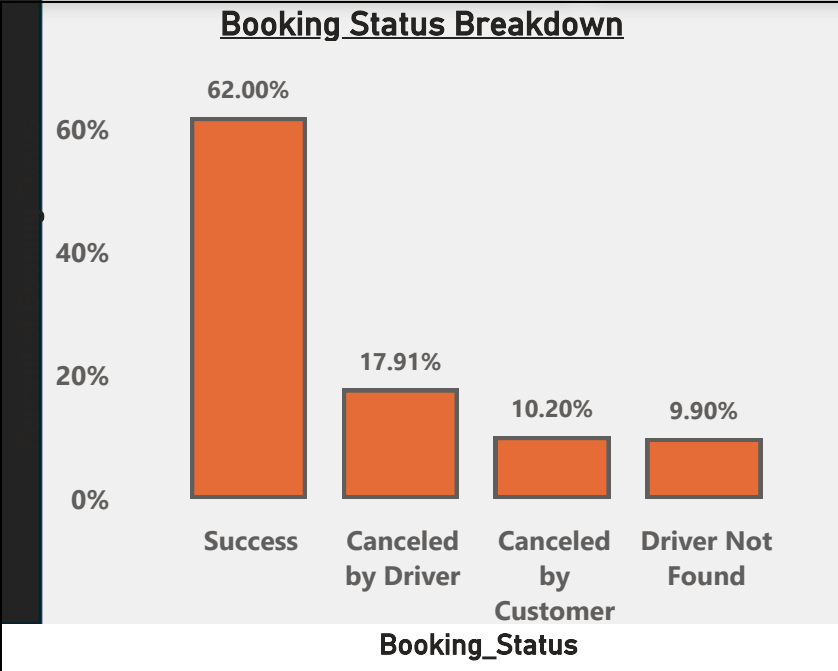
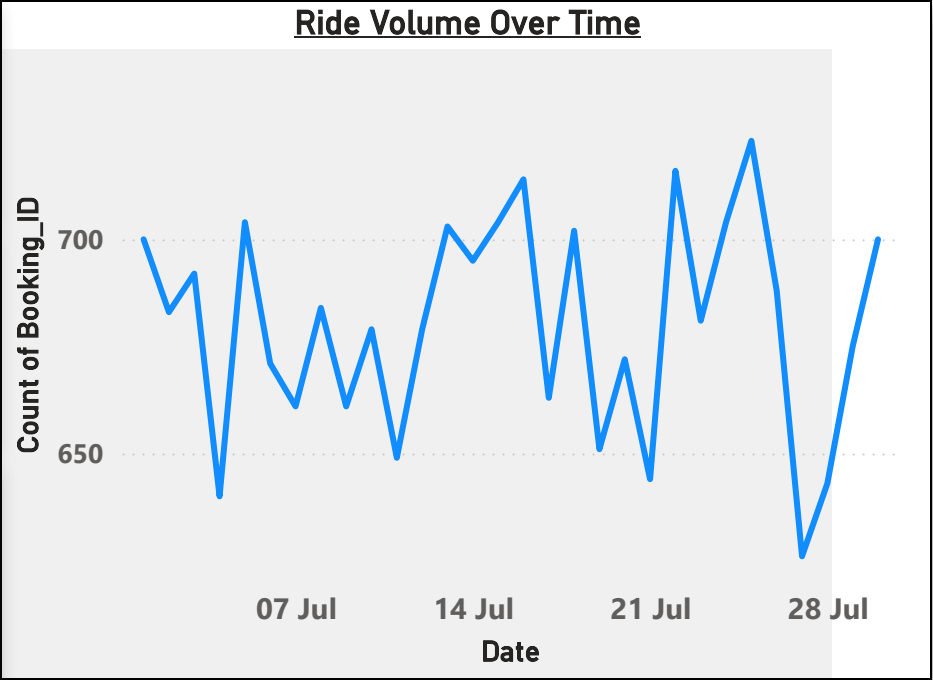
4

Total Distance Travel (KM)

288971

Average Customer Rating

3.99





Overall



Vehicle Type



Revenue



Cancellation



Ratings

Date

01-07-2024



30-07-2024



Vehicle Type	Total Booking Value	Success Booking Value	Avg. Distance Travelled	Total Distance Travelled
 Prime Sedan	1.665M	1.057M	24.28	44.97K
 Prime SUV	1.577M	0.962M	25.07	44.73K
 Prime Plus	1.544M	0.935M	24.68	41.46K
 Mini	1.574M	0.974M	25.02	45.06K
 Auto	1.586M	0.993M	10.00	18.12K
 Bike	1.584M	0.985M	25.70	47.64K
 E-Bike	1.618M	0.995M	25.16	46.99K



Overall



Vehicle Type



Revenue

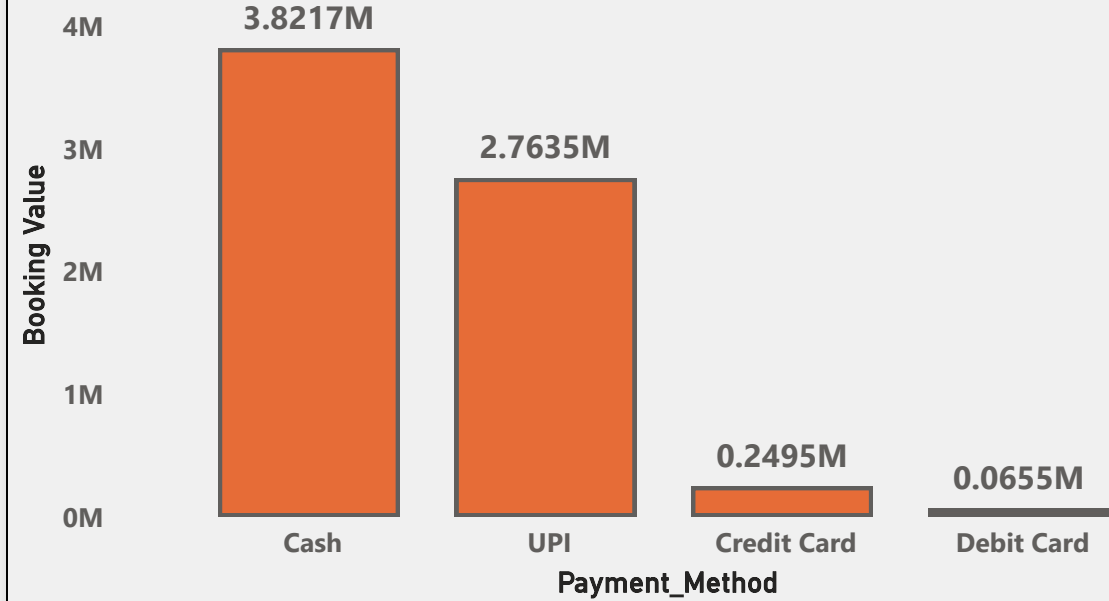


Cancellation



Ratings

Revenue by Payment Method



Date

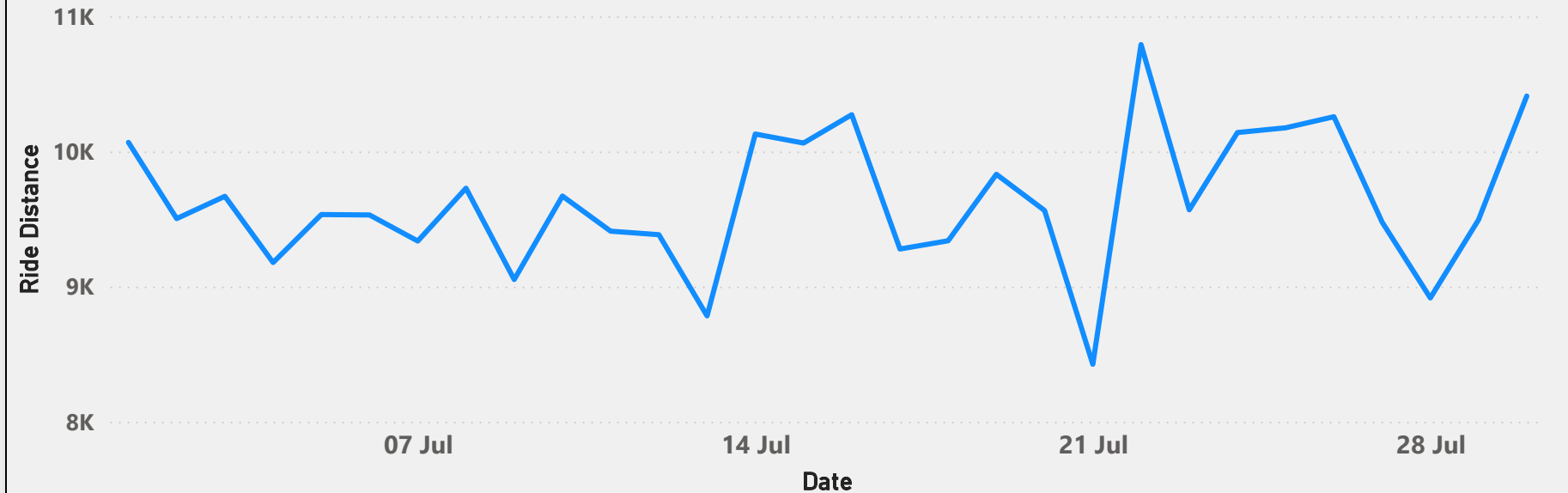
01-07-2024

30-07-2024

Top 5 Customer

Customer_ID	Sum of Booking_Value
CID836942	3757
CID749265	3429
CID185837	3313
CID353074	3269
CID307511	3242

Ride Distance by Date





Overall



Vehicle Type



Revenue



Cancellation



Ratings

Date

01-07-2024

30-07-2024

Total Bookings

20407

Total Success Bookings

12652

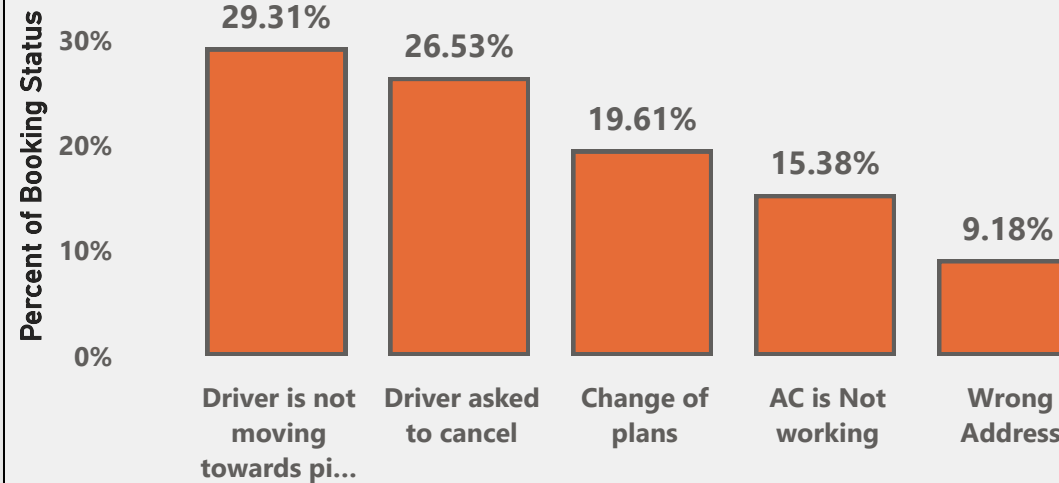
Total Cancelled Bookings

5735

Cancellation Rate

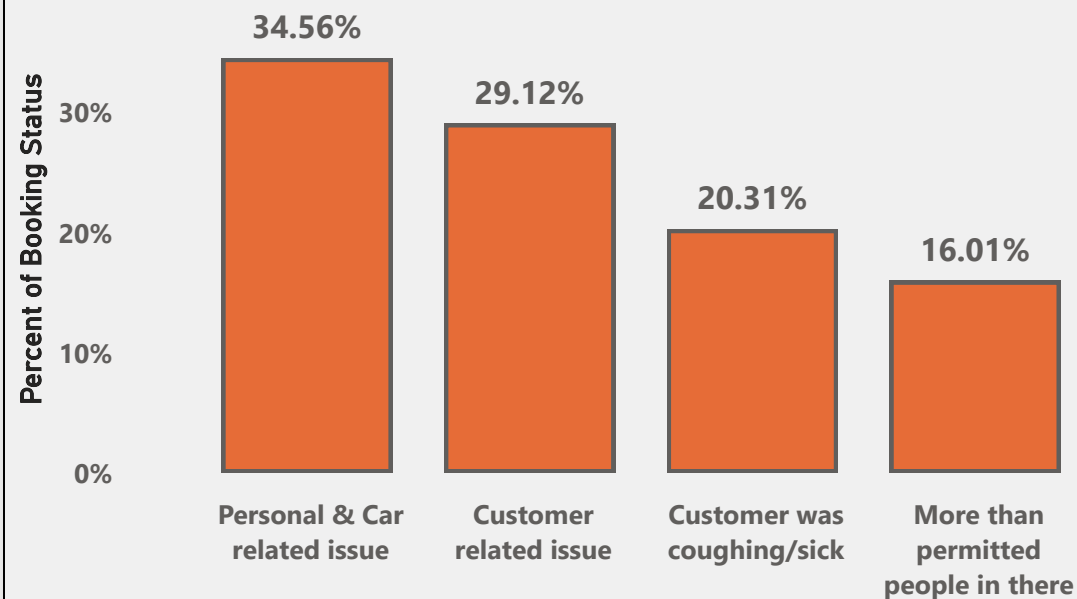
28.10

Canceled Rides by Customer



Canceled_Rides_by_Customer

Canceled Rides by Driver



Canceled_Rides_by_Driver



OLA



Overall



Vehicle Type



Revenue



Cancellation



Ratings

Date

01-07-2024

30-07-2024



Customer Rating

Prime Sedan	Prime SUV	Prime Plus	Mini	Auto	Bike	E-Bike
3.99	3.98	4.00	4.02	4.00	3.98	3.98

Driver Rating

Prime Sedan	Prime SUV	Prime Plus	Mini	Auto	Bike	E-Bike
4.00	4.00	4.01	3.99	3.99	3.99	4.00