

Dynamic Financial Risk Dashboard

Years

2019

2020

Quarter

QTR 1

QTR 2

QTR 3

QTR 4

Years

2019

2020

47.83M

Total Revenue

58.69K

Average Revenue

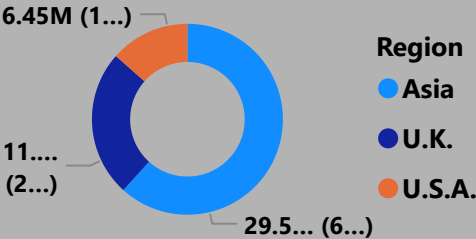
815

Total Country

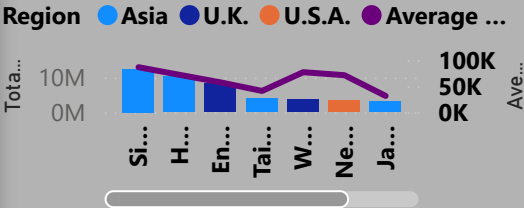
815

Total Transcation

Total Revenue by Region



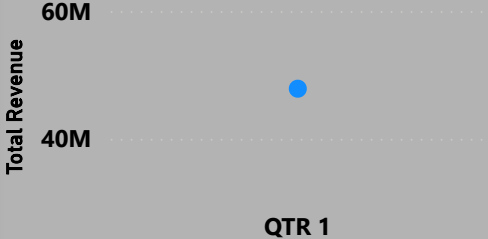
Total Revenue and Average Revenue by Country and Region



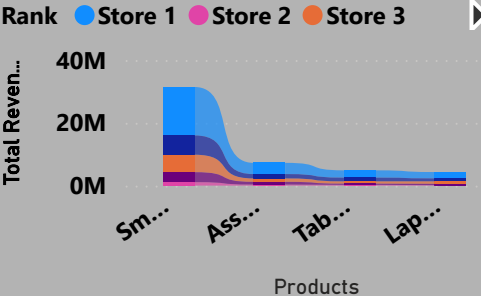
Total Revenue by Rank



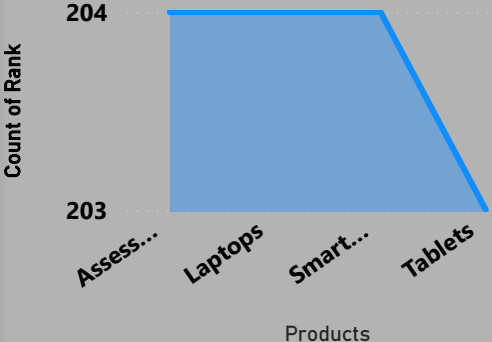
Total Revenue by Quarter



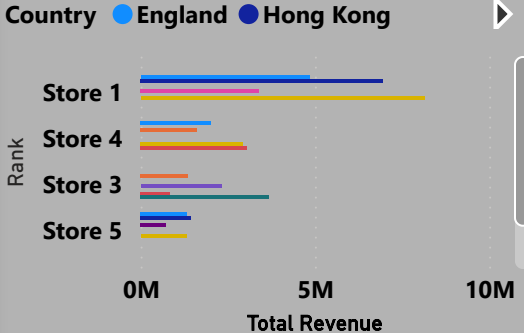
Total Revenue by Products and Rank



Count of Rank by Products



Total Revenue by Rank and Country



Total Country by Products and Rank

