

HR Analytics Dashboard

Attrition by Department

H R

R & D

Sales

Attrition by Gender

Male

Female

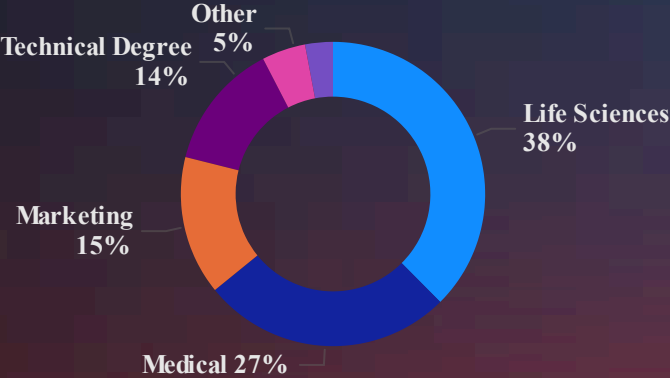
150

87

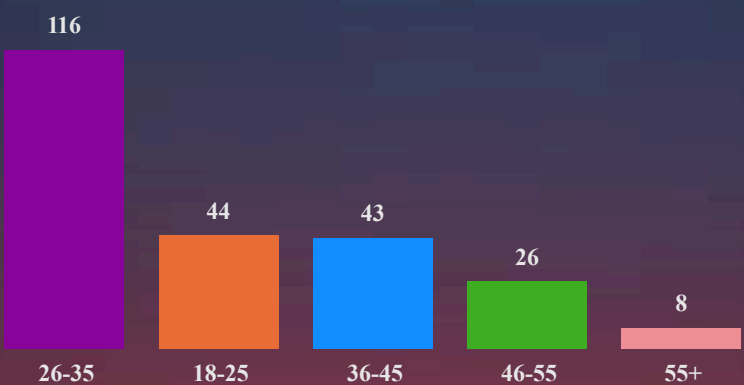
Count Of Employee Attrition Count Attrition Rate Average Age Average Income Years at Company

1473 237 16.1% 37 6.5K 7.0

Attrition by Education



Attrition by Age

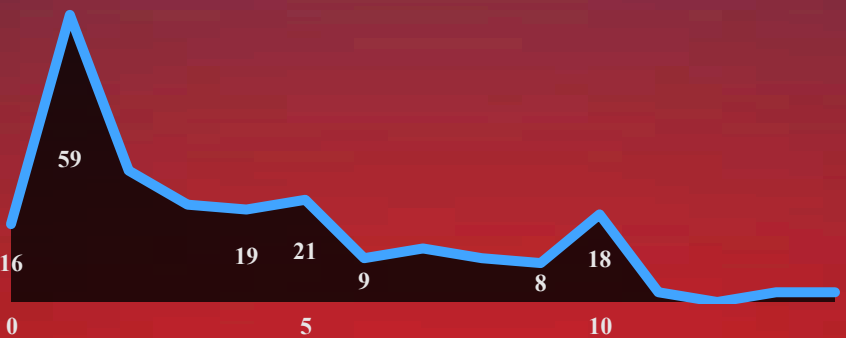


JobRole	1	2	3	4	Total
Healthcare	2	2	1	4	9
Human Resources	5	2	3	2	12
Laboratory Technician	20	8	21	13	62
Manager	1	2	1	1	5
Manufacturing Director	2	2	4	2	10
Research Director	0	1	1	0	2
Research Scientist	13	10	15	9	47
Sales Executive	16	9	18	14	57
Sales Representative	7	10	9	7	33
Total	66	46	73	52	237

Attrition by Salary



Attrition by Years at Company



Attrition by Job Role

