


Credit Card Transaction Report



Week_Start_Date

All

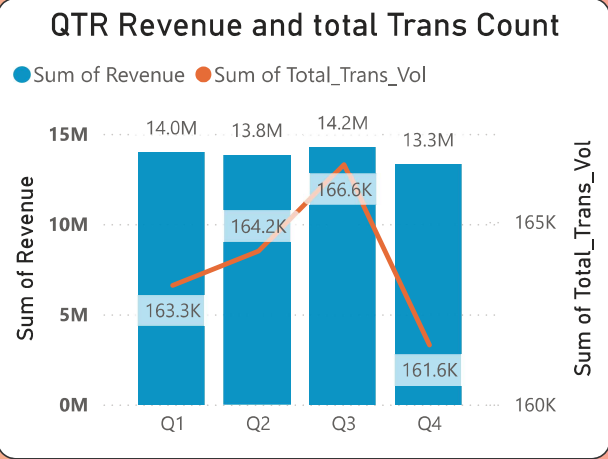
Revenue
55M

Amount
45M

Total Interest
8M

Trxn Count
656K

Card_Category	Sum of Revenue	Sum of Total_Trans_Amt	Sum of Interest_Earned
Blue	46139398	36957875	6495888
Silver	5586332	4586746	812081
Gold	2454072	2024078	373784
Platinum	1135608	953314	161629
Total	55315410	44522013	7843382

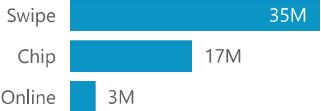


F M

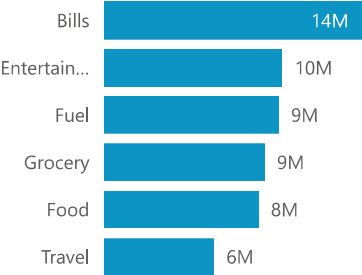
Blue

Low Income Medium In... High Inco...

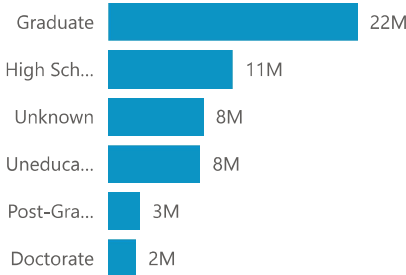
Revenue By Expenditure Type



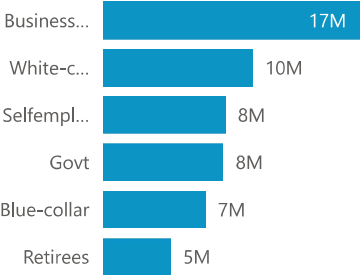
Revenue By Expenditure Type



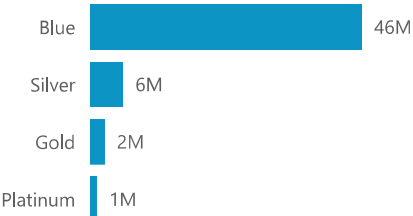
Revenue By Education Type



Revenue By Job Type



Revenue By Card Category



Credit Card Customer Report

Revenue
55M

Income
576M

Total Interest
8M

CSS
3.2

Q2

Q3

Q1

Q4

Week_Start_Date

All

Blue

Gold

Platinum

Silver

Chip

Online

Swipe

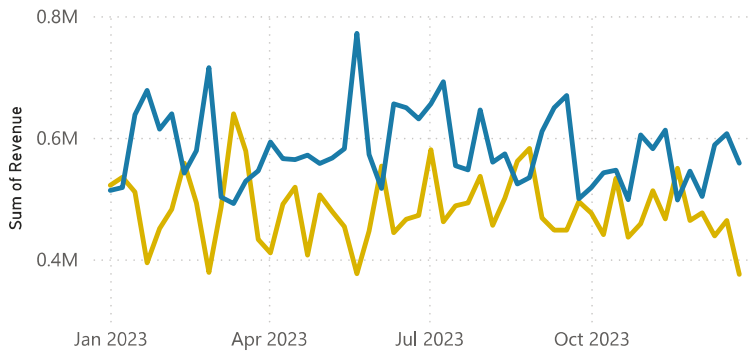
M

30M

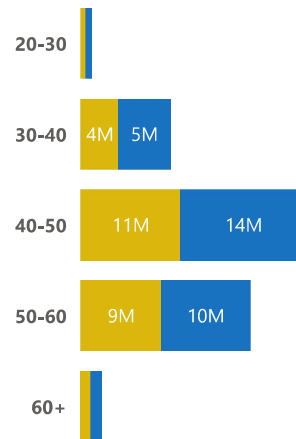
F

25M

Revenue by Week

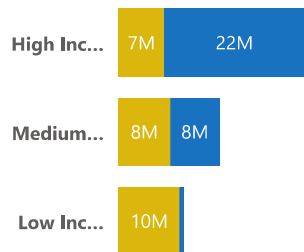


Revenue By Age Group

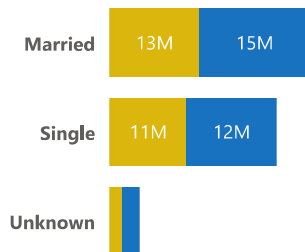


Customer_Job	Sum of Revenue	Sum of Interest_Earned	Sum of Income
Businessman	17387832	2539390	186959919
White-collar	10114656	1441074	103930055
Govt	8111701	1160016	88773989
Selfemployed	8261758	1119742	75313288
Blue-collar	6904279	952801	72262158
Retirees	4535184	630359	48675030
Total	55315410	7843382	575914439

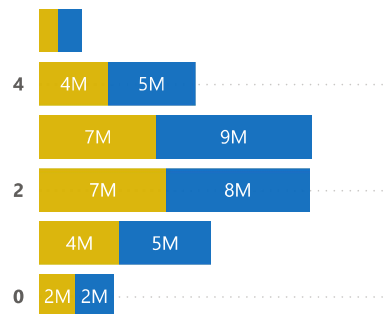
Revenue By Income Status



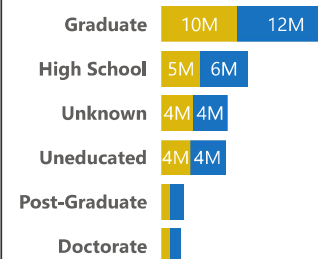
Revenue By Marital Status



Revenue By Dependent Count



Revenue By Customer Education Level



Top 5 States

